

Forging Ahead with Resilience, Hope and Ambition
Annual Report 2023

# **Table of Contents**

03

#### Overview

- 3. Bank of Palestine Group at a Glance
- 9. Key Financial Highlights
- 10. Chairman's Statement
- 12. CEO's Statement
- 16. Highlights of 2023
- 18. Awards & Memberships
- 19. Branches and Network Footprint
- 20. Banking Sector Overview

### **Corporate Governance**

- 26. Board of Directors and Board Committees
- 42. Executive Management
- 44. Risk Management
- 54. Anti-Money Laundering and Compliance
- 58. Disclosures
- 60. Investor Relations and Shareholders' Information

### **Operational Review**

- 90. Business Banking
- 95. Retail Banking
- 111. Our Employees

116

### Bank of Palestine Group

- 116. The Arab Islamic Bank
- 119. Al Wasata Securities Company
- 121. PalPay Company
- 123. Qudra Renewable Energy Solutions Company
- 125. Ibtikar Youth and Startups
- 126. Intersect Innovation Hub

**Financial Statements** 

#### Strategic Review

- 70. The Bank's Five-Year Strategic Plan
- 72. Customer Service
- 74. Our Approach to Sustainability
- 82. Our Digital Strategy
- 84. Our Investors & Partners
- 86. Strategic Relations & Engagements



**About Bank of Palestine Group** 

Bank of Palestine was established in Gaza City in 1960 as a leading financial institution that seeks to upgrade banking services in Palestine, while focusing on financing small and medium-sized enterprise. The Bank developed its operations and expanded its services to respond to the financial needs of various Palestinian sectors and segments.

Today, Bank of Palestine is considered the largest national banking institution in terms of assets, credit facilities, profits, number of employees, market value in addition to it's widespread presence across the Palestinian governorates, and international presence in the United Arab Emirates, with plans to implement it's regional expansion strategy.

· Listing Bank of Palestine shares

2006

Securities Company, the investment

· The establishment of Al Wasata

arm of Bank of Palestine Group

on the Palestine Exchange

2002

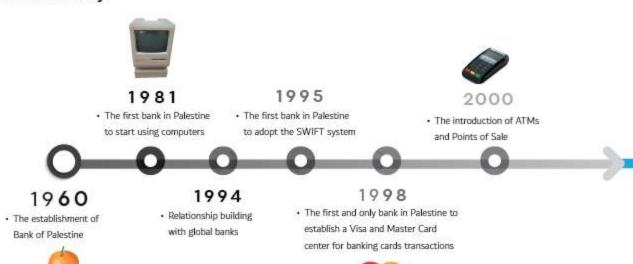
International Trade Department

dealing with the Global Banking

· The establishment of an

Network

#### A alimpse of our Journey





- · Launching the automated banking service
- · Launching the WhatsApp banking channel
- · Launching the PointCom campaign to promote electronic banking services
- · Launching the electronic wallet "Mahfazati" application through PalPay







# 2018

- · Participation in global initiatives on ESG projects with the International Finance Corporation (IFC) and the French Development Agency (AFD)
- · Launching the mobile branch Banke Rahhal



# 2017

· Launching the second Bank of Palestine Representative Office in Santiago, Chile

#### 2016

2009

· Launching the GPRS and

the first drive-thru ATM

- . The merger of the Palestine Commercial Bank with Bank of Palestine
- · Bank of Palestine joins the Global Alliance for Banking on Values (GABV)
- · Acquisition of majority shares in the Arab Islamic Bank



inclusion

**PALPAY** 

2011

· The establishment of PalPay

Company for electronic payment solutions





· Launching the first Bank of Palestine

Representative Office in Dubai, UAE.

· Launching the Felestineya program for

women empowerment and financial

## 2020

- · Upgrading corporate and retail banking services on internet banking and the Banke mobile application
- · Bank of Palestine Group and the National Aluminum and Profiles Company (NAPCO) establish the Qudra Renewable Energy Solutions Company
- · The establishment of Intersect Innovation Hub
- · Signing a \$50 million loan agreement with the European Investment Bank (EIB) to support small and medium-sized



### 2021

- · Completion of the Customer Segmentation Project
- · FISEA, the AFD Group Investment Vehicle advised by Proparco. becomes a strategic partner and investor in Bank of Palestine



#### 2022

- · Investing in Mada Al-Arab Company to promote digital transformation in Palestine
- · Launching the first Climate Risk Management Conference in the Financial Sector in partnership with the European Bank for Reconstruction and Development
- · Signing "Sunref II" the green financing agreement. between the bank and Proparco and the European Union to support energy efficiency and renewable energy
- · Issuing the first sustainability report based on the Global Reporting Initiative Standards

# 2023

- Japan International Cooperation Agency (JICA) invest \$30 million in BOP's Additional Tier 1 Capital, JICA's first of its kind investment in Palestine and the world
- · BoP becomes the first bank in the Middle East to join CitiGroup's Sustainable Deposits Solution
- · Completion of BoP's five-year strategic plan
- · Signing a \$30 million subordinated loan agreement with Arab Fund for Social and Economic Development in Kuwait to support of the Palestinian SMEs
- · Signing Ariz Portfolio Guarantee Agreement with Proparco and the support of the EU to support the Palestinian SMEs





قدرة

INTERSECT



























# A Tribute to Our Founders



# Mr. Hashim Atta Shawa Founder of Bank of Palestine

The late Hashim Atta Shawa managed to build a great economic edifice when he founded the Bank with an aim to support farmers and orchard owners in the Gaza Strip and encourage them to grow and expand their businesses. Shawa used the orange tree as a symbol to reflect the Bank's identity and that of Palestine. He devoted his life in service of his people and his homeland, and until his last days, worked persistently to develop and expand the Bank.



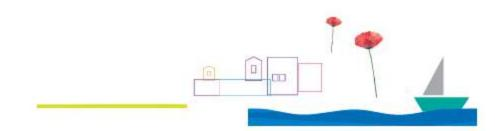
# Late Dr. Hani Hashim Shawa Former Chairman of Bank of Palestine

The late Hani Shawa continued along the path of building and developing Bank of Palestine by adopting an expansion strategy, staying abreast with technological advancements and elevating the level of business practices and professional performance. His footprints and legacy of wise and sound management live on until today, reflected in the Bank's will to best serve its customers, shareholders and stakeholders.

#### Key Financial Highlights

### Change in Key Performance Indicators (KPIs) during the last five years

USD	2019	2020	2021	2022	2023
Gross Income Before Provisions	229,892,683	222,247,443	262,534,310	299,176,819	327,803,812
Gross Income After Provisions	199,435,810	182,789,657	237,920,164	271,078,059	192,091,644
Profit Before Tax	51,795,049	40,160,368	84,604,853	107,337,833	17,936,254
Net Profit	38,936,722	22,412,148	56,254,327	66,646,637	16,490,514
Total Assets	5,264,944,640	5,809,809,988	6,508,221,806	6,487,960,857	7,126,060,748
Customer Deposits	4,115,584,018	4,834,024,254	5,305,139,602	5,266,723,842	5,807,727,294
Credit Facilities	2,983,385,227	3,266,748,588	3,453,207,160	3,572,054,865	3,839,008,227
Shareholders` Equity	430,664,193	433,520,671	496,099,429	545,922,621	560,360,382
Paid Up Capital	204,000,000	208,080,000	217,433,527	223,958,577	230,677,334
Net Interest and Commission Revenue	203,104,797	197,457,949	223,598,064	256,282,832	290,004,515
Number of Employees	1,731	1,749	1,745	1,799	1,790
Number of Customers (All customers)	617,966	670,956	732,462	843,657	913,307
Number of Branches (Operating in Palestine)	73	74	73	73	72
Market Share – Deposits	30.33 %	31.70 %	31.72 %	31.78 %	33.02%
Market Share – Credit Facilities	34.46 %	34.11 %	33.92 %	34.21 %	33.86%



# Our Vision

We aspire to be distinguished as the values-based, sustainable, modernized financial and banking institution on both the local and international levels.

# Our Mission

Bank of Palestine undertakes a mission rooted in a value system dating back to 1960, encompassing the best sustainable global practices and modern digital banking, to impact economic and social development in Palestine, through innovative banking while preserving shareholders' rights and providing value to all stakeholders in a national partnership, with connections extending to the region and the world within a shared responsibility approach.

# Our Values

Honor

Resilience

Leadership

Reliability

Sustainability

#### Chairman's Statements



"Despite our great pain, we have been managing this crisis with wisdom and flexibility. maintaining the Bank's potency and resilience to continue operating. We look ahead with optimism to grow regionally in the coming years."

# **Hashim Shawa**

Chairman, Bank of Palestine Group



### Forging Ahead with Resilience, Hope and Ambition

### Ladies and Gentlemen and esteemed Shareholders of Bank of Palestine.

I am honored to present to you the Group's annual report, detailing the achievements of 2023, a year marked by significant challenges due to the grave events in Palestine, particularly, the devastating war on our beloved Gaza, which erupted during the last quarter of 2023 and continues to this day.

Despite the immense pain inflicted upon us all, this Bank which was established in the Gaza Strip in 1960 and having grown and expanded across all Palestinian Territories—has faced this war and its devastating effects with resilience implementing flexible policy to ensure business continuity, utilizing crisis management tools, that meet our customers' needs under the harshest conditions, safeguarding the Bank's operations and enabling it to stand steadfast. We have continued to provide our services in the Gaza Strip while strengthening our operations in the West Bank.

Our employees and their families in the Gaza Strip have been our priority since the eruption of the war. We have focused on their safety and well-being by providing them with the financial resources necessary to face the repercussions of the war while ensuring access to shelters. We provided our staff with urgent humanitarian interventions, providing hot meals, food parcels, and other critical relief aid to help them survive this unprecedented calamity.

Employees who were able to relocate to Egypt were provided with laptops, a communication network, and access to the General Management Headquarters in Ramallah to enable them to work remotely and support the Bank's operations. Motivated by our values, ethical, humanitarian and professional obligations, we remain committed to fulfilling our responsibilities towards our employees in Gaza.

As far our commitment to our customers in Gaza; we have consistently replenished the ATMs in the Gaza Strip despite the risks imposed by the onslaught in the North and South. All branches were closed during the war and then reopened during the first truce. Banking services were provided as circumstances permitted in Deir Al Balah and Rafah, enabling citizens to complete their financial transactions and supporting international relief organizations in their efforts to provide cash and in-kind assistance programs despite the difficult conditions on the ground.

The Bank has navigated this painful crisis with prudence and flexibility, activating its crisis management plans and ensuring business continuity. This plan allowed the Bank to continue providing its services in the West Bank branches and maintain the uninterrupted provision of services efficiently and effectively to our people in the Gaza Strip.

We practiced vigilance in applying our risk mitigation plan by conducting regular stress tests to ensure our ability to withstand the risks resulting from the war's repercussions, whether in the Gaza Strip or the West Bank. By considering all scenarios, the Bank managed to take the necessary precautions to ensure financial resilience and maintain liquidity. The results of these tests were positive, confirming the Bank's capability to withstand the shocks from the war.

In our efforts to achieve sustainable development, Bank of Palestine intensified its relations with international financial development institutions and mobilized funding to continue supporting small and medium-sized enterprises in the West Bank and the Gaza Strip, provided necessary financing to ensure the sustainability of the small medium enterprises which represent a crucial lifeline for the Palestinian economy. As such, we signed several agreements to contribute to this goal, including a USD 30 million subordinated loan agreement at the end of 2023 with the Arab Fund for Economic and Social Development in Kuwait to support small and medium-sized enterprises.

At the beginning of 2023, the Bank signed an investment agreement with Japan International Cooperation Agency (JICA), an investment instrument which is the first of its kind in Palestine. The agreement signed between the two parties stipulates that JICA invested an amount of USD 30 million in BOP's Additional Tier 1 Capital, with the aim of enhancing the bank's ability to lending small and medium-sized enterprises (SMEs), and enabling it to confront risks, absorb shocks, and overcome future challenges. The investment also aimed to enhance the financial solvency of the Bank's capital. Furthermore, the bank renewed the ARIZ agreement with the French Development Agency, represented by Proparco, with the support of the European Union, with the aim of supporting small and medium-sized enterprises.

The year 2024 will see more such partnerships and investments, strengthening the Bank's capital adequacy and financial resilience, enabling us to contribute effectively to economic recovery and reconstruction efforts in the Gaza Strip, as well as the economy in the West Bank.

Within one week of the war's outbreak at the end of last year, we secured relief for our people in the Gaza Strip with full commitment and responsibility to meet their basic needs for clothing, food, shelter, and medicine. We also provided psychological and financial support for Gaza patients receiving treatment in Jerusalem, the West Bank, and Jordan. Considering the humanitarian catastrophe in the Gaza Strip, we will continue to offer relief and humanitarian assistance to the people even after the war, praying that this tragedy will come to an end sooner than later.

Our shareholders have shown high confidence in the Bank's management and the measures taken to confront the crisis. They have appreciated the Bank's relief efforts and supported the allocation of significant provisions to mitigate the risk of loan defaults due to the war.

#### Forging Ahead with Resilience, Hope and Ambition.

Emboldened by our Board of Directors reference the bank's future direction, the executive Management is proceeding with the implementation of the strategic plan for the coming years, particularly focusing on regional expansion. This strategy is crucial for business development and risk diversification.

Therefore, regional expansion efforts will be our main focus in the coming period, fulfilling our shareholders' aspirations to expand and grow regionally, in addition to implementing development plans within Palestine.

In conclusion, we believe that the war will come to an end. From the onset, we have forged ahead with resilience, hope and ambition, with full faith that we will rebuild Gaza to become a better place than it was before. Our financial Group is committed to contributing to the revitalization and rebuilding joining national efforts that will reclaim Gaza's splendor and restore its dignity.

May God safeguard Palestine and its people.

Hashim Shawa

Chairman, Bank of Palestine Group

#### **CEO's Statement**



"We will forge ahead with resilience, hope and ambition, and we will continue to strengthen our institution and assume our responsibilities to build a more stable and prosperous future"



CEO, Bank of Palestine

### Dear Ladies and Gentlemen,

On behalf of the Executive Management and all the employees at Bank of Palestine, I am proud to present to you the management discussion and performance report for the Bank and the Group's subsidiaries companies during 2023. This report comes despite the unprecedented circumstances facing Palestine, especially the ongoing brutal war in the Gaza Strip.

The last quarter of 2023 brought significant challenges due to the war, impacting all aspects of life in Gaza. This war also affected the Bank and the Group's operations in both the Gaza Strip and the West Bank. Many private sector companies in Gaza lost about 30% of their market share due to the massive destruction of infrastructure and the grave humanitarian crisis. Additionally, large economic sectors in the West Bank were affected by the war's repercussions.

In these difficult economic conditions, the Bank responded to the decisions and instructions of the Palestine Monetary Authority by deferring installments for borrowers in Gaza. For borrowers in the West Bank, we rescheduled loans and provided support and advice to help them confront economic challenges and ensure the continuation of their operations.

In response to the crisis in Gaza, the Bank's strategy included activating emergency and contingency plans to ensure business continuity. We provided support to employees who relocated to Cairo to work remotely as a support team. These measures strengthened the Bank's ability to plan for the crisis and maintain the financial and operational capacity of its diverse operations.

Despite the challenging circumstances in Palestine, particularly in Gaza, the Bank's performance in 2023 recorded several achievements, reflecting notable growth in financial indicators. Customer deposits grew by 10.3%, net direct credit facilities increased by 7.5%, and operating income reached USD 327.9 million, a growth rate of 10.6%. To protect against financial distress and the war's repercussions, the Bank allocated high credit impairment provisions amounting to USD 135 million, compared to USD 28.4 million in 2022. This resulted in a -75% drop in net profit from USD 66.6 million in 2022 to USD 16.5 million in 2023.

We adopted precautionary measures as a prudent approach to mitigate risks and enhance the Bank's ability to face potential shocks. Regarding solvency and capital adequacy, the Bank applied stress tests and maintained a liquidity coverage ratio exceeding 767%, strengthening its financial resilience. The Bank also attracted interest from international and regional financial development institutions to increase capital adequacy for SME lending programs.



At the Group level, the Arab Islamic Bank maintained its operations by adopting precautionary strategies, achieving a net profit of USD 5.5 million. PalPay's operations in Gaza grew, particularly its services to international relief organizations, facilitating transactions with merchants and transferring financial and in-kind aid. The company's high-quality e-payment solutions contributed to transaction growth in 2023, reaching ILS 3 billion (USD 831 million). Additionally, Al Wasata Securities played a pivotal role in trading transactions during the war, despite the reduced trading volume in the local financial market.

It is important to note that prior to the current crisis, the Bank's financial indicators were solid. Before October, the Bank achieved its highest net profit since its establishment, significantly strengthening its ability to deal with the war's repercussions and maintain strong capital and liquidity ratios.

During the war in the last months of 2023, we have overcome the most difficult challenges thanks to the concerted efforts of the Board of Directors, Executive Management, and employees, as well as the prudent policies deeply rooted in the Bank and the high values of our staff, especially their dedication and loyalty to our institution and our people.

In the coming period, we intend to maintain high efficiency and readiness to handle emergencies. Our work on the five-year plan which started in 2023, is complete, and we will focus on implementing digitization and operational enhancement plans to attract both Palestinian residents and diaspora. We are also concluding our research on regional expansion in preparation for the recovery and reconstruction phase.

Given these plans, we look forward to the future with a cautious and realistic outlook. We pledge our continued responsibilities and duties to our shareholders, investors, customers, employees, and citizens. We are committed to harnessing our energies and capabilities for the benefit of all our customers and partners. We will continue to implement a strategy of growth, prudence, and repositioning to adapt to new developments or risks while maintaining flexibility to seize opportunities for growth and prosperity.

We are confident that we will overcome the challenges, despite the war's impact, relying on our dedicated staff who exemplify giving and dedication in difficult circumstances. With them, we will forge ahead with resilience, hope and ambition, continuing to assume our responsibilities and enhance our institution until we build a more stable and prosperous future, one worthy of Palestine, rekindling hope in the hearts of the Children of Gaza.

Net Profits \$16.5 million

Operating Cost to Income 53.13% Capital Adequacy Ratio 15.38%

Liquidity Coverage Ratio 767% Net Loans to Deposits Ratio 66.10%

Non-performing Loans Ratio 5.21%

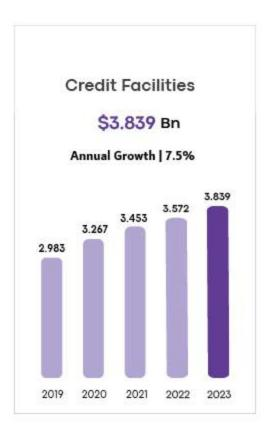
Mahmoud Shawa

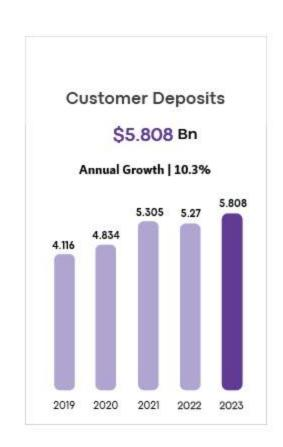
Chief Executive Officer

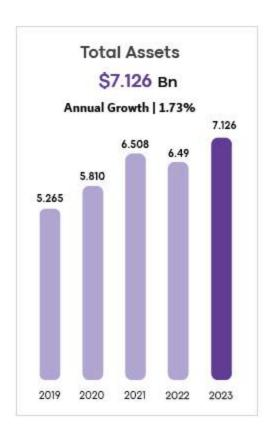
M EL-Shown

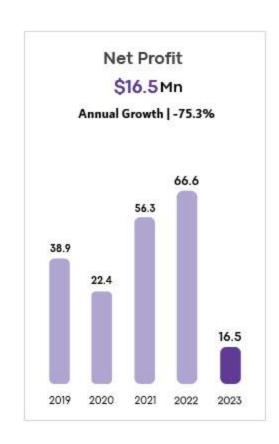
12 Bank of Palestine Annual Report 2003

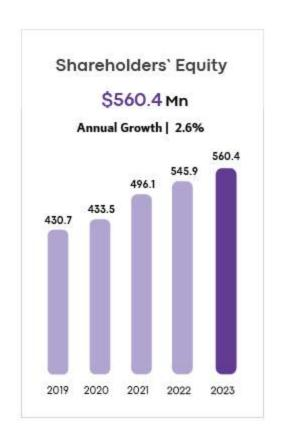
#### Financial Performance Analysis 2023











33% Market Share – Deposits

34%
Market Share- Credit Facilities

9% Market Capitalization





# Highlights of 2023



 Signing an agreement with the Japan International Cooperation Agency (JICA) to invest \$30 million in BOP's Additional Tier 1 Capital, JICA's first of its kind investment in Palestine and the



 Bank of Palestine believes investment education is the first step for building a sustainable economy in Palestine. Accordingly, the Bank contributed to establishing the Center for Higher Education and Scientific Research at Palestine Ahliya University in Bethlehem



- BoP is the first bank in the Middle East to join CitiGroup's Sustainable Deposits Solution.
- Launching the SoftPOS service. making it easy for merchants to complete their sales using their mobiles.
- In line with the Bank's environmentally friendly practices, "Bank of Palestine Forest" was inaugurated in cooperation with the Ministry of Agriculture in Nablus Governorate.



- The Bank launched the Bank-e Pay wireless service for making payments via Android-operated mobile phones.
- The Bank renewed its commitment to the UN Global Compact.

August



- The Bank provided support for the equipment of a skating rink in Inash Al Usra Association in Al Bireh.
- The Bank participated in the "Women of the Future" summit, stemming from its strong belief in the importance of women's effective role in society.
- With the outbreak of the war in Gaza, the Bank provided a donation of \$500,000 to supply food commodities for displaced persons at UNRWA schools in Gaza, in cooperation with the WFP.

October



- Since the outbreak of the war, the Bank focused on providing urgent assistance to the residents of the Gaza Strip through the relief bridge, including hot meals to the displaced people in shelters. The value of assistance was estimated at \$1 million by the end of 2023.
- The Bank continued to practice its banking operations under the difficult circumstances by providing digital financial services. as part of its responsibility to fully maintain the lifeline in the Gaza Strip and preserve the Palestinian economy for the benefit of its customers wherever they are.

December



- Renewing the Ariz MENA agreement with PROPARCO and the European Union to support small and medium-sized enterprise in Palestine.
- Bank of Palestine received the Global Finance award for best bank in Palestine in the field of international trade.



 Stemming from its social responsibility efforts, Bank of Palestine provided funding for Birzeit University to develop projects for persons with disabilities.



Opening the largest solar energy power plant in Deir Abu Mashal village at a capacity of 8.25 megawatts with Oudra Renewable Energy Solutions Company.



 Launching the Apple Pay service, allowing customers to add their cards to the Wallet and make payments without the need to carry the cards.

July

 Through Intersect Innovation Hub, the Bank was able to join forces and harness resources with Technopark to support Palestine's innovation ecosystem.



 Graduation of the fifth and sixth cohorts and launch of the seventh edition of the Felestineya Mini-MBA Program.

September

- The Bank launched a campaign to enhance energy efficiency in partnership with the Energy Ministry and PROPARCO.
- Bank of Palestine Group officially ioined the United Nations Environment Programme Finance Initiative (UNEP-FI) and the UN Principles for Responsible Banking.
- The Bank participated in Sibos 2023 in Toronto, Canada.



In cooperation with international organizations, the Bank established a relief bridge to support the Gaza Strip by providing relief aid to displaced persons in shelters and Gaza patients in hospitals in the West Bank and Jerusalem.

November

. The Bank implemented several credit and liquidity stress test scenarios which it successfully passed, reinforcing its robustness and resilience in the face of the challenges and difficult circumstances witnessed in Palestine.



16 | Bank of Palestine

Together We Impact 17

#### Awards and Memberships

# 2023 Awards



The EBRD Award for the Trade Facilitation Programme.



The Global Finance Award for Best Bank in Palestine during 2023.



The EMEA Finance Award for Best Bank in Palestine.



The Global Finance Award for Best Bank in Palestine in the field of International Trade.



The Banker Award for Bank of the Year.

# **Memberships**

- Member in the Global Alliance for Banking on Values GABV First bank in the Arab World and the Middle East to obtain such membership
- Member in the Middle East Investor Relations Association MEIRA
- Member in the World Economic Forum WEF
- Member in the Global Banking Alliance for Women
- Member in the United National Global Compact
- Member in the Palestinian Council for Green Buildings
- Member in the Global Impact Investing Network
- ★ Member in the United Nations Environment Programme Finance Initiative (UNEP-FI)

















#### Our Branches and Offices

# 72 Branches

# & Offices



General Management



834 Employees

# 956 Employees

#### Southern West Bank

#### **Hebron Governorate**

Hebron Branch

Hebron University Office

Saeer Office

Bab Al Zawiya Office

Al Salam Office

Targumia Branch

Dura Office Yatta Office

Al Thahiriya Office

#### **Bethlehem Governorate**

Bethlehem Branch Beit Jala Office

Beit Sahour Office Gaza Strip

# Northern Gaza Governorate

Jabalia Branch Beit Lahia Office Beit Hanun Office

#### Gaza Governorate

Al Rimal Branch Al Sarayah Office Tal Al Hawa Office

Main Branch

Omar Al Mukhtar Office

Al Nasr Branch

#### **Central Governorates**

Deir Al Balah Branch Al Nusseirat Branch Al Zahra City Office

#### **Northern Governorates**

Khan Yunis Branch Bani Suhaila Office Rafah Branch

Western Rafah Office

### Central West Bank

#### Ramallah and Al Bireh Governorate

Ramallah Branch Tormosaya Office Nalin Office Deir Dibwan Office Al Manara Office

Al Irsal Branch Birzeit Office Silwad Office

Al Masyun Branch

Bedo Office Beitunya Office Al Bireh Branch Al Tireh Office Lacasa Mall Office Al Qasaba Branch

## Jericho and the Valleys

### Governorate

Jericho Branch

Al Istiraha Office - Jericho

#### Salfit Governorate

Salfit Branch Bidva Office

#### Jerusalem District

Al Ram Branch Abu Dees Branch

Al Quds University (Abu Dis) Office

Dahyet Al Bareed Branch

# Northern West Bank

#### Jenin Governorate

Jenin Branch Maythalun Office Yaabad Office Al Yamun Office

Arab American University Office

Qabatiya Branch

#### **Tubas Governorate**

Tubas Branch

#### **Nablus Governorate**

Nablus Branch Al Hisbah Office Huwara Office

Tulkarm Street Office Northern Assira Office

Rafeedya Branch

#### **Tulkarm Governorate**

Tulkarm Branch Khadoury Office

Downtown Branch - Tulkarm

#### Qalqiliyah Governorate

Qalqiliyah Branch Azun Office

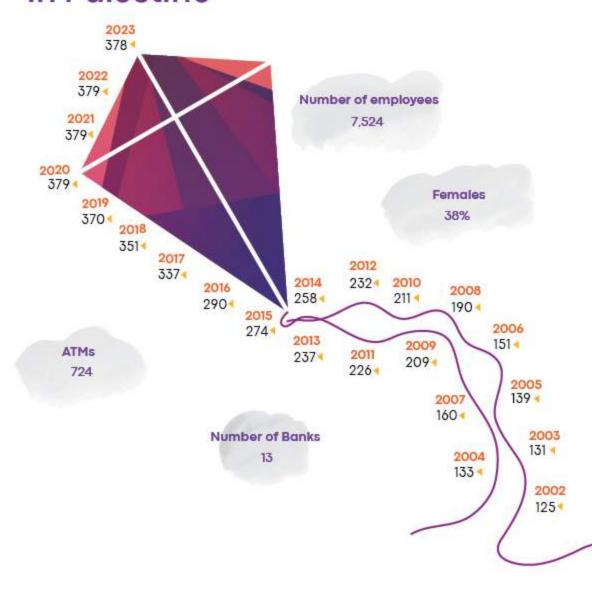
#### Representative Offices

Dubai - DIFC, Park Towers (A) Chile - Las Condes, Santiago

Mobile Branch: Bank-e Rahhal

#### **Banking Sector Overview**

# Number of branches operating in Palestine



# The Financial Sector in Palestine

The Palestinian banking sector plays a pivotal role in economic development through the financial and banking services it provides to individuals and companies, in addition to providing the means and employing all capabilities that support and push the economic wheel forward. The sector provides financing to economic sectors, including companies and SMEs, promotes financial inclusion and offers digital technology solutions. Similarly, Bank of Palestine provides financing and

innovative digital banking services, including the necessary support for startups through Intersect Innovation Hub and the Ibtikar Fund.

During 2023, the Palestinian economy was expected to achieve 3% growth. However, the war on the Gaza Strip had a major impact on the economic wheel and the accompanying repercussions on the West Bank economy, causing an approximate 6% decline in Palestine's GDP in 2023, with an estimated value of around USD 1 billion.

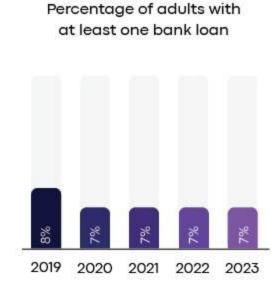
The value added of all economic activities in Palestine dropped during the fourth quarter of 2023, compared to the same quarter in 2022: construction dropped by 39% (highest decline recorded); agriculture dropped by 38%; services dropped by 33%; and industry activity dropped by 28%.

The number of banks operating in Palestine has reached 13, including 7 local banks and 6 foreign banks. Despite the difficult circumstances, Bank of Palestine continued to provide efficient banking services, especially in the Gaza Strip, by harnessing digital solutions to meet the needs of the population to access banking services. The Bank has the flexibility and resilience to confront challenges, in addition to financial stability that allows it to provide sustainable banking services to its customers and all segments of society, even those outside the banking system, through PalPay (one of its subsidiaries), which operated at full capacity, at the level of POS and other services, to meet the needs of all segments of society.

20 Bank of Palestine
Annull Report 2021

### Financial Inclusion Indicators in Palestine

# 



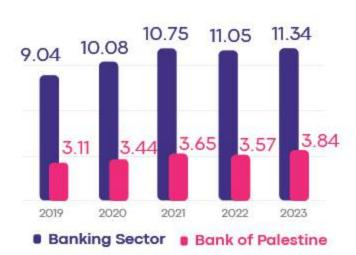


These indicators reveal the opportunities for growth and expansion in targeting segments that are outside the scope of banking services, which is what the Bank seeks to accomplish through its growth and expansion strategy at the local and regional levels, to fulfill the aspirations of all its shareholders and stakeholders.

# **Growth Indicators in The Banking Sector**



#### Credit Facilities (USD Bn)



#### Percentage of growth in assets, deposits and facilities (year by year)

Assets	2019	2020	2021	2022	2023
Banking Sector in Palestine	11.14%	10.96%	8.99%	-1.24%	1.6996
Bank of Palestine	13.05%	10.35%	12.02%	-0.3196	9.84%
Customer Deposits	2019	2020	2021	2022	2023
Banking Sector in Palestine	10.56%	12.35%	9.7096	-0.93%	6.1496
Bank of Palestine	10.18%	17.46%	9.75%	-0.72%	10.27%
Credit Facilities	2019	2020	2021	2022	2023
Banking Sector in Palestine	7.1596	11.55%	6.63%	2.77%	9.12%
Bank of Palestine	11.91%	10.41%	6.0396	3.65%	9.09%





- 26. Board Members and Committees
- 42. Executive Management
- 44. Risk Management
- 54. Anti-Money Laundering and Compliance
- 58. Disclosures
- 60. Investor Relations and Shareholder's Information

#### **Board of Directors and Board Committees**



Mr. Hashim Shawa Chairman

Bank of Palestine Group

Experience

Chairman of Bank of Palestine Financial Group.
Chairman of Palpay Electronic Payments
Chairman of Alwasata Securities Company
Chairman of Ibtikar Fund
2007 - 2017, General Manager of Bank of
Palestine

2005 - 2007, Associate Director Middle East Gulf Region, HSBC Private Bank - Switzerland 2002 - 2005, Vice President, Middle East Region, Citigroup Private Bank, Geneva - Switzerland 1997 - 2002, Assistant Vice President Operations & Technology - Citigroup, London, UK

Bachelor of Engineering \*University College London\* 1997

Date of Birth: 25/01/1976 Member since 2007

#### Memberships

Member of the Institute of International Finance (IIF) Emerging Markets Advisory Council (EMAC) WEF MENA Regional Action Group Member World Bank Advisory Council on Gender and Development

Founding Member at Intersect Hub for Start-Ups. Board Member of "Pharmacare Company" Board Member of Arab Palestinian Investment Company (APIC) Palestine



# Mr. Abdullah Qais Al-Ghanim

Representative of Al Muhalab Kuwaiti Real Estate Company

#### Experience

2016 - Consultant

2015-2016 – Assistant General Manager – Gulf Bank - Kuwait

2012 - 2015 - Director - ASIYA Investment

Co - Kuwait

International Finance Corporation - UAE 2010 - 2011 - Executive Manager-Boubyan

2011 - 2012 - GCC Business Development -

2006 – 2010 – Associate Director - HSBC Private Bank - Kuwait

2001 - 2006 - Managing Director -Al-

Muhalab Kuwaiti Real Estate – Kuwait MBA - The Thunderbird School of Global Management - 2005

B.S.- Boston University - 1996

Date of Birth: 08/02/1976 Member since 2014

#### Memberships

Board Member of Al-Wasata Securities Company



Mrs. Lana Abu Hijleh Board Member

#### Experience

2003 - Present: Country Director of Global
Communities (Formerly known as CHF
International - Palestine)
1986 - 2003: Assistant Resident
Representative of the United Nations
Development Program/Program of
Assistance to the Palestinian People (UNDP/PAPP)

B.SC- Civil Engineering, University of Iowa, Iowa, USA – 1985 MBA- leadership and Sustainability, University of Cumbria – United Kingdom Date of Birth: 03/07/1963 Member since 2014

Representative of Minority Shareholders

#### Memberships

Member of the Board of Directors - Palestine Investment Fund
Chairwoman of the Board of DirectorsAmaar Group and Massader
Member of the Board of Directors of
Palestine Power Generation Company
Member: Intersect Innovation Hub
Member - Palestinian Businesswomen Forum
Member: Business and Professional Women
Network-Palestine
Founder and Chairwoman- Shiam-Youth
Make the Future Organization
Member - Young Presidents' Organization
(YPO/WPO)
Fellow of the Aspen Institute Middle East and

Global Leadership Network



# Mr. Tarek Al Aggad Board Member

Representative of the Arab Palestinian Investment Company - APIC

#### Experience

Chairman & CEO - Arab Palestinian Investment Company (APIC) Palestine Executive Director - Aggad Investment Company (AICO) Saudi Arabia

B.A – Economics - Harvard University – 1992 Date of Birth: 24/01/1971 Member since 2014

#### Memberships

**Palestine** 

Chairman - Siniora Food Industries Jordan/
Palestine
Chairman - Unipal General Trading
Company - Palestine
Chairman - Gulf Taleed Commercial
services Company - Saudi Arabia
Chairman - Palestine Automobile Company
- Palestine

Chairman - Medical Supplies and Services (MSS) - Palestine

Member of the Board of Directors - Palestine Electric Company (PEC)- Palestine Member of the Board of Directors - Palestine Power Generation Company (PPGC) -

Member of the Board of Trustees and Board of Directors - The King Hussein Cancer Foundation - Jordan

Mr. Aggad sits on the Board of Directors of several prominent investments, manufacturing, distribution and services companies in Palestine, Jordan and Saudi Arabia.



Dr. Tafeeda Jarbawi Board Member

#### Experience

2011-to date Director General of Taawon (Welfare Association)

2010-2011 Deputy Director General of Taawon (Welfare Association)

2008-2010 Directors of Operations-Taawon (Welfare Association)

2006-2008 Director of Research and Planning - Taawon (Welfare Association)

1995-2006 Associate Prof. Director of Ramallah Women's'
College comprised of: Teacher Education as well as
Vocational and Technical Training - UNRWA
1995 Visiting Research Professor for - University of Bonn/
Germany

1987 Visiting Research Professor- University of Minnesota /USA

1981-1994 Assistant Professor of chemistry/ Head of Chemistry Department -Birzeit University Author of more than 40 publications in chemistry, education, sustainability, and women's affairs

PhD in Analytical Chemistry, minor in Biochemistry. University of Cincinnati

Date of Birth 08/03/1955 Member since 2019

#### Memberships

Founder "Teach for Palestine" organization.

Member of the Board of Trustees of Al-Quas University

Member of the Board of Trustees of Al-Taawon

organization.

Member of the advisory board of Bard-Al Quds University Member of the advisory board of Global ambassadors of Sustainability

Member of the Advisory Board of the Palestinian Anti-Corruption Commission

Advisory Member to MEPLI Professional Education
Program, Harvard Graduate School of Education
Member of the Gov. Education Reform Committee
Higher Council for Vocational and Technical Education
Accreditation and Quality Assurance for Higher Education
UNISCO-World Commission of the Ethics of Scientific
Knowledge and Technology (COMEST)
Bioethics Network on Women's Issues in the Arab Region



Mrs. Maha Awad Board Member

#### Experience

1988 - Present: General Manager - Abu Shousheh contracting Co.

1997 – 2008: Chairwoman & General Manager – Abu Shousheh Trading Co. 2008 - present: Board Member Autozone Trading Co.

Board Member: Izdehar Investing Co. Chairwomen of the Palestinian Shippers Council

Chairwoman of the board of directors of Riwaq (the Palestinian association for the preservation of architectural heritage), Honorary Consul of the State of Indonesia

B.SC- Economics – Birzeit University Date of Birth: 27/04/1962 Member since 2018

#### Memberships

Companies

Member of Palestinian Business Women

Member of the Board of Trustees - Al Quds University

Member of the Board - Medical Relief
Association
Member of the Board - Council of Arab

Business Women
Founding Partner in several Private Sector

26 | Bank of Palestine
| Struct Region | Region | Bioethics Network on Women's Issues in the Arab Region | Together We Impact | 27

#### **Board of Directors and Board Committees**



Mr. Eric Shehadeh **Board Member** 

#### Experience

2024-present Founder of SH Capital Group - Advising family offices Dubai, UAE

2023-2023 Group Head of M&A at First Abu Dhabi Bank Abu Dhabi, UAE

2017-2022 President & CEO of My Money Group Paris, France

2012-2017 Chief Executive Officer GE Money Bank France & DOMs Paris, France

2009-2012 Chief Financial Officer Mubadala GE Capital Abu Dhabi, UAE

2008-2009 Managing Director & CFO - M&A, GE Capital Middle East Dubai, UAE

2005-2008 Chief Financial Officer, GE Money Thailand, Banakok, Thailand

2003-2005 Chief Financial officer, GE Money New Zealand, Auckland, New Zealand

2002-2003 Finance Mgr. & Assistant Controller GE

Healthcare Europe Paris, France 2000-2002 Finance Six Sigma Black Belt GE

Healthcare Europe Paris, France 1998 -2000 Financial Management Program (FMP) -

2008 Harvard Business School Boston, USA Executive Education Program Consumer Banking & Finance for

Senior Executives 1995 - 1998 Ecole Supérieure de Commerce de Paris (ESCP Business School) Paris, France

Masters in finance and management Control. Classes 1991 - 1995 Point Park University Pittsburgh, USA **BA** in Political Science

Date of Birth 29/5/1971 Member since 2020

GE Healthcare Europe

#### Memberships

Board Member of Association Française des Sociétés Financières

Chairman of the Board of MMB Société de Credit Foncier

Chairman of the board of Banque des Caraibes Current President and CEO of My Money Group, Paris, France



Mr. Tewfic Habesch **Board Member** 

Experience Member of the board, Al-Mashreq Insurance Co. Member of the board, Pharmacare Vice Chairman, The Arab Chamber of Commerce & Industry - Jerusalem until February 2023 Member of the board, The French Arab Chamber of Commerce - Paris until February 2023 Habesch The Commercial Press Co. Ltd, Jerusalem established 1920, General Manager, September 2000 - Present. Vice Chairman, Aqariya Commercial & Investment Company-2022 The Palestinian Securities Co. Ltd, Ramallah, Founder and Managing Director, September 1998 - August 2000 Union Bank for Savings and Investment, Ramallah, Regional Manager Palestine, September 1997 - September 1998 Arab Development and Credit Co., Jerusalem,

General Manager, 1992 - 1996

Arab Bank Limited, New York Branch, N.Y., Credit Officer, March 1988 - August 1990

New York University, Graduate School of Business Administration. New York - M.B.A. Finance/ International Business, June 1987

The American University, Washington, D.C., BS/ BA Finance and Computers Systems applications in management, May 1984

Date of birth: 06/07/1962 Member since 2022

#### Memberships

National Insurance Co. founding committee

Ex-chair of the Internal Audit committee of the National Insurance Co.

Ex-member of the Advisory Committee of the Latin Patriarchate of Jerusalem Ex-member of the board of directors of the

Jerusalem International YMCA Ex-member of the board of directors of the 3

Arches Hotel - Jerusalem



Mrs. Lama Kanaan Board member

#### Experience

Executive Director Senior Relationship Manager April 2017 - April 2019- Julius Bäer MEA - Dubai, Key Client Team - Private Banking. Director, Senior Relationship Manager, November 2011 - March 2017 - Credit Suisse -Private Banking

First Vice President, November 2010 - November 2011 - BSI Bank

Executive Director: Wealth Management, November 2004 - November 2010 - Capivest Fauitable Alliance

Relationship Manager: Investment & Treasury, April 1999 - October 2004 - Saudi Hollandi Bank Investment Marketing Manager: Ladies Banking Davison, August 1998 - April 1999 - The National Commercial Bank

Investment Marketing Officer: Private Banking Division, March 1996 - June 1998 - Al Bank Al

Relationship Officer: Private Banking Division, December 1994 - October 1995 - Arab National

Diploma of Management 1987, S.S. College, UK Diploma of Islamic Finance BIBF, Bahrain 2005-

Anti Money Laundering Training 2009, Capivest,

High Net Worth Relationship Skills 2005 Euro Money London, UK

Anti Money Laundering Training 2005, BIBF,

Banking ProductS, 2003 Saudi Hollandi Bank, Riyadh, Saudi Arabia

Intensive Course in FX, 2002, BIBF, Bahrain Foreign Exchange Markets 1996, Al Bank Al Saudi Al Faransi, Riyadh, Saudi Arabia

Date of birth: 24/03/1969

### Member since 2022

Memberships

Board Member at Hauberk Capital, under the ADGM Authority Bahrain Businesswomen Society



Mr. Adel Dajani Board member

#### Experience

Bank (IMBank)

2004-2022 Maghreb Venture Partners/ Emergence Partners Founder & Managing Director Regional Investment Bank Tripoli 2009-2014 Aman Bank Libya/ Banco Espirito Santo Group Independent Member of the Board of Directors Private Commercial Libyan Bank Tunis 1995-2002 International Maghreb Merchant

Founder & Managing Director (1995-2002) Advisor to the Board of Directors (2000-2002) London 1985-1994 London Court Ltd.

Founder & Managing Director Member and Registered Representative of the

Financial Services Authority (U.K.)

Hong Kong 1981-1985 Corporate Finance Division of Investment Banking Subsidiary of HSBC

**Executive Vice President** 

London1979-1980 HSBC

International Officer

Credit training course and operational

departmental experience

Barrister at Law, Inns of Court School of Law,

Member of the UK Bar Association

Honours Degree Bachelor of Laws in International and Comparative Laws (LLB), London University

(School of Oriental & African Studies

Degré de langue et de Civilisation Française & Premier Degré Pedagogique (Alliance Française),

Université de Paris (Sorbonne)

9 O Levels, 3 A Levels, 1 AS Level Eton College, (UK) Date of birth: 29/07/1955

Member since 2022

#### Memberships

London 2012 Founding Member of the Arab Bankers Association, UK



Mrs. Linda Tarazi Board member

#### Experience

Capital Bank of Jordan - Dubai, UAE, July 2022 - Present

Group Chief Transformation Officer MASHREQ BANK - Dubai, UAE. Nov 2013 to 2022

Executive Vice President - Head of Digital MASHREO BANK - Dubai, UAE, Nov 2010 to Nov 2013

Senior Manager - Transformation Approach & Methodology / Sustainability Vice President - Lean Practice / Business

Excellence MASHRE QBANK - Dubai, UAE. Nov 2006 to 2010

Vice President - Program Head of Outsourcing (AOM Program)

Vice President - Manager Operations Excellence

JUMEIRAH CAPITAL - Dubgi, UAE Sept 2005 to Oct 2006

Financial Analyst CITIGROUP - London, UK Sept 1998 to Jan

Assistant Manager - GTS Consulting

Group. Masters of Mechanical Engineering, (1992-

Imperial College of Science, Technology &

Medicine - London, UK. Date of birth: 05/01/1974

Member since 2022

#### Board of Directors and Board Committees

#### Attendance of Board Members - 2023

Session date	29/01	05/03	05/04	14/05	08/06	27/08	19/10	23/11	17/12	Attendance per member
Name	1	2	3	4	5	6	7	8	9	
Mr. Hashim Shawa	Present	9								
Mr. Abdullah Al Ghanim	Present	9								
Mr. Tarek Aggad	Present	Present	-		Present	-	Present		Present	5
Mrs. Lana Abu Hijleh	Present	9								
Mrs. Maha Awad	Present	9								
Dr. Tafeeda Jarbawi	Present	9								
Mr. Eric Shehadeh	Present	9								
Mrs. Lama Kanaan	Present	9								
Mr. Adel Dajani	Present	9								
Mr. Tewfic Habesch	Present	9								
Mrs. Linda Tarazi	Present	Present	Present	Present	**	Present	Present	14	Present	7
Total Attendance	11	11	10	10	10	10	11	9	11	

### Board Members Remuneration for 2023 and 2022 in USD

Member	Position	2023	2022
Mr. Hashim Shawa	Chairman	39,385	100,112
Mr. Abdullah Al-Ghanim	Vice Chairman	39,385	100,112
Dr. Tafeeda Jarbawi	Board Member	39,385	100,112
Mr. Eric Shehadeh	Board Member	39,385	100,112
Mrs. Lana Abu Hijleh	Board Member	39,385	100,112
Mrs. Maha Awad	Board Member	39,385	100,112
Mr. Tewfic Habesch	Board Member	39,385	77,865
Mr. Adel Dajani	Board Member	39,385	77,865
Mr. Tarek Aggad	Board Member	21,882	66,742
Mrs. Lama Kanaan	Board Member	39,385	66,742
Mrs. Linda Tarazi	Board Member	30,633	55,620
Mr. Maher Farah	Former Board Member	0	22,247
Mr. Hani Nigim	Former Board Member	0	22,247
Total .		406,980	990,000

#### **Board Committees**

### The Board of directors

The Board shall take on full responsibility of the Bank's The Board Chairman and Vice-Chairman performance. Its members are elected by shareholders to oversee and guide management with the ultimate goal of increasing long-term shareholder value. taking the interest of other stakeholders into account. Following are the duties and activities assumed by the Board:

- Review, approve and monitor BOP's long-term strategic objectives and business plans of the Executive Management.
- · Monitor the overall performance of the Bank and progress towards achieving its strategic objectives.
- Asses the major risks confronted by the Executive Management and the steps taken to monitor and control them.
- Set the level of 'Risk Appetite' and ensure the existence of a risk culture at the Bank.
- · Oversee the integrity of financial statements to ensure compliance with legal and regulatory requirements, and ensure the qualitative performance and independence of the internal and external auditors
- Review and approve major business transactions, including significant credit decisions, capital allocations and expenditures, in accordance with the approved chart of authorities.
- · Oversee investment and financing activities and take major investment and financing decisions accordingly.
- Oversee and approve the policies and frameworks of human
   Evaluate the performance of Board Members at least once a resources and corporate governance.
- Select and recommend BOD nominees to be elected by
   The Board elects a Vice-Chairman. shareholders.
- Select, develop and evaluate potential candidates for senior Executive Management positions and oversee the development of succession plans.
- . Determine remuneration policies for the Board of Directors and Senior Executives.
- Evaluate the overall performance and effectiveness of the Board and its members and take corrective actions as needed.
- · Oversee the Bank's Corporate Governance framework and ensure compliance with agreed upon policies and provisions.
- Ensure that proper shareholder relations are maintained and their rights protected, and that shareholder meetings are conducted in accordance with applicable laws and regulations.
- Ensure shareholder interests are taken into consideration

The Board shall elect from among its members a Chairman and a Vice-Chairman, whereby the latter acts on behalf of the former in his/her absence in terms of exercising authorities and assuming duties. The Chairman shall be primarily responsible for the activities of the Board and its Committees, and he/ she shall be the official spokesperson on behalf of the Board, and shall head the Board and the General Assembly.

#### The Chairman of the Board shall ensure the following:

- The participation of Board Members, upon appointment, in the employee induction program and in additional education or training programs, if necessary.
- The Board implements the tasks entrusted to it.
- Board Members receive all information necessary to perform tasks assigned to them.
- · Determine the agenda of the Board's meetings, preside over those meetings, and ensure the issuance of meeting minutes.
- · Provide sufficient time for the Board to consult and make decisions.
- The Board Committees correctly perform the tasks assigned

#### **Board Committees**

#### The Audit Committee

#### Committee Members

Mr. Tewfic Habesch – Chairman Mrs. Lana Abu Hijleh - Member Mr. Eric Shehadeh, Member Dr. Tafeeda Jarbawi - Member

The role of the Audit Committee is to assist the Board in overseeing the Bank's financial controls with particular emphasis on the following:

- 1. The integrity of internal controls and financial reporting.
- The qualification and independence of the external auditor.
- The performance of the internal audit and compliance functions and the Bank's external auditor.

In order to fulfill its role, the Audit Committee shall have the following authorities and responsibilities:

- Review internal controls.
- Review reports issued by the Inspection and Audit Department, Internal Auditor, and the Compliance Control Department, including financial and non-financial issues, and remedial procedures and means of controlling the risks faced by the Bank.
- Review and approve the annual plans of the Audit Department, the Compliance Department, and the Anti-Money Laundering Officer.
- Review the accuracy of financial statements presented to the Board, shareholders and other stakeholders.
- Review the Bank's commitment to laws and regulations of the Palestine Monetary Authority, the Board, and other regulations applicable in Palestine.
- Review the External Audit plan and ensure that it includes all activities implemented by the Bank.
- Ensure the accuracy and integrity of accounts and compliance with laws and regulations applicable to Bank activities.
- Develop disclosure and transparency standards and submit them to the Board for approval.
- Review notes mentioned in the PMA's reports and follow up on corrective measures adopted to ensure their implementation and offer relevant recommendations to the Board on the appropriate remedial steps.
- Coordinate with the Risk Management Committee to present the Bank's financial standing and performance.

- Study the financial system applied at the Bank and present recommendations to improve it, and ensure that these recommendations fairly represent the situation and that no false data are recorded.
- Apply a system that allows employees to report confidentially their concerns about potential violations and in a manner that that makes it possible to independently investigate and follow up on such violations without being punished by their superiors or ill-treated by colleagues. The Audit Committee shall monitor the implementation of these procedures.
- Act as a liaison between the Board of Directors and the External Auditor, between the Board of Directors and the Internal Auditor, and between the Internal and External Auditors.
- Follow up on the Bank's adherence to its internal Code of Professional Conduct.
- Notify the Board of Directors on issues that require its immediate intervention and offer recommendations on the appropriate remedial steps.
- The audit committee shall submit reports to the Board of Directors on all matters that fall within its scope of work, thereby enabling it to carry out its function of monitoring the management of the Bank and submitting to shareholders and investors factual and documented information.
- Provide the Board of Directors with independent and objective advice regarding the adequacy of measures related to auditing, compliance, and the combating money laundering and terrorism financing.

#### The Risks and Compliance Committee

#### Committee Members

Mr. Eric Shehadeh – Chairman Mrs. Linda Tarazi – Member Mr. Adel Dajani – Member Mr. Tewfic Habesch – Member

# The role of the Committee is to assist the Board of Directors in overseeing the following:

- The risks inherent in Bank activities and the control processes with respect to such risks.
- The assessment and review of all forms of risks, including credit, Treasury, and operational risks.
- In terms of procedures related to risk management at the Bank and its subsidiary branches, and to enable the Committee to implement its role, it shall have the following responsibilities:
- Approve general risk management policies and ensure the existence of an effective risk management framework to proactively identify, measure, mitigate, and monitor all types of risks and promote continuous dialogue about risk management throughout the Bank (i.e. promoting a 'Risk Culture').
- Determine the overall risk appetite of the Bank and ensure that the size of risks and level of their acceptance are in line with the approved level.
- Obtain assurance from the Executive Management and the Internal Auditor that risk management systems and processes are operating effectively, through sound control tools and adherence to approved policies.
- Ensure the Bank's compliance with effective laws and regulations related to risk management policies and procedures.
- Review the Bank's capital adequacy and provisions to ensure their compliance with regulatory guidelines and in line with the Bank's risk profile.
- Review reports received from the Executive Management on the state of the risk portfolio on a quarterly basis (at least) or as needed, and highlight the areas, trends and forecasts of major risks, and measures adopted by management to address particular ones.

- Review significant risk exposures and the steps taken by Management to follow up, monitor and record all types of risks, including credit, market, operational, liquidity, compliance, reputation and strategic risks, and all types of internal and external risks that affect the Bank.
- Provide direction and guidance to Management, as needed, to help it improve risk management practices and/or mitigate particular risks, and ensure the existence of qualified personnel at the managerial level to effectively carry out risk management activities.
- Notify the Board of Directors on a regular basis about the status of the risk portfolio, and immediately report substantial changes affecting it.
- Review the appointment, performance, and replacement of the Chief Risk Officer and monitor the efficiency of Risk Management departments in general.
- With the assistance of the Risk Management Officer, support the efforts of the Audit Committee in conducting monitoring and evaluation in accordance with the instructions set forth by the Palestinian Monitory Authority.




#### **Board Committees**

#### The Executive Committee

#### **Committee Members**

Mr. Hashim Shawa – Chairman Mrs. Maha Awad – Member Mr. Abdullah Al Ghanim – Member Mr. Tarek Aggad – Member

- The Executive Committee is primarily responsible for overseeing activities, operations and business to ensure the Bank's continuous achievement of its long-term strategic goals. As such, the Committee directly supervises the main duties and functions of asset and liability management, asset growth, business development, annual budgets, capital adequacy, mergers and acquisitions, new markets, international agreements and representations, and social responsibility programs.
- The Committee reviews loan requests, investment decisions and all financial obligations to be construed upon the Bank from any other activities that exceed the authorities of the Executive Management, and accordingly, the entire Board is notified to take the appropriate decision. In the event that the requests are higher than the powers of the Committee, the latter reviews and evaluates them, and submits recommendations to the Board to take a decision accordingly.
- The Committee reviews and submits recommendations to the Board on business or restructuring plans, including material changes in key functions and positions, geographical distribution of branches and operations, and relations with correspondent banks.
- In this context, the Committee executes the aforementioned plans based on the reports submitted by the Bank's General Manager and Executive Team.
- The Committee determines its scope of work, programs, objectives and annual plans in a manner that enables it to define its responsibilities and evaluate the works and activities it supervises or takes decisions in respect of.





#### **Committee Members**

Mrs. Lana Abu Hijleh – Chairwoman Dr. Tafeeda Jarbawi – Member Mr. Hashim Shawa – Member Mr. Adel Dajani – Member

The role of the Committee is to monitor the Bank's corporate governance framework, the Board member nomination process and remuneration policies, evaluation of Board members and Executive Management, succession planning and human resource development policies. In order to carry out its role, the Committee is assigned the following powers and responsibilities:

- Review and approve major HR policies to ensure they are fair, competitive, complete, and in the best long-term interest of Bank of Palestine.
- Assist in monitoring major changes and improvements in the HR function to ensure their alignment with the Bank's strategy.
- Prepare a chart of Management authorities and delegations to be reviewed annually and raised to the Board of Directors for approval.
- Consider possible conflicts of interest between Board Members and agreements with relevant parties, and raise recommendations to the Board of Directors in accordance with the Bank's Corporate Governance instructions.
- Review all change in status (including fulfilment of member independence requirements) and the professional
  affiliation of current members, and make relevant proposals to the Board in accordance with the Bank's Corporate
  Governance instructions.
- Supervise the implementation of the induction process of new Board members and the continuous development and education program for current members, as necessary.
- Review Corporate Governance policies and practices throughout the Bank and raise relevant proposals to the Board to improve their efficiency and effectiveness.

#### The Evaluation of Committees

The Human Resources and Corporate Governance Committee shall take charge of evaluating all Board Committees.









Overview - Corporate Governance - Strategic Review - Operational Review - Bank of Palestine Group - Financial Statements

#### Overview - Corporate Governance - Strategic Review - Operational Review - Bank of Palestine Group - Financial Statements

#### **Board Committees**

#### The Sustainability Committee

#### Committee Members

Dr. Tafeeda Jarbawi – Chairwoman Mr. Hashim Shawa – Member Mrs. Lana Abu Hijleh – Member Mrs. Lama Kanaan – Member

#### Committee Roles and Responsibilities

- Adopt a governance structure for sustainability, its framework, policy and procedures, and the associated strategic sustainability priorities and agreed upon objectives, to guide the proper implementation of sustainability in all stages and functions of the Bank and the Group, and amend and/or update this structure periodically and when needed, in line with sustainability trends, risks, and up-to-date opportunities, according to the internationally recognized governance principles and foundations.
- Deep-root the concept and practice of sustainability in the Bank's strategy, policies, procedures, administrative systems, activities and culture, and ensure the application of best practices vis-à-vis the social and environmental dimension.
- Identify and support the most effective and impactful sustainability initiatives that aim to improve performance at the level of the Bank and the Group.
- Provide support and direction for the Sustainability Department and ensure that the latter completes its duties Bank-wide.

#### Specific Procedures

- Review and evaluate the short- and long-term sustainability goals, which include the most important sustainability issues in order of priority, a performance indicator record, and stakeholder expectations chart, and ensure that they are included in the Bank's annual business plan.
- Approve sustainability policies and procedures necessary for the implementation and success of the Bank sustainability framework and plans.
- Measure and review performance, taking into consideration indicators on an annual and quarterly basis, and follow
  up on the implementation of the Committee's recommendations.
- Evaluate the Bank's response to major sustainability issues on an annual basis, with an aim to improve performance.
- Discuss and approve sustainability programs and budgets that exceed the authorities of the relevant departments,
   and raise recommendations to the Board about the required annual program budgets.
- Review sustainability reports prepared by the competent Bank department, and prepare periodic reports for the Board on sustainability performance on a quarterly and annual basis, and approve the final annual report format before it is approved and published.
- Launch an ongoing and sustainable internal campaign, and engage stakeholders in sustainability issues.

 Verify that the Bank's policies and procedures, including risk management and credit lending policies, comply with the sustainability principles approved by the Board of Directors.

#### Other Responsibilities

- Verify that the objectives and elements of sustainability are reflected in all aspects of business performance, Bank management and governance, which include, for example, the governance structure, the structure of the Board of Directors and its Committees, the integration of sustainability into corporate governance and responsible business, growth and economic impact, risk assessment and risk management practices, compliance, monitoring commitment and transparency, and preparing a governance structure for the practice of responsible sustainability towards employees, the code of conduct, customers, society and the environment.
- Verify the Bank's commitment to design banking products that meet the needs of customers, protect the environment, and finance projects that support the community.
- Monitor the Bank's commitment to consultation, participation and partnership with stakeholders in order to
  determine the issues that are most important to them and the materiality matrix, according to the classification of
  external and internal stakeholders, which is agreed upon during workshops, to include persons with special needs.
- Conduct continuous follow up to achieve "leadership in business and governance" and "contribute to sustainable economic development," and strive, as part of responsible business practices, to improve and develop operational activities, innovative projects and digital transformation, including but not limited to, robotic process automation, mobile banking services, online banking services, I Hub platform, etc.
- Strengthen the environmental protection policy as one of the Bank's most vital priorities by ensuring commitment to environmental responsibility, evaluating the environmental aspects of business activities, managing operations in a manner that contributes to water and electricity conservation, adopting trends for environmentally friendly buildings, heating/cooling systems, energy saving, and reducing the use of electricity and water and ensuring their optimum usage by means of automatic shutdown technologies, energy efficient heating and cooling, and energy saving lights.
- Promote and follow up on the participation (minimum 50% of total employees) of women in various Bank positions, including in leadership positions and in the Board of Directors.
- Ensure the Bank's commitment to the respect and development of employees at many levels including: talent management, gender diversity, inclusion, involvement in training and development programs, health and safety preservation, continuous communication, participation in community initiatives, participation in a diverse and inclusive selection of trainings, rehabilitation and development programs, and participation in the Innovation and Excellence Hub.
- Verify the Bank's keenness to achieve sustainable growth, contribute to the Palestinian National Development Plan, support initiatives and innovations, and finance micro, small and medium size enterprise.
- Enhance the Bank's pursuit and effective contribution to the development of the local community and maximize its social impact, within the framework of its solid and continuous track record in community giving, in accordance with its approved policy for social responsibility, which includes health care, youth and education, community participation, awareness, environment, sports and culture, and sponsorship of special activities and initiatives.

36 Bank of Palestine
Annual Report 2023

Overview - Corporate Governance - Strategic Review - Operational Review - Bank of Palestine Group - Financial Statements

#### Governance and Risk Management

The Risk Management function at Bank of Palestine aims to establish mechanisms to effectively identify, measure, manage, control and monitor risks. The purpose of managing these risks is to enhance the principle of return - risk in Bank results by ensuring that the surrounding risks are within the parameters of the risk appetite set forth by the Board of Directors and which are included in the Bank's policies and procedures, have been hedged to maximize shareholder ownership over the long run and to protect relevant parties, including customers, suppliers, investors, employees and the Palestine Monetary Authority.

Risk management does not imply avoiding risks completely, as they form an intrinsic part of the banking business. Therefore, Bank of Palestine accepts a certain risk level as part of its strategy, but at the same time, expects financial and non-financial returns proportionate with the degree of these risks.

#### Risk Governance

The following principles define the Risk Governance structure at Bank of Palestine:

- The Risk Management function is an independent function at the Bank, and operates closely with all relevant units to ensure effective operations throughout the Bank.
- The Risk Management function uses its own independent information sources (Management Information Systems, Bloomberg, credit assessment reports/cards, and audited financial data).
- The Risk Management function may propose means to attain returns based on the degree of risk, such as attaining optimum liquidity and optimum limits for the distribution of the credit portfolio.
- The methodologies and tools that have been developed by the Risk Management function are considered compatible with the Bank's business environment.
- Risk Management represents the second line of defense in the control system of the Bank, and has a clear role in ensuring the effectiveness of controls in the first line of business units.

#### The Responsibilities of the Board of Directors

Setting the Risk Management Policy is one of the powers of the Board of Directors, which is responsible for approving the strategy and degree of risk appetite, as well as conduct the annual review. The Board delegates oversight of all Risk Management activities to the Board-level Risk Committee. Although this authority is delegated, the responsibility for effective Risk Management and adherence to this policy rests with the Board.

The Board of Directors reviews the Risk Management framework at least once annually or as needed and according to internal and external incidents.

#### The Board of Directors' Risk Management responsibilities include the following aspects:

 Developing a business strategy based on draft proposals for the budget and capital planning (internal capital adequacy assessment).

- Adopting Risk Management policies and clarifying/detailing the degree of risk appetite as part of this policy, including limits and tolerances. Establishing the Risk Governance framework as part of the Risk Management policy.
- · Reviewing cases with high risk levels highlighted by the Risk Committee at the level of the Board of Directors.
- Delegating authority to the Board-level Risk Committee for continuous review of the effectiveness of the Risk Management framework.
- Reporting to shareholders on the Risk Management function as part of the annual report on Bank activities.
- Approving public disclosures.

#### The Board delegates the following responsibilities to the Board-level Risk Committee:

- Ensuring the application and development of the general framework for Risk Management at the Bank.
- Monitoring the effectiveness of Risk Management and following up on corrective actions.
- Reviewing the package of reports submitted by the Risk Management at least quarterly.
- Reviewing the Risk Management policy at least once a year and raise recommendations for amendments if necessary.
- Continuous monitoring of the exposure of significant risks in the bank.
- Monitoring compliance with the Risk Management policies at the Bank, compliance with the instruction of the Palestine Monetary Authority, and all other Risk Management requirements.
- Approving the appointment of the Risk Manager and the main officers in Risk Management and approving the organizational structure of Risk Management.

#### Risk Management Committee at the Executive Level

#### The Assets and Liabilities Committee

The Assets and Liabilities Committee at Bank of Palestine plays the role of the Risk Management Committee at the level of the Executive Management. The Committee takes charge of the banking risk control function by presenting the latest developments in the Bank's risk profile to Committee Members.

Following is a summary of the Committee's responsibilities:

- Review, at least once a year, the overall Risk Management framework (including policies, procedures, reports, and methodologies).
- Ensure that the Bank remains within an acceptable level of banking risk as defined in the Risk Management policy,
   approved by the Board, and recommend corrective actions in case deviation from this policy is observed.
- Analyze Risk Management reports and take administrative measures accordingly in order to maintain acceptable and optimum levels of risks at the Bank.
- Carry out assessment, supervision and management of basic risks across the Bank, including but not limited to risks pertaining to credit, operations, interest rates, liquidity and market risks — Treasury.

#### Governance and Risk Management

#### **Risk Management Departments**

The Bank Risk Management departments report to the Risk Officer. These departments and are responsible for implementing and developing the general framework for banking risk management, and their responsibilities are limited to the following:

- · Develop procedures, methodologies and tools for managing risks throughout the Bank.
- · Monitor the banking risks file throughout the Bank and prepare reports accordingly.
- Conduct a pre and/or post review of some banking operations in accordance with the parameters indicated in the Risk Management Policy.
- Submit a risk-based assessment of some procedures and submit results and recommendations to the Risk Committee.
- Support a Bank-wide risk culture, develop a common language based on this culture, and provide the necessary support and training to achieve this.
- Provide explanations for risk-related regulations and practices and disseminate them at the level of business units.
- · Provide training for business branches and units on Risk Management and the strict monitoring of operations.
- Review important procedures, policies, products and operations that impact the banking risk file prior to obtaining final approval.
- · Annual review of the risk-based budget and capital planning, in connection with the Bank's financial budget.
- Study the relationship between economic, political and market variables and the competitive environment and their impact on BoP' banking risks.
- Monitor and follow up on compliance with the requirements of the Palestine Monetary Authority and set time limits for compliance with this requirements.
- Report to the Board of Directors on important issues resulting from the review process.
- Develop awareness of the importance of Risk Management at the level of Management and staff and assist the Risk Management function in spreading the culture of banking risks Bank-wide.
- Recommend/supervise official training provided to Bank staff on banking risk management.
- · Review the Bank Risk Management Policy prior to obtaining approval from the Board of Directors.
- Discuss/review important procedures, policies, products and operations that impact the banking risk file prior to obtaining final approval from the Board of Directors.

#### Responsibilities of Business Units

Business units at BoP Headquarters take charge of the daily Risk Management process, and their responsibilities include the following:

· Identify, measure, evaluate, monitor and report on the various risks related to the business unit.

- Assess the effectiveness of systems and controls used to monitor daily work, and design, operate and monitor systems compatible with the nature of business operations.
- · Recommend business proposals that are consistent with the degree of risk appetite stipulated in business policies.
- Report cases and incidents related to risks (losses related to operations) to the concerned risk departments on a regular basis.

#### **Executive Management**



Mr. Mahmoud Shawa Chief Executive Officer

- MS Finance and Banking
- University of Wales 2007
- Date of Birth: 24/7/1982
- Joined BOP in 2005



Mr. Naser M. R. Bakeer Chief Business Banking Officer

- BS of Accounting
- fit AL Mansoura University
- @ Date of Birth: 23/07/1969
- W Joined BOP in 1994



Mr. Salim Degaulle Hodali Chief Retail Officer

- BS Business Administration
- @ Bethlehem University
- im Date of Birth:19/01/1984
- Joined BOP in 2005



Mr. Hanna Basil Sahar Chief Credit Officer

- MBA
- Northwestern University
- Date of Birth: 06/10/1972
- ⊌ Joined BOP in 2020



Mr. Najeeb J. N. Yaser Chief Audit Officer

- MBA
- fit University of South California
- Date of Birth: 30/05/1978
- ⊌ Joined BOP in 2017



Mr. Yazan Hani Al Masri Chief Treasury Officer

- BS Finance and Banking
- Birzeit University
- 2 Date of Birth: 08/05/1990
- Joined BOP in 2012



Mr. Suliman M. S. Naser Chief Compliance and AML/CFT Officer

- MBA
- m Birzeit University
- Date of Birth: 25/10/1978
  - ₩ Joined BOP in 2000



Mr. Sakhr Nammari Chief Financial Officer

- BS Accounting and Business Administration
- m The University of Edinburgh
- Date of Birth: 17/12/1978
- ⊌ Joined BOP in 2018



Mrs. Amal Massis Chief Risk Officer

- □ MBA
- III Birzeit University
- Date of Birth: 20/2/1978
- Joined BOP in 2014



Mr. Musa Shamleh Chief Operations Officer

- MBA
- m Birzeit University
- □ Date of Birth: 08/03/1966
- S Joined BOP in 2014



Mrs. Randa S. Mousa Abdallah Chief Human Resources Officer

- ₪ MBA
- ⊞ Birzeit University
- Date of Birth: 14/05/1974
- Joined BOP in: 2011



Mr. Kamel Husseini Chief Strategic Relations & **Engagements Officer** 

- MBA
- m The American University of Washington D.C.
- 前 Date of Birth: 11/02/1966
- Joined BOP in 2016



Mrs. Maisa Jawdat Shunnar Chief Digital Transformation Officer

- MS Business Relations and Leadership
- fill Jones International University
- @ Date of Birth: 07/02/1969
- Joined BOP in 2022 Resigned on: 31/03/2024



Mr. Abdel Karim Taha Chief Information Technology Officer

- BS Electrical Engineering
- m Jordan University of Science and Technology
- @ Date of Birth: 15/03/1973
- Joined BOP in 2023 Resigned on: 24/08/2023



Mr. Khamis Fawzy Asfour Legal Advisor

- BS of Law
- Alexandria University, Egypt
- □ Date of Birth: 29/05/1952
- ₩ Joined BOP in 1979

#### Risk Management

#### Operational Risks Management

Bank of Palestine is primarily concerned with the early detection and assessment of operational risks, allowing for their timely mitigation. The Bank also prepares focused management reports and regularly improves controls. Operational risks are represented in loss arising from the inadequacy or failure of internal processes, people and systems, or from external events, and may also arise from all operations and activities undertaken by the Bank. Bank of Palestine attaches great importance to its operational risk management process and proactively monitors operational risks, maintaining them within the range of targeted levels and in line with the realization of strategic objectives.

#### Governance

Stemming from Bank of Palestine's attentiveness to operational risk management, the Board Risk and Compliance Committee approved a policy that clarifies the general approach of the operational risk management framework. The Committee also observes the process of devising strategies for identifying, evaluating, monitoring and controlling risks in line with the accepted levels, and supervises the risk management framework, in line with the recommendations of the Basel Convention.

#### The Three Lines of Defense

With the aim to create a robust control system for risk management, the Bank adopted the Three Lines of Defense Model, which defines the responsibilities and obligations of Management in managing the risks and the control environment. The model also supports the Bank's approach to Risk Management by clarifying responsibilities, encouraging collaboration, and facilitating effective coordination of risk and control activities

### **Risk Culture Awareness**

A strong risk culture and good communication between the Three Lines of Defense are the most important qualities that contribute to achieving effective operational risk management. Bank of Palestine's operational risk culture is based on creating awareness among all members of the Bank's family about the importance of operational risk management.

#### International Standards

As part of the risk management process, Bank of Palestine

applies international standards in risk management and hedging against the surrounding environment. This is done by following RCSA (Risk Control Self-Assessment) methods, which comply with Basel requirements and sound operational risk management practices to promote an integrated control environment. Risks in operations are identified and measured in terms of likelihood of occurrence and impact, in addition to assessing the controls in place in terms of quality of design and compliance. The Bank involves many employees in the assessment process to enhance their initiative in risk assessment and proper reporting of risk events. It also establishes an understanding for risk management concepts throughout its units and departments to integrate them in the employees' culture.

#### Risk Indicators

While applying the SAS Enterprise GRC program, the Operational Risks Department was able to define several risk indicators that allow the Bank to predict instances of future losses. These indicators differ in nature; some are predictive and provide indications of the likelihood of future risks, thus assisting in avoiding them; some are detective, showing signs of risks in their early stages, which enhances the speed of response to these risks; while others are corrective, and assist in documenting the recurrence of these risks and their impact. Continuous tracking of key risk indicators allows business units to respond immediately to any changes in the risk and control environment at the Bank.

#### **Ensuring Business Continuity**

Bank of Palestine prepares business continuity plans using a methodology that is commensurate with the complexity of banking operations and the potential scenarios that may occur in our highly variable region. These plans are in line with our growing market share and our classification as a regulated bank. Business Impact Analysis (BIA) models were designed, considering the specificity of our local environment and compliance with international standards in assessment. These models analyze the potential risks in terms of operational and financial impact and the degree of interdependence of the units, and contribute to defining strategies commensurate with the size and appetite of the risks, building plans that address the likelihood of these risks in a workable manner, and practicing their completion to match the level of preparedness to the level of the event, whether by checking the readiness of networks, software, systems, applications and critical reports, or performing critical tasks from the alternative site of the business administration in simulation of a scenario where business in the main site (the General Administration Headquarters in Ramallah) is interrupted, and the successful completion of operations from the alternative

# Risk Control

To enhance the integration process between the work of the Operations Risk Department and the Control and Inspection Department, and to activate the application of the Risk-Based Audit approach, the Operations Risk Management System allows the Control and Inspection Department to access the risk profiles of all business units, view the Key Risk Indicators (KRIs), and be guided by the Incident Register to build audit plans in a way that targets high-risk units and processes as priorities in their audit plans, and optimize the utilization of the Department's resources.

site (Bank of Palestine - Bethlehem) is checked.

#### Information Security Risk Management

Stemming from the keenness of the Risk Management function to protect the Bank's digital technology systems and services from exposure to cyber-attacks, central security threat and vulnerability management systems and central control systems for security and risk incidents have been implemented in accordance with international measures and standards, applying protection and encryption to all services, in order to ensure the confidentiality and security of data and protect it from technical fraud and theft. The information security infrastructure has been supported by a high-quality network and communications protection system, which ensures the prevention of any external hack threat on the Bank's internal systems, and that electronic payment card data (VISA and Master Card) is encrypted to ensure that all premium services (E-Commerce, 3D-Secure) comply with these international standards.

The Information Security Risk Department was also created to implement and enforce information security standards according to ISO27001 standards and adopt information security policies that stem from the controls of the Information Security Management System (ISO27002), with the aim of applying the principle of governance according to international practices, achieving the Bank's strategic objectives of digital transformation, and ensuring continuous monitoring, review and development.

### The Payment Card Industry Data Security Standard (PCI DSS) Compliance Certification

Bank of Palestine obtained a certificate of compliance with the application of the Payment Card Industry Data Security Standard (PCI DSS) and was the first Palestinian banking institution that has been committed to information security standards and payments data since 2018 to protect the privacy of customer information.

This certificate is issued by the Payment Card Industry Data Security Standards (PCI DSS) based in the United States, ensuring the Bank's commitment to devising a strategy that prioritizes the protection of customers and the confidentiality of their information. This certification includes protection of information security at the main data center and the alternative location, including all BoP branches and offices in the West Bank and the Gaza Strip. It also encompasses the largest ATM network, all direct points of sale in the West Bank and the Gaza Strip, internet and mobile banking, bank cards and e-commerce services.

This certificate adds to the achievements that Bank of Palestine and its subsidiaries strive to achieve in the field of electronic services, by providing the best means to ensure the realization of the Bank's mission to gain the trust of all its customers, by providing distinctive services that are in line with the changes within the framework of adhering to the VISA and MasterCard principles, enhancing the protection of cardholders' data and providing secure payment channels and services for them.

Obtaining the PCI DSS certification will bring great benefits to Bank of Palestine and the e-commerce market in Palestine in general, by maintaining the confidentiality of payment card data used by the Bank and the e-commerce sector, in addition to the Bank's commitment to invest in the latest technological programs, keep abreast of all developments related to protecting the confidentiality of customer information, and develop modern systems that contribute to implementing banking operations in an automated, computerized, safe and secure manner.

#### Disaster Recovery

Bank of Palestine developed a Disaster Recovery Center that underwent the necessary technical checks and equipped it with the latest technologies that allow for the resuming of services from the alternative location within less than 15 minutes post any incident. Maintaining the continuity of service provision to customers is on Bank of Palestine's top list of priorities, and therefore, the Bank invested in advanced technology that ensures the transfer and preservation of data simultaneously in the alternative location, so that electronic services become stable in a manner that complies with the highest international standards in managing business continuity and the risks of service interruption.

Bank of Palestine developed a disaster recovery site and conducted the necessary technical tests on it. This site is equipped with the latest technology that enables the Bank to restore services within

#### Risk Management

less than an hour from the alternative site in the event of a service interruption from the main site. These results come after Bank of Palestine invested in advanced technology that ensures the immediate transfer and preservation of data at the alternate site, ensuring the stability of electronic services and compliance with the highest international standards in managing business continuity and service interruption risks. Bank of Palestine prioritizes maintaining the continuity of service delivery to enhance customer reliability and trust.

#### Credit Risk Management

The bank works diligently to minimize credit risk, considering it the main and direct source of threat to its activities, and has adopted the best methods and practices to follow many appropriate methods and procedures. The department responsible for credit risk management includes a specialized team with high expertise and competencies in this field. This team relies on several risk management tools, such as monitoring the credit portfolio and redirecting it in line with the Bank's strategic aspirations, considering the risks surrounding the business environment, in addition to using statistical methods and exposure volume to review the credit granted, adjusting the credit cycle, periodically reviewing portfolio limits, evaluating credit products, and exposing the credit portfolio to stress tests based on stressful scenarios. This is in addition to assessing the impact of contingent events such as wars, disasters and crises on the credit portfolio.

Since Bank of Palestine is one of the most regulated banks in the Palestinian banking sector, during the past year, the Credit Risk Department developed its work by implementing several procedures, updates, and publications that are of interest to all Bank stakeholders.

In this context, the Credit Risk Department worked on updating and developing the credit risk management policy and work procedures manual, to keep pace with local, regional and international developments. To achieve this, the department prepared a risk appetite document for the most important indicators of credit risk, based on solid scientific foundations, which was duly approved by the Board of Directors. This document contains parameters that are subject to periodic monitoring, which were set to help minimize the levels of default on the credit portfolio, in line with the Bank's strategic vision.

The department seeks to create a comprehensive credit risk management system and achieve a proactive role in monitoring risks. It has developed and regulated the indicators of the early warning system for the credit portfolio in cooperation with the relevant departments. The system is being finalized and tested over the next year, with the main aim to implement corrective measures and early handling of customers who reveal default indicators.

In accordance with the Basel Committee guidelines, and in addition to the stress tests issued by the Palestinian Monetary Authority (PMA), the Credit Risk Department developed internal stress tests adapted to Bank of Palestine's portfolio, by assuming new situations and scenarios that are not covered in the PMA guidelines, to study the impact of these scenarios, in the worst-case scenario, on the Bank's capital base and profitability.

#### Treasury Risks

The Treasury Risk Department directly and effectively monitors all treasury activities, including liquidity, investments, employment or foreign exchange, using global measuring tools, and assesses and monitors counterparty risks to regulate and control the relationship with all counterparties. In this context, the Risk Management Department has adopted international standards for identifying, assessing and managing treasury risks to ensure transparency and accuracy in the performance of tasks, and control any risks that may arise from market price fluctuations or resulting from the political

Stemming from the Bank's awareness of the importance of monitoring the risks of treasury activities, the Treasury Risk Department established the Middle Office to oversee any risks that may result from the daily work of the Front Office of the treasury departments, and the banking system was developed to match the requirements and procedures of the Middle Office to protect the Bank from any risks that may result from treasury operations as a second line of defense

This year, the Treasury Risk Department also developed internal stress test scenarios, which are a proactive indicator of the market and liquidity risks to which the Bank may be exposed and illustrate the Bank's ability to address them should they occur. These scenarios, which are implemented at three levels (mild, medium and severe) were included in the emergency financing plan, which was developed to cover liquidity needs in case of emergencies and unexpected crises, including financing lines available under liquidity crises, to ensure liquidity for all the Bank's activities and hedge against any future risks that may arise in the event of unexpected liquidity crises.

Risk appetite and the acceptable level of risk, which is an indicator to measure all risks resulting from treasury operations (concentration risk, investment, counterparty, interest rate, exchange rate and liquidity risks), has been defined to act as an early warning system to deter any additional risks that may result from excessive or imprudent risk exposure, and is periodically approved by the Board of Directors.

To ensure business continuity, even during liquidity crises, an emergency financing plan was developed and updated in coordination with the treasury departments and linked to internal stress test scenarios.

#### The Expertise of the Risk Management Team

The risk management staff was upgraded with the highest standards of international training and qualification, as they obtained the international certifications in the field of risk (Certified Risk Specialist), in addition to ISO27001 Certified Lead Auditor, Certified Information Security Professional (CISSP), Certified Governance Risk Management and Compliance Specialist (CGRCS). ISO 31000 and Risk Management Professional courses, from the relevant international councils.

#### The Executive Risk Management Committee

Based on Bank of Palestine's interest in setting a culture of risk in all its activities to promote good governance and a risk-based approach with the highest level of efficiency and effectiveness, the Bank adopted an Executive Committee for Compliance and Risk Management, which is responsible for aligning the Bank's objectives with acceptable risk levels, overseeing risks and ensuring that they remain within acceptable levels, in addition to overseeing compliance risks.

#### Reporting to the Board of Directors

Reporting to the Board of Directors is done through the Risk Management and Compliance Committee, enabling the Board of Directors to keep abreast of the Risk Profile, Risk Register and internal control procedures.

# The Role of Risk Management Department in Managing Risks during the War on the Gaza

#### The Crisis and Emergency Management Committee

Following the outbreak of the war on 7 October 2023, Bank of Palestine immediately activated the Crisis and Emergency Management Committee, which consists of department directors and managers, each with responsibilities and tasks that contributed significantly to the effective management of the crisis. The committee was keen to exercise its responsibilities from the onset of the crisis by conducting a study and preliminary assessment of the repercussions of the successive events and their impact on business continuity in the Bank's branches and departments, despite the challenges it faced because of the uncertainty associated with the war, including its unknown duration and negative impact on all sectors and various aspects of life. The Crisis and Emergency Management Committee worked on drawing different and multiple scenarios that included analyzing the credit portfolio, assessing protection and security systems, assessing infrastructure, staff security and safety, assessing liquidity, implementing controls for procedures that required some modifications, communication outages, cyber-attacks, real-time follow-ups with sector staff where communication is available, service delivery in Gaza, and many other factors related to Bank operations, systems and protection.

#### **Business Continuity**

As part of the proactive measures taken to ensure business continuity, the Operational Risk Department prepares detailed plans that simulate the scenario of the war on Gaza. Since this event has been repeated in previous years, the Bank was wellprepared to face it in a way that enhances the continuity of core banking operations, which have a direct impact on providing support to the Bank's customers through ATM withdrawals, the ability to carry out banking operations via electronic channels and offline USSD services, among others.

It is worth noting that the plans were dynamically changing according to different variables, whether the closures in the West Bank or the increased pace of events in the Gaza Strip. which worsened as the war continued. In this context, the Risk Department prepares a Business Impact Analysis (BIA) in partnership with the Bank's various business units to proactively analyze and assess the potential consequences that could result from the crisis in the event of business interruption. This is done by using several criteria that focus on measuring the impact of the crisis on business interruption and the expected financial impact in the event of business interruption, as well as assessing the degree of dependence of the business units on each other and external organizations to ensure the availability of appropriate teams and communication channels. This process is a very important step, as its outputs identify the most important provisions needed for devising business continuity and crisis management plans, as well

Overview - Corporate Governance - Strategic Review - Operational Review - Bank of Palestine Group - Financial Statements

Overview - Corporate Governance - Strategic Review - Operational Review - Bank of Palestine Group - Financial Statements

as the most important provisions to be considered during crisis management, summarized as follows:

#### Pre-Crisis Hedging Phase

- Identify critical banking operations provided to customers.
- Identify critical systems.
- Identify the core and standby team to ensure operation from the West Bank and follow up on the necessary training.
- Allocate tasks and responsibilities to management departments.
- Evaluate the need to redistribute critical tasks and staff in management departments.
- Identify remote teams and the need for active communication between the Risk Management Department and Department Managers
  to understand the workload, provide advice and the required resources.
- The dependency of business units on each other and on external organizations and the identification of the necessary communication channels and mechanisms.

# Crisis Management Phase and Doing Business in Accordance with the Business Continuity Plans

- Activate the remote work plan and mechanisms, which include increasing the scope of the VPN, purchasing laptops, ensuring that all security controls are implemented, and continuously evaluating the activation of the service.
- Define the matrix of roles and responsibilities of the Crisis and Emergency Management Committee.
- Provide accommodation for employees.
- Activate the possibility for employees to work from Bank locations near their places of residence, prepare the appropriate premises and provide the necessary resources such as computers, desks, and telephones.
- Activate the role of the monitoring center in the West Bank to follow up on ATMs and Bank locations in Gaza.
- Establish procedures and workflows that enable effective communication.
- · Assess the ceilings on electronic channels.
- Assess the validity of expired cards.
- Utilize the presence of direct point-of-sale devices to provide services.
- Activate the Call Center to serve Gaza's customers and expand the scope of work to keep up with various customer needs.
- · Continuously monitor the replenishing of ATMs, repairing them, or providing fuel to operate them.
- · Continuously monitor cyber-attacks and implement protection systems to counter attacks.
- Monitor developments and response, whether in terms of modifying operational procedures or responding to the relevant instructions
  of the Monetary Authority.
- Enhance the role of the Central Control Room in monitoring Bank locations.
- Follow up on the various developments of external parties, whether correspondent banks, insurance companies, guarantee funds, or core providers.
- Activate communication channels with foreign institutions, shareholders, and partners.
- Provide donations and assistance as part of the humanitarian response.
- Identify and measure various risks and monitor their occurrence.
- Assess the gap in departmental operations management and enhance the required expertise and staff.
- Monitor damages.

Bank of Palestine's methodologies formed a solid foundation to ensure the reliability and continuity of business during the crisis.

# Precautionary Measures to Assess the Impacts of the War

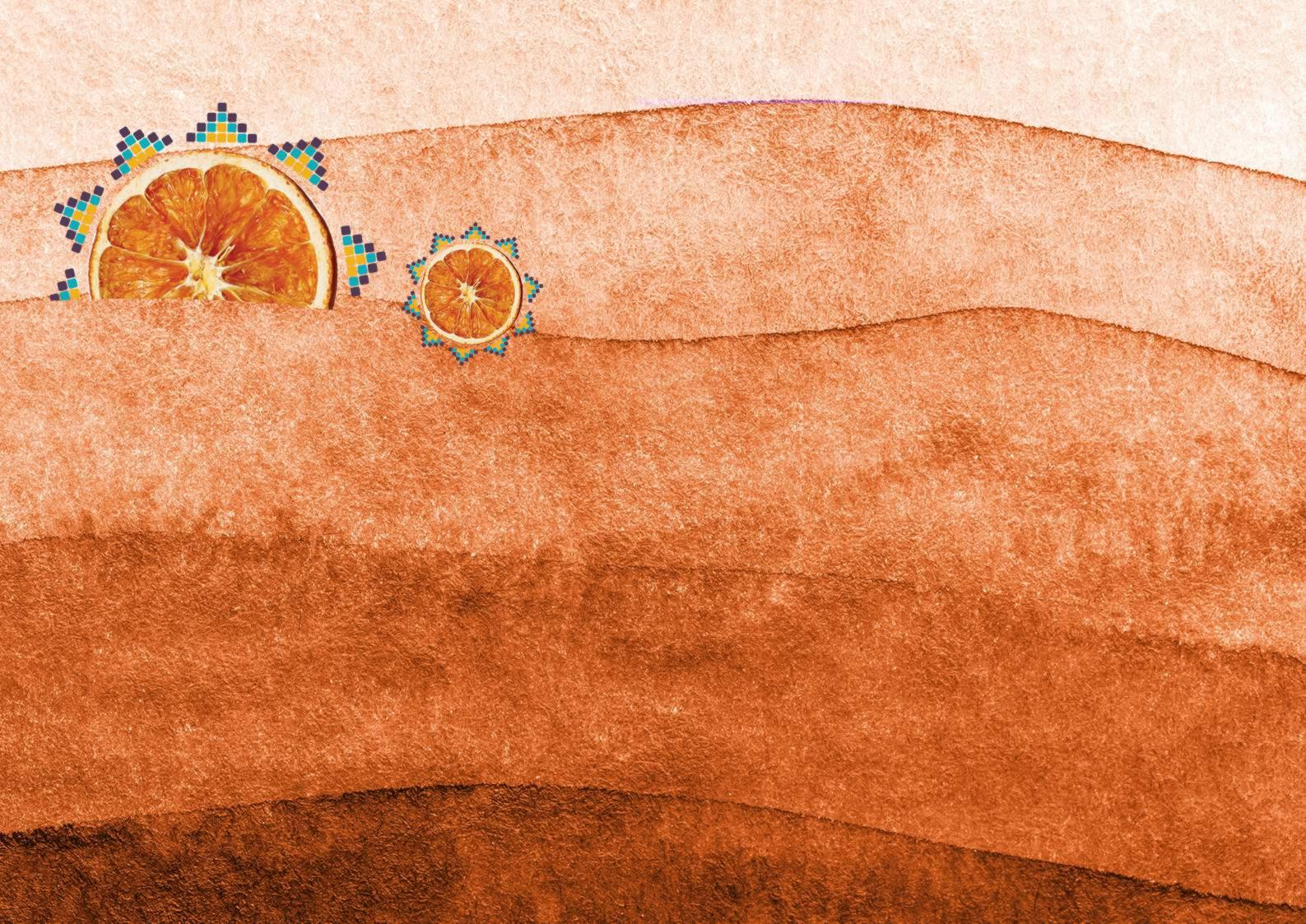
#### The Credit Portfolio

Since the first week of the outbreak of the war, the Credit Risk Department, in cooperation with all relevant departments, has been assessing the credit portfolio and determining its vulnerability to the repercussions of the war, noting that this assessment is carried out periodically and continuously to avoid any possible negative developments that may materially affect the quality and status of the credit portfolio. As a result of the unclear impact on Bank customers, a dynamic model was built based on a thoughtful methodology to maximize the rationality of data collection, whether at the level of individual customer assessment or the different segments and economic sectors affected, considering the distribution across different geographical areas.

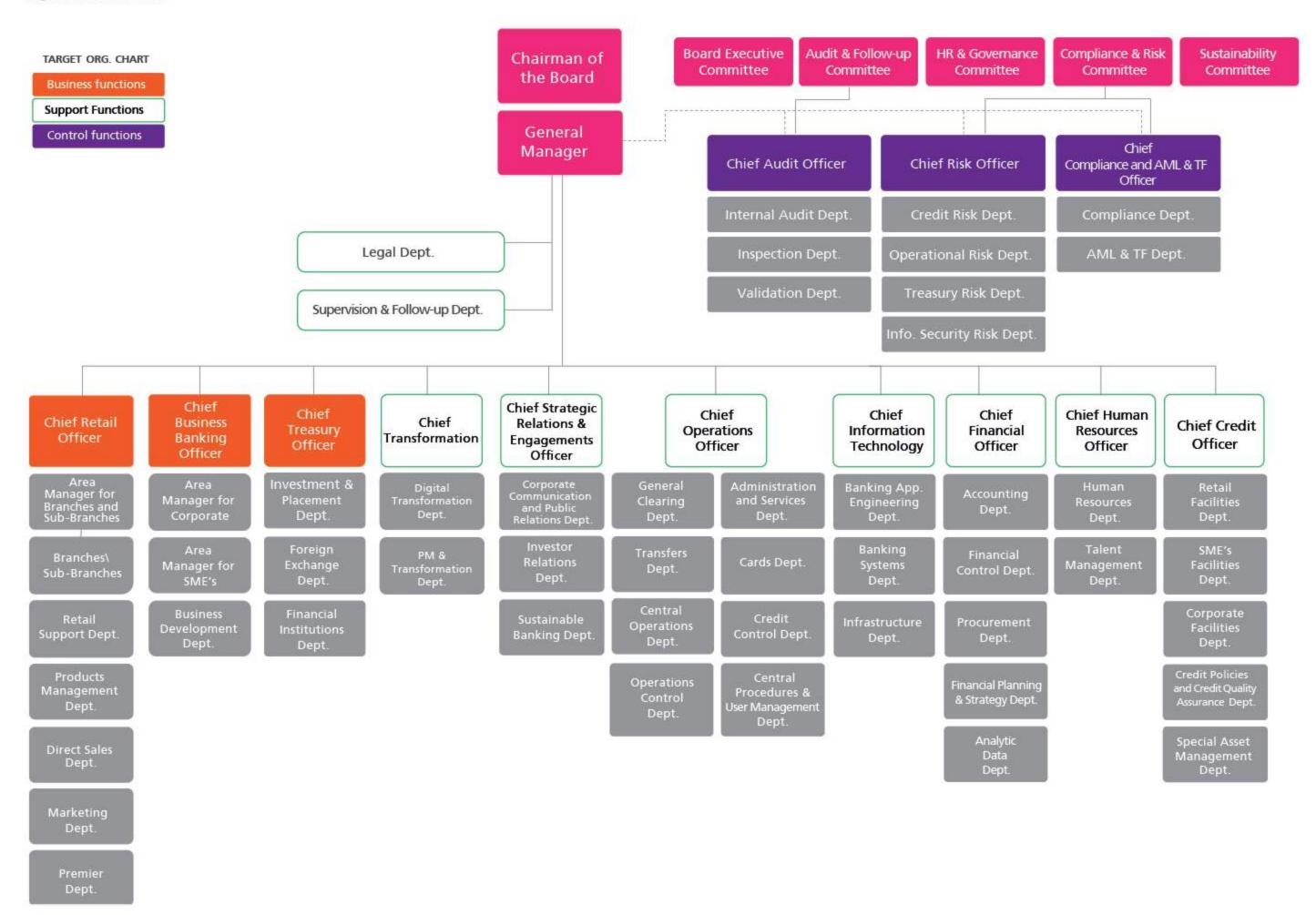
This methodology is based on analyzing quantitative and qualitative data to determine the risk levels of the credit portfolio and categorize them based on the degree of credit risk inherent in each segment, whether low, medium or high risk. The results of this assessment are used to design multiple critical stress tests to simulate different scenarios to measure their impact on the Bank's financial position and capital adequacy. This continuous assessment process serves as a compass for the Executive Management in taking appropriate decisions in terms of the adequacy of allocations, credit guidance and various precautionary measures to manage the portfolio, in addition to developing appropriate solutions to address the financing needs of customers in a logical manner, especially those affected or expected to be affected by the war and its aftermath.

#### Liquidity

Since the beginning of the war, the availability of liquidity was assessed at the Bank's level to meet customer needs, whether the need for cash in Gaza branches or withdrawals and transfers from the West Bank. Extreme stress tests were designed to assess the Bank's ability to withstand and absorb the effects of different scenarios for cash and non-cash liquidity as well as fixed assets. Daily monitoring of liquidity ratios, customer deposits by currency, region and segment, and the impact of currency exchange rates were intensified and compared to the pre-war situation, allowing for the swift detection of changes and avoiding liquidity risks.



#### Organizational structure



52 | Bank of Palestine | Together We Impact 53

Overview - Corporate Governance - Strategic Review - Operational Review - Bank of Palestine Group - Financial Statements

#### Anti-Money Laundering and Compliance Control

#### Anti-Money Laundering and Counter-Terrorism Financing Policy and Penalties

Protecting the Bank and its customers against risks forms an essential part of banking sustainability. Through its approved internal policies and procedures, Bank of Palestine strives to protect its services and products from being exploited in money laundering and terrorism financing operations or activities. These policies and procedures are updated and developed annually and upon need, to comply with local control requirements and international recommendations, such as: FATF 40, Basel Guidelines for Anti-Money Laundering and Counter-Terrorism Financing, Wolfsburg Principles and other leading AML and CTF practices, stemming from the Bank's commitment to the Palestinian AML and CTF law and its instructions, and relevant international standards and recommendations, including the application of Know Your Customer (KYC) policy and Customer Due Diligence (CDD).

### Accordingly:

- . The Bank shall not open any accounts or deal with anonymous customers or those who hold fictitious names.
- The Bank shall not keep or open accounts from transient individuals.
- . The Bank shall not maintain or deal with shadow banks and organizations.
- The Bank shall not open accounts or conduct banking transactions for black-listed customers.
- The Bank shall conduct regular inspection of customer accounts to ensure that none are blacklisted.
- . That Bank shall not deal with customers involved in the following activities:
- Illegal manufacturing and trading with weapons, arms and munitions.
- · Human trafficking
- · Adult entertainment industry (pornography)
- · Internet gambling
- Intentional or willful violations of the laws, regulations or policies relating to financial crime and/or fraud.
- · Repeated, unintended or accidental violations of the law, regulations or policies related to financial crime and/or fraud.
- Misuse of accounts for Anti-Money Laundering, Counter-Terrorism Financing or fraud operations.
- · Facilitating commercial activities that can be construed as a tax offense
- · Refusal to provide sufficient information or documents requested by the Bank.
- · Bribery and corruption.
- The Bank shall identify natural and legal customers and the real beneficiary, verify their identities through documents or data during
  and after opening the account, verify the validity or sufficiency of information related to the customer's identity and persons suspected
  of money laundering and terrorism financing.
- The Bank shall identify and collect information about the purpose of current and expected transactions on account, and the intended nature of the business relationship by using the account opening form that is designed in accordance with the Know Your Customer policy, the Bank's policy and the instructions of the Palestine Monetary Authority, in addition to the forms designated for all types of operations that are carried out on customer accounts (deposits, withdrawals, transfers, etc.)
- The Bank shall identify and evaluate risks at the level of customers and accounts and address them in accordance with the customer
  classification policy, based on the degree of the risk, account type, customer trends and nature of activities on account and the
  countries he/she deals with. Special attention is given to high risk customers by requesting sources of income and wealth, residency,
  and administrative approvals, depending on the risk level.
- The Bank shall issue instructions, explanations and clarifications about work mechanisms in order to implement the Know Your
   Customer policy and the requirements necessary for opening accounts, and for every process or relationship arising with customers.
- The Bank shall apply the Know Your Customer policy standards and practice due diligence on cross-border relationships with correspondent banks. This is done by collecting information about these banks, assessing the reputation of the receiving institution

Overview - Corporate Governance - Strategic Review - Operational Review - Bank of Palestine Group - Financial Statements

and the nature of the supervision it is subject to, obtaining approval from senior management before establishing the relationship with the receiving institution and eval

- · The Bank shall maintain customer records and documents in accordance with the legal period stipulated in the law and instructions.
- The Bank shall refrain from executing suspicious financial transactions, which include money laundering or terrorism financing, or any
  of the predicate crimes, and shall notify the Financial Follow Up Unit immediately.
- The Bank shall promptly submit suspicious reports in the instance of reasonable grounds to suspect that the funds constitute criminal
  proceeds, or if it has knowledge of an incident or activity that may be indicative of a money laundering or terrorism financing crime or
  any of the predicate crimes.
- The Bank shall implement trainings courses and discussion sessions on the standards, indicators and activities of anti-money laundering and counter-terrorism financing, especially to new recruits.
- The Bank shall regularly disseminate instructions and circulars issued by control authorities to departments and branches as soon as
  they are received, and shall issue the necessary explanations and clarifications accordingly.
- The Bank shall take into account the independence of the Anti-Money Laundering Department, so that the unit reports directly to
  the BOD Audit and Review Committee. The Department independently monitors compliance, internal audit and risk management, and
  it is subject to internal auditing in a manner that does not conflict with the confidentiality of information related to suspicious reports.

#### Developments

Stemming from its belief in the importance of maintaining a deterrent control environmental for money launderers, and out of its concern for customer deposits and the expectations of regulatory and international authorities, investors and correspondent banks around the world, and the sustainability of services provided, Bank of Palestine developed the following aspects to keep pace with international best practices, as endorsed by the best external audit firms:

- · Customer risk calculation policy, in accordance with the best international practices.
- A methodology for calculating financial crime risks at the institutional level for all Bank products, services and channels, and mechanisms for calculating inherent and residual risks.
- · Work procedures for reporting suspicious warnings, in line with international practices.
- · Procedures for examining sanctions and blacklist (bans), in line with international practices.
- Procedures for examining financial transactions and monitoring money laundering and terrorism financing transactions and patterns,
   in addition to developing control scenarios to include globally used money laundering and terrorism financing patterns.
- Account opening procedures, aligned with the risk-based approach.
- · A banking system consistent with the risk-based approach.

#### Compliance and Anti-Money Laundering

- Protecting the Bank for the sustainability of its services requires a monitoring that ensures compliance with the instructions issued by regulators, as well as addressing customer and employee complaints in a professional and independent manner. Therefore, the Bank adopts an effective system to identify and manage compliance needs for the various regulatory requirements.
- Proactively managing compliance risks, and fully committing to the implementation of banking activities in accordance with all applicable laws and regulations in Palestine.
- The Bank shall fully comply with prohibiting itself from being involved with any illegal activity by setting policies to combat financial crimes, money laundering and terrorism financing. It also adopts a Know Your Customer policy through which it complies with all legal requirements related to due diligence and on an ongoing basis, to identify the true identity and the true beneficiary of bank customers, verify the names of customers against the list of prohibited persons, and report unusual activities that may threaten the environment and society, especially money laundering crimes that threaten the security and safety of society. Environmental crimes and the resulting financial proceeds are considered predicate crimes whose financial proceeds are criminalized by Palestinian law, and the Bank shall report all financial proceeds resulting from predicate crimes.
- . The Compliance and Anti-Money Laundering departments shall submit a report, at least a semi-annually, to the BOD Compliance and

Risk Committee that includes an evaluation of the Bank's procedures, based on the control instructions and an assessment of the degree of compliance, in addition to the measures adopted to reduce uncovered risks.

- . The Bank shall provide training programs on best practices for combating money laundering and terrorism financing and complying with sanctions, due to the impact of such programs on business sustainability and continuity, protecting the interests of stakeholders and shareholders from crime risks, and preserving the Bank's reputation from engaging in any suspicious activities.
- · The Anti-Money Laundering and Counter Terrorism Financing Department shall focus on managing exposure to money laundering and terrorism financing risks and protecting assets, by assessing the inherent future and potential risks of exposing the Bank's products, services and channels to money laundering and terrorism financing risks. The Department shall also build a plan to calculate the residual risks and reduce their threat to a minimum, in order to ensure the achievement of the Bank's strategic objectives and the protection of stakeholders.
- . The Bank shall build an action plan to attract all segments of society to enhance the concept of financial inclusion, which contributes to the future stability of the economy in general. This is done by encouraging marginalized groups and low-income individuals to open accounts, have access to financial services and facilitate work procedures, in a manner that serves the account-opening process for these groups, while adopting the risk-based approach. This ensures financial stability and does not terminate the business relationship with customers without understanding customer risks or the Bank's risk appetite.
- · The Compliance Control Department handles customer complaints and protects their interests, as customer complaints are studied and addressed in the proper manner and to the satisfaction of the customer, with exposing the Bank to any risks. This permits the public to file complaints to a body independent from the Executive Management, conduct follow-up to take the necessary corrective measures and ensure appropriate handling of complaints. The advantage of these complaints is that they improve the quality of services and products, the methods of delivering them and their relevant work procedures.
- · Through an internal committee, the Bank shall be committed to following up on internal reports submitted by Bank employees about violations they witness, without exposing them or their jobs to any danger, thus preserving the internal environment and sparing it any violations that expose the Bank to risks. The Bank shall also develop preventive methods and procedures to confront the risks of fraud, violations or any suspicious operations.
- · Policies and procedures shall be constantly updated to ensure their alignment and compatibility with the developments that arise through the instructions and circulars issued by the regulatory authorities.
- Awareness messages shall be regularly published about the various risks based on the reality of daily work, in order to keep employees informed of the risks that the Bank may be exposed to.

#### Regulatory Bodies



#### **Disclosures**

# Senior Executive Management Salaries and

The salaries and bonuses for the Senior Executive Management amounted to \$5,376,210.

### Travel Expenses and Seminars for Senior **Executive Management**

The travel expenses and seminars for the Executive Management during 2023 amounted to \$246.162.

### Loans Granted to Senior Executive Management

The total loans granted to the Senior Executive Management during 2023 amounted to \$4,800,714.

#### Proposed Remuneration to Board of Directors

Proposed Board of Directors remuneration based on profits during 2023 is \$406,980.

#### Dependence on Key Suppliers and Customers

No specific local or international suppliers or customers representing 10% or more of total purchases and/or sales.

#### Privileges

There are no governmental protections or privileges enjoyed by the company or any of its products under laws and regulations or otherwise. There are no patents or franchises held by the company.

#### Non-Recurring Operations

The Bank's audited financial statements include all disclosures related to any realized or expected financial impact of non-recurring operations that occurred during the fiscal year, and that do not form part of the company's principal activities, considering the determinants of recent developments.

#### Legal Procedures

As of 31 December 2023, and 2022, the number of cases against the Bank and its subsidiaries was (200) and (244), respectively, within the Bank's normal course of business. The value of the cases amounted to USD 65,374,211 and USD 67,518,916 as of 31 December 2023 and 2022, respectively, and the Bank's management and lawyers estimate that the Bank will not incur any liabilities for these cases except for what has been allocated to them.

#### **Decisions with Material Impact**

Israeli military decisions are one of the main obstacles

in managing the Bank's operations, especially the siege imposed on the Gaza Strip and the military checkpoints that cut off the West Bank. However, Bank of Palestine was able to adapt to these decisions. Bank of Palestine's possession of the largest banking network in the Palestinian territories has enabled it to manage and sustain its operations under these circumstances.

#### Control Over the Company

There are no entities that directly or indirectly control the company.

#### **Board Activities during 2023**

During 2023, the BoD held nine sessions to exercise the functions assigned to it as stipulated in the Government Code and the Bank's Bylaws.

#### Matters Put to Vote by Shareholders

No matters were raised or put to vote by any of the shareholders during 2023.

#### **Preliminary Financial Statements**

There is no difference between the previously disclosed preliminary financial statements and the final financial statements.

#### Auditors

The 2023 financial statements were audited by Ernst and Young.

#### Information Delivery Mechanism

The Annual Report will be sent electronically to all shareholders at their registered addresses along with the invitation card for the General Assembly meeting, and the report will be available for viewing at all our branches and on the Bank's website.

#### Investor Relations and Shareholders' Information

# Strengthening Shareholder Communications Amid **Humanitarian and Economic** Crises

Bank of Palestine places the trust of its shareholders at the forefront of its priorities. Over the years, this commitment to mutual trust has driven our growth and sustainable development, helping us navigate various



challenges, including the recent war on Gaza, which has significantly impacted all aspects of life. Despite these exceptional circumstances, our shareholders' confidence in our performance and crisis management strategies has been reinforced on three fronts:

#### Innovative Digital Banking Solutions

We developed advanced digital banking services, ensuring the continuous provision of essential financial services to our customers in Gaza during the war. This included regular replenishment of ATMs, branch operations during the truce, and point-of-sale services. The Bank has continued servicing it's clients amid the war and ensured to provide the needed products and services to international relief organizations, who also benefited from these solutions.

#### Enhanced Shareholder Communication

Our proactive communication with shareholders has bolstered their confidence and motivated their continued moral support and investment in BOP. We maintained regular contact with them, providing them reassurance about the Bank's status and updates on business continuity, financial resilience, and our social responsibility efforts during the war.

#### Comprehensive Social Responsibility Programs

Our social responsibility initiatives target health, education, the environment, entrepreneurship, and technology sectors. Under a sustainability framework focused on Society, Environment, and Governance, we balance social investment with financial returns, preserving the rights of shareholders and stakeholders. In response to the recent war in Gaza, we launched a relief bridge initiative, providing donations to local and international non-profit organizations to provide people with basic needs during the compelling war conditions.

#### Communicating with and Updating Shareholders

The Bank's Investor Relations team is dedicated to maintaining constant communication with shareholders and investors, ensuring they are informed about important developments, particularly during the exceptional circumstances in Palestine. Shareholders and investors receive regular updates on the Bank's activities, events, financial and non-financial achievements, and measures taken to address challenges, highlighting the Bank's strength and resilience. Bank of Palestine has consistently navigated crises successfully, most recently demonstrated by passing several credit and liquidity stress test scenarios.

To reach all shareholders and investors, the team employs various communication methods, including:

- · Disseminating press releases and news via email.
- · Publishing announcements on local, Arab, and international news websites.
- Sharing information through the Bank's social media platforms such as LinkedIn and Facebook.
- Direct communication with shareholders via video conferencing, especially during challenging times.

#### Investor Relations and Shareholders' Information

Additionally, the content of the Bank's website has been enhanced to include key information for shareholders and investors, such as stock performance, press releases, financial disclosures, investor presentations, and annual reports.


#### **Investor Relations Strategy**

Our investor relations strategy is grounded in best practices for shareholder relationship management, emphasizing transparency, disclosure, and comprehensive reporting of the Bank's financial results to all stakeholders. This strategy also aims to enhance our shareholder base by attracting strategic and impact investors, who add value to the Bank and promotes sustainability.

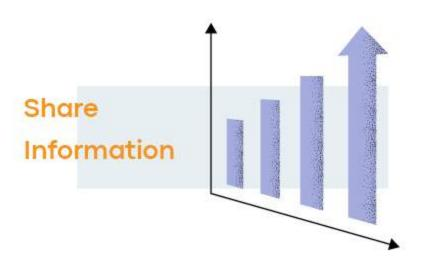
Investor Relations play a crucial role in upholding the Bank's strategies in sustainability and governance principles, implementing environmental, social, and governance (ESG) standards, building trust and transparency, engaging all stakeholders, including employees, customers, shareholders, partners, and investors, and positively impacting society and the environment.

Aligned with these objectives and it's support to enhance capital solvency and capability to finance small and medium-sized enterprises (SMEs), the Investor Relations team has engaged with international development institutions. Key achievements include signing an agreement with the Japan International Cooperation Agency (JICA) to invest USD 30 million in the Bank's Additional Tier 1 Capital and finalizing a USD 30 million subordinated loan agreement with the Arab Fund for Economic and Social Development in Kuwait. The team continues to liaise with financial and development institutions to create and offer programs that align with the Bank's needs, supporting it's growth strategy, SME financing, and boosting the overall Palestinian economy.





#### Investor Relations and Shareholders' Information



	Financial data and Events Calendar for 2023/2024	
15/05/2023	Announcing the financial results for the first quarter of 2023	
16/10/2023	Announcing the financial results for the first half of 2023 after PMA approval	
17/12/2023	Announcing the financial results for the third quarter of the year 2023	
14/03/2024	Announcing the preliminary financial results for the year 2023	
30/05/2024	Ordinary and Extraordinary General Assembly Meeting	

### Bank of Palestine Share information

Listing Date	22/09/2005	
Exchange	Palestine Stock Exchange	
Symbol	BOP	
ISIN	PS1004112600	
Number of shares issued	230,677,334 shares	
Par Value per share	\$1	
Closing price as on December 31, 2023	\$1.80	
Free Float as of 31/12/2023	78.09%	

# Ownership of Major shareholders, Board Members, Executive Management and their relatives

Major Shareholders above 5% or more							
	1	2022	20	23			
Name	Number of Shares	Percentage of Shares	Number of Shares	Percentage of Shares			
Al Muhalab Kuwaiti Real Estate Company	16,832,186	7.52 %	18,135,339	7.86 %			

			2022	2023		
Nationality	Members of the Board of Directors	Number of Shares	Percentage of Shares	Number of Shares	Percentage of Shares	
Palestinian	Hashim Shawa - Chairman	8,984,233	4.01 %	9,350,000	4.05 %	
Kuwaiti	Al Muhalab Kuwaiti Real Estate Company	16,832,186	7.52 %	18,135,339	7.86 %	
Palestinian	Arab Palestinian Investment Company (APIC)	9,042,331	4.04 %	10,019,873	4.34 %	
Palestinian	Maha Awad	127,416	0.06 %	141,238	0.06 %	
Palestinian	Tafeeda Jarbawi	286,000	0.13 %	412,000	0.18 %	
Palestinian	Lana Abu Hijleh	63,592	0.03 %	65,499	0.03 %	
Palestinian	Emad Eric Shehadeh	565,000	0.25 %	670,838	0.29 %	
Palestinian	Tewfic Issa Habesch	97,485	0.04 %	101,409	0.04 %	
Palestinian	Lama Walid Kanaan	16,000	0.01 %	16,480	0.01 %	
Palestinian	Linda Abdel-Karim Tarazi	16,000	0.01 %	16,480	0.01 %	
British	Adel Awni Dajani	16,000	0.01 %	16,480	0.01 %	

		2022	2023
Nationality	Name	Number of Shares	Number of Shares
Palestinian	Huda Hani Shawa	6,123,608	6,307,316
Palestinian	Dina Hani Shawa	2,185,575	2,221,142
Palestinian	Linda Patrick Shawa	1,612,070	1,660,432
Swiss	Bernardita Vigano Shawa	161,602	200,037
Kuwaiti	Nabil Hani Qaddoumi	3,429,636	3,532,525
Cuwaiti	Yasmine Nabil Qaddoumi	1,504,838	1,652,983
Kuwaiti	Laila Nabil Qaddoumi	1,615,679	1,664,149
Palestinian	Omar Bahaa Al-Din Baheig	79,766	112,158
Palestinian	Ali Basam Jarbawi	450,000	515,000
Palestinian	Basam Ali Jarbawi	42,000	59,291
Palestinian	Suad Ali Jarbawi	225,000	231,750
Palestinian	Claudette Habesch	128,345	132,195
Palestinian	Nathalie Tewfic Habesch	2,632	2,710

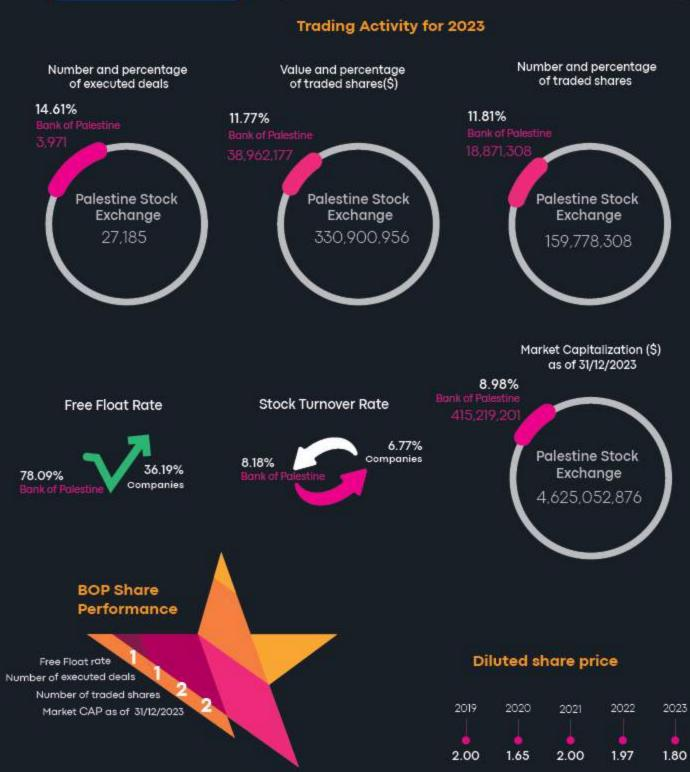
			27700	1-000
			2022	2023
Citizenship	Name	Position	Number of Shares	Number of Share
Palestinian	Mahmoud Maher Shawa	CEO	11,537	11,883
Palestinian	Sakhr R. D. Nammari	Chief Financial Officer	2,575	2,652
Palestinian	Kamel Aref Kamel Husseini	Chief Strategic Relations & Engagements Officer	21,484	23,252
Palestinian	Najeeb J. N. Yaser	Chief Audit Officer	25,000	30,000
Palestinian	Yazan Hani Al Masri	Chief Treasury Officer	0	10,000
Palestinian	Naser Mohamad Rushdi Bakir	Chief Business Banking Officer	19,999	20,598
Palestinian	Randa Saliba Abdullah	Chief Human Resources Officer	3,331	3,430
Palestinian	Amal Patricia" Masis"	Chief Risk Officer	5,316	5,475
Palestinian	Hanna B. G. Sahhar	Chief Credit Officer	10,985	11,314
Palestinian	Musa M. M. Shamieh	Chief Operations Officer	18,380	18,931
Palestinian	Suliman M. S. Naser	Chief Compliance and AML/CFT Officer	12.280	14.000

#### Bank Capital Development during 2022-2023

Type of Corporate Action (C.A)	Announcement Date	Dividend Payment Date	Outstanding shares before .C.A	No. Of New Shares	Outstanding Shares after C.A.	% of Dividends
Stock Dividends	05/04/2023	04/05/2023	223,958,577	6,718,757	230,677,334	3%
Stock Dividends	19/04/2022	21/04/2022	217,433,527	6,525,050	223,958,577	3%

# Number of shareholders and percentage of their shareholding by nationality and sector as at the end of 2023

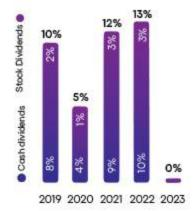




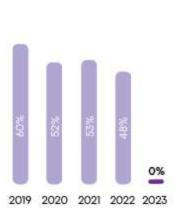
66.9% Local

#### Investor Relations and Shareholders' Information

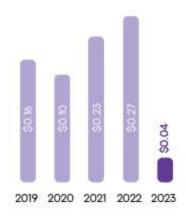
### Dividends distribution and their percentages of the Bank's capital



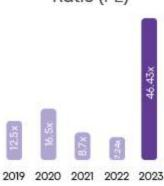
# Payout Ratio



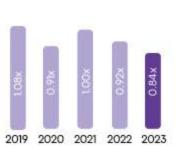
# **Earnings Per Share**



### Price to Earnings \* Ratio (PE)



Price to Book Value Ratio (P/BV)



# AGM / EGM Agenda



### Ordinary Meeting Agenda and recommendations of Board of Directors:

- · Presenting, discussing and approving the Board of Directors' Report.
- Presenting the external auditor's report, discussing and endorsing the financial statements of the company for the financial year ended on 31/12/2023.
- Absolving the Chairman and Members of the Board of Directors from liability for the financial year ended on 31/12/2023.
- Appointing an external auditor for the financial year 2024 and appropriating their fees or authorizing the board to do so.
- Approving the remuneration and recommendation of the Board of Directors to pay a bonus for the members
  of the Board of Directors for the year 2023.

#### Extraordinary Meeting Agenda and recommendations of Board of Directors:


- Approving the amendments to the Memorandum of Association and the Articles of Association in compliance with the Companies Law by Decree No 42 for the year 2021 and authorizing the Chairman of the board of Directors to sign them.
- Confirming the EGM's approved resolution resolved in 2023 which provides that: "Delegating the Board of
  Directors to increase the Bank's capital by a ceiling of USD\$50 million to become USD\$ 300 million instead
  of USD\$250 million and authorizing the Board of Directors to decide on the appropriate tools and take the
  decision on how and when to achieve the capital increase and decide on all stages thereto."

66 Bank of Palestine Arrus Report 2023

<sup>\*</sup>The bank recorded extra credit impairment provisions to cushion against any risk associated with the war on Gaza, which resulted in a decrease in net profit for the year 2023.

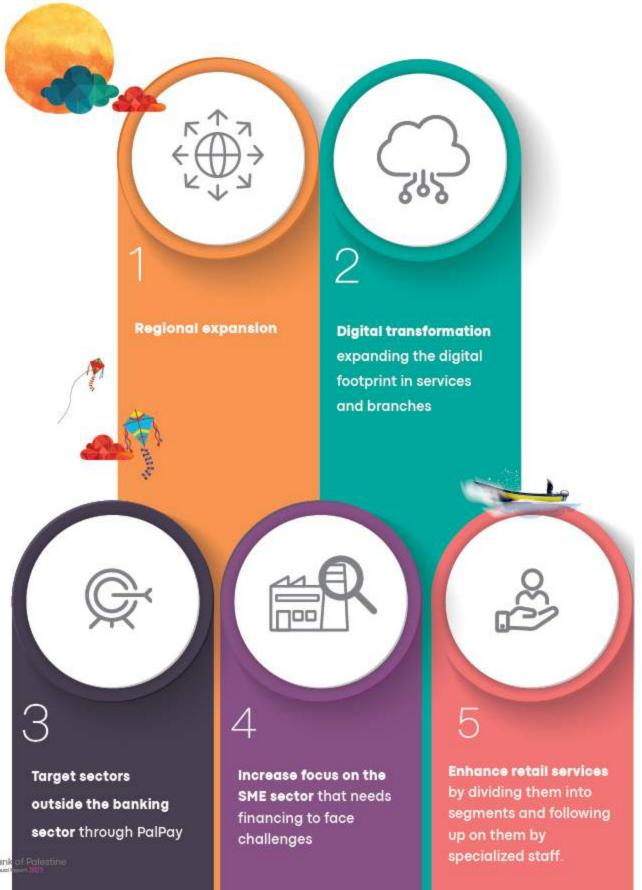



- 68. The Bank's Five-Year Strategic Plan
- 70. Customer Service
- 72. Our Approach to Sustainability
- 80. Our Digital Strategy
- 82. Our Investors & Partners
- 84. Strategic Relations and Engagements



# The Bank's Five-Year Strategy

The Bank completed its Five-Year Strategy, which involved the following pillars:





### **Customer Service**

### **Products and Services**

The Treasury Department is dedicated to meeting the diverse needs of customers by offering distinctive and integrated services tailored to those needs, while also ensuring customers are well-informed about these services. Throughout 2023, the Treasury Department provided exceptional services and educated customers about its offerings through social media, radio broadcasts, and economic bulletins.

Key services of the Treasury Department include competitive foreign exchange rates, which saw a significant rise in profits in 2023. Bank of Palestine has taken a leading position in the Palestinian banking sector in terms of trading volume, market share, and digital transformation.

Bank of Palestine has maintained its leadership in change management and continuous development within the Treasury Department, focusing on building comprehensive and sustainable products that adhere to international standards. This aligns with the Board of Directors' vision and meets the aspirations of shareholders and customers.

By integrating a digital transformation strategy into all banking operations, the Treasury Department has introduced competitive rates on the Bank-e app. This service, available 24/7 with simple steps, has seen remarkable demand from customers who can now execute transactions through the app without needing to visit branches.

In terms of foreign investments, the Treasury Department achieved excellent returns by adopting a diversified investment policy with a broad geographical distribution. The Department balanced profits and risks effectively and is in the process of establishing sustainable deposits with international banks.

Throughout 2023, the Financial Institutions Department, serving as the liaison between the Bank's internal operations and external banks, built new relationships with several international banks within its global correspondent network. These efforts have enhanced the Bank's global presence, aligned it with global best practices, and resulted in several awards from international banks for excellence in treasury management and financial transactions.

### Sustainability and Green Bonds

The Treasury Department is committed to making a positive impact on social and humanitarian levels, contributing to the foundations of an effective and inclusive society. In line with this commitment, the Department adheres to sustainability principles and practices. To invest in environmentally friendly projects, we have significantly reduced paper usage by transitioning to electronic functions and have incorporated green bonds into our investment portfolio.

### **Custodian Bank Services**

Bank of Palestine is licensed by the Palestinian Capital Market Authority and the Palestine Exchange to act as a custodian for both local and foreign investors in Palestine. Key services provided include protecting investors and meeting their needs with necessary tools, wherever they are located, receiving dividends due on customer securities, organizing and maintaining accurate customer records, handling the sale and purchase of securities on behalf of customers, including receiving sale proceeds and paying for purchased securities, sending periodic reports to customers with detailed information about their portfolios and cash accounts, informing customers about actions taken by securities issuers related to interest, dividends, and equity rights, attending company general assemblies on behalf of customers and participating in the voting process, and updating customers about new company procedures. The Treasury Department continues to achieve high performance levels, serving customers and the Palestinian community, and maintaining the Bank's leading position in the Palestinian banking sector. This supports our efforts to achieve comprehensive sustainable development goals.

### **Operations Management**

The Operations Department continued to implement the Bank's strategy to achieve digital banking transformation and provide the finest digital banking services that meet the needs of customers faster, easier and with high accuracy. It developed a strategic plan in collaboration with the various Bank departments, which aims to develop and re-engineer processes and complete the centralization of all operations in the branches. Key milestones for 2023 include the following:

- · Improved check clearing processes, which contributed to enhancing the quality of customer service, thus saving time and effort, reducing the number of employees, and minimizing operational risks. The results of the project will be visible
- Enhanced outgoing transfer processes and mechanisms for issuing them by branches and/or directly by customers, thus saving time and effort, reduce the number of employees, and improve the quality of service provided to customers. The results of the project will be visible in 2024.
- Developed and re-engineered several work procedures to improve the quality of service provided to customers.
- · The completion of the electronic archiving project and the construction of a centralized archive headquarters, which included archiving the forms and documents of all branches electronically and effectively, contributing significantly to the preservation of documents in a safer and less risky manner.



### Sustainability at Bank of Palestine

Bank of Palestine has emerged as a leader in sustainability practices within the Palestinian banking sector. Our focus is on promoting sustainability principles across economic, social, and governance aspects, adopting a comprehensive strategy that underscores our commitment to transparency in all sustainability-related criteria and indicators.

Aligned with our values and vision for sustainability, we integrate sustainability approaches into all operations. We direct our core business activities towards achieving sustainable economic development by offering world-class banking products and services. Our commitment to innovation ensures that our products and services are accessible to marginalized and vulnerable groups, particularly women, youth, and those in remote areas, enabling these segments to benefit from our comprehensive range of services.

Our comprehensive sustainability strategy is developed in line with global standards and principles, reflecting our dedication to creating shared value that integrates the main pillars of sustainability: Governance, Environment, and Society.



### The Pillars of Sustainability at Bank of Palestine

Our Sustainability Strategy is based on the following five pillars:

- 1. Sustainability governance within the Bank.
- 2. Creating shared value.
- Environmental stewardship and responsibility.
- 4. Human resource management.
- Social investments.

### Our Approach to Sustainability

### **Sustainability Governance**

Bank of Palestine is committed to institutionalizing and mainstreaming sustainability principles across all its buildings and operations, and has taken several steps and actions to promote sustainability, including:

Steps to enhance the Bank's sustainability approach:

1. Board-Level Sustainability Committee:

Establishment of a Sustainable banking Department.

- 2. Release the first sustainability report according to the Global Reporting Initiative (GRI) standards.
- 3. Develop a comprehensive sustainability strategy.
- 4. Monitor the Bank's environmental performance.
- 5. Stakeholders engagement.

### Stakeholder Engagement

Bank of Palestine focused on engaging stakeholders in developing its sustainability strategy to improve its sustainability performance in line with their aspirations.

## partners

### **Environmental Sustainability**

Bank of Palestine paid close attention to the environmental aspect, considering it is an important pillar of sustainability. The Bank promoted environmental sustainability by preserving natural resources and reducing their depletion by minimizing the solid waste generated by the Bank's various internal operations. It also endeavors to monitor and disclose its environmental footprint through sustainability report's in accordance with the Global Reporting Initiative (GRI) standards.

Stemming from its belief in achieving sustainability principles internally and externally, the Bank is in the process of developing an environmental and social system (ESMS) to monitor the environmental impact of its portfolio and track the environmental and social impact of the various loans and facilities granted.

In a related context, the Bank has taken several internal and external steps and initiatives to enhance environmental sustainability, including:

- 1. Holding the first conference on the risks of climate change and the role of the financial sector in reducing them.
- 2. Becoming a member in international organizations related to sustainable finance, such as the United National Environment Programme Finance Initiative (UNEP FI).
- 3. Implementing recycling projects (paper recycling, e-waste, and billboards).
- 4. Donating fixed assets.
- 5. Reduce the use of plastic consumption in the Bank.
- 6. Support several environmental initiatives in cooperation with various partners.
- 7. Focus on investment in green and renewable energy projects.

### Social Sustainability

In 2023, Bank of Palestine sustained its commitment to economic and social progress by allocating a portion of its annual profits to support developmental projects and initiatives, as part of its Corporate Social Responsibility. Upholding values of governance, transparency, and sustainable community impact, the Bank partnered with local and international organizations to bolster various sectors, with a primary focus on education, environmental protection, entrepreneurship, culture, sports, and predominantly, humanitarian and health initiatives.

With the aim of reaching all segments of society, including women, children, youth, and persons with disabilities, the Bank is dedicated to promoting financial inclusion. Our initiatives span across all Palestinian governorates, underscoring our dedication as a financial instit and development.

Humanitarian Interventions 47% Health 42% Share of cont 2EV Education and Entrepreneurship 4% The Environment 4% Culture and the Arts 1% Sports 1% Economic Development and Empowerment 1%

### **Humanitarian Interventions**

The humanitarian interventions sector received the largest share of Bank of Palestine's CSR interventions, which were implemented inside and outside the country. Several programs, projects and partnerships were established with charitable and community organizations providing care for orphans, children, persons with disabilities and social cases:

- Providing food aid to 17,450 beneficiaries during the month of Ramadan in partnership with the World Food Programme.
- Providing humanitarian and relief aid to our people in the Gaza Strip, including:
- Food parcels and potable water to 40,000 displaced persons.
- Winter clothing to 6,000 displaced persons.
- Financial assistance to 386 beneficiaries who receive healthcare at hospitals in the West Bank, Jerusalem and Jordan.
- Hot meals to 19,000 beneficiaries.
- 600 health packages to displaced persons.
- Entertainment activities and psychological support for 7,000 women and children in shelters.

### Additional Partnerships

- Support for earthquake victims in Syria and Turkey.
- · Support for tornado victims in Libya.

### Key Partners in Humanitarian Interventions

- The World Food Programme (WFP)
- · The Welfare Association Al Taawon
- Global Communities
- The Palestinian Red Crescent Society
- · Nafs for Empowerment





Relief interventions in the Gaza Strip until the end of 2023

567.000 324.884 Food parcels Hot meals

Winter clothing

150.000

50,000

support sessions for

10,000

38,225 lealth packages

Total 1,140,109 USD

### Health

The Bank recognizes the importance of the health sector in sustaining the lives of citizens. During 2023, the Bank continued to support this sector through the provision of healthcare and medical services that will ensure a decent life for the Palestinian

- · Donating medical equipment to several health centers and hospitals in various cities in the West Bank.
- Providing medical equipment for the Palestine Diabetic Foot Center in Gaza City.

### Key Partners in the Health Sector

- Augusta Victoria Hospital
- The Palestine Diabetic Foot Center



### **Education and Entrepreneurship**

Education is the real wealth for Palestine and its youth for building a prosperous future, and Bank of Palestine believes that investment in education is considered the first step towards building a sustainable economy for the Palestinian society.

- The Bank provided support for the 12th Model United Nations Conference, in which 462 students participated.
- · Stemming from its belief in the importance of providing students a rich educational and training experience, the Bank provided support for the YouthCode educational program, which featured the participation of 50 students.
- · For the 8th year in a row, the Bank continued to support the Wajd program for orphans of the 2014 war. So far, 1,305 individuals benefited from educational services, 148 individuals were enrolled in higher education institutions, 20 youth joined the vocational training program, 78 job opportunities were provided, and 134 individuals benefited from medical and health services.
- The Bank provided support for the graduation ceremony of the sixth cohort of Al Israr School at the August Victoria Hospital and honored 27 students.

### Additional Partnerships

- Support for the doctorate grant program with the Arab American University.
- Support for the activities of Injaz during 2023.
- Support for the Hand in Hand workshop to provide student grants at Birzeit University.

### Key Partners in the Education and Entrepreneurship Sector

- 1. Amideast
- 2. The Arab American University
- 3. Friends of Birzeit University
- 4. Injaz Palestine
- 5. Ramallah Friends School







### The Environment

During 2023, Bank of Palestine continued its support for environmental projects and initiatives in various sectors and governorates across Palestine to promote the preservation and sustainability of natural resources. The Bank also implemented eco-friendly practices internally, including the recycling of paper and billboards. These initiatives stem from the Bank's efforts to reduce it's environmental footprint and raise the awareness of its employees about the importance of protecting the environment.

- During the 9th Palestine International Marathon, the Bank launched a campaign entitled "Plant for the Future of Palestine" with an aim to encourage planting trees, during which 1,500 trees were planted.
- Providing support for the Ecoseed Challenge and environmental awareness, which aims to find solutions for environmental problems
  in Palestine. The activity featured 42 participants who presented 17 environmental concepts and solutions.
- Support for the environmental camp "Zero Waste", which aims to raise environmental awareness, featuring the participation of 30 beneficiaries.
- The Bank supported the Climate Change Hackathon, which featured the participation of 80 youths, with an aim to encourage them to
  come up with innovative and creative ideas that contribute to finding solutions for addressing and mitigating the impacts of climate
  change.
- The Bank supported 5 teachers from Palestine who participated in the Climate Change program at the Institute for Higher Education at Harvard University.
- In cooperation with Abdel Mohsin Qattan Foundation, Bank of Palestine supported environmental activities at the Qattan Center in Gaza.

### Additional Partnerships

- Support for the Ramallah Municipality environmental projects.
- · Creation of a pond aquaponics system at Ramallah Friends School.

### Key Partners in the Environmental Sector

- 1. The World Food Programme
- 2. Institute for Higher Education at Harvard University
- 3. Ramallah Municipality
- 4. Abdel Mohsin Oattan Foundation
- 5. The Palestinian Council for Green Buildings







### Culture and the Arts

The cultural sector plays an important role in the advancement and development of society, encouraging progress in various scientific, intellectual, and literary fields. This sector is considered one of the pillars of Palestinian identity and a form of interaction among the people to preserve the heritage of their ancestors.

- The Bank provided support for cultural activities at Riwaq Center for Architectural Conservation during 2023.
- Support for the Palestine International Book Fair 2023, which involved 390 publishing houses, included 70 events, and attracted 250,000 visitors.

### Additional Partnerships

- Support for the activities of the Palestinian Museum during 2023.
- Support for the activities of El Funoun Palestinian Popular Dance Troupe during 2023.
- Support for the activities of the French Institute in Gaza during 2023.

### Key Partners in the Culture and Arts Sector

- 1. The Ministry of Culture
- 2. El Funoun Palestinian Popular Dance Troupe
- 3. The French Institute
- 4. Riwag Center for Architectural Conservation
- 5. The Palestinian Museum

### Sports

The bank continued to provide its support and sponsorship for the sports sector, including federations and sporting events, due to the significant impact this sector has on the development of society and encouraging a healthy and active lifestyle.

- In line with its commitment to promoting a sports-oriented and healthy lifestyle within the community, the Bank sponsored the 9th Palestine International Marathon, organized in Bethlehem with the participation of 10,000 runners and international participants from 93 countries.
- To ensure the sustainability of water sports, Bank of Palestine supported the activities of the Palestinian Sailing and Rowing Federation in Gaza for the third consecutive year.
- The Bank supported the participation of the Palestinian Special Olympics in the Special Olympics World Games in Berlin, featuring 40 participants.
- To encourage sports, particularly among girls, and promote a healthy lifestyle, Bank of Palestine established a skating rink at the Inash Al Usra Association.

### Additional Partnerships

 The Bank supported sports activities of the Palestinian Paralympic Committee to encourage sports for persons with disabilities.

### Key Partners in the Sports Sector

- 1. The Higher Council for Youth and Sports
- 2. The Palestinian Sailing and Rowing Federation





### **Development and Economic Empowerment**

Persons with disabilities became a focal point in the Bank's strategy. The Bank supported activities aimed at encouraging this segment to participate actively in various social and economic sectors, contributing to local economic development and community growth.

- The Bank supported an agricultural training program for children with disabilities in partnership with the Yasmeen Charitable Society, featuring the participation of 50 students.
- The Bank supplied medical devices for providing physical and occupational therapy to persons with disabilities in partnership with the Early Intervention Association for Children with Disabilities.

### Key Partners in the Development and Economic Empowerment Sector

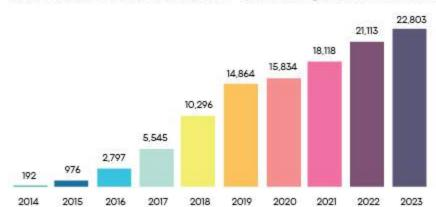
- 1. Yasmeen Charitable Society
- 2. Early Intervention Association for Children with Disabilities



### **Financial Inclusion**

Aligned with its commitment to sustainability, Bank of Palestine is dedicated to establishing the principle of financial inclusion through tailored programs aimed at diverse segments of society. These initiatives target women, youth, persons with disabilities, and small business owners. Leveraging partnerships with local and international institutions, the Bank has implemented a series of activities and training programs.

Since 2014, these efforts have benefited over 22,800 individuals through the organization of 1,235 events and meetings. In 2023 alone, 1,690 individuals participated in 80 events and meetings, highlighting the Bank's ongoing commitment to fostering financial inclusion and empowering communities.



From 2014 to 2023: 22,800 individuals - 1,235 Training sessions and Webinars

### Activities and Programs during 2023

The Bank continued to implement the "Meeting with Bank of Palestine" banking awareness program, organizing 47 banking awareness sessions attended by 1,084 participants, including 896 women and entrepreneurs, to help enhance their proper banking knowledge. During these sessions, the Bank ensured that the educational material and presentation style were tailored to the targeted audience financial needs.

In collaboration with the International Finance Corporation (IFC), the Businesswomen's Forum, and Ernst & Young, the seventh cohort of the Felestineya Mini-MBA business management program was launched, and the fifth and sixth cohorts were graduated in a grand ceremony. The program targeted a group of leading businesswomen from various economic sectors through intensive training workshops aimed at enhancing their skills and increasing their capabilities in business management and decision-making in various fields, including strategic and financial planning, marketing, and human resources management.

Since 2016 - 6 cohorts - 186 Leading female business - owner has graduated



In partnership with the European Bank for Reconstruction and Development (EBRD), a series of intensive online courses on financial management during crises were conducted, targeting 17 businesswomen. Additionally, courses on transitioning to digital technology were organized in two batches with 50 participants. Various training sessions were also held, including more than 15 training sessions, in collaboration with program partners such as the Ministry of National Economy, the Middle East Investment Initiative (MEII), and the "Mostadam" program.

### Special Training for Project Financial Crisis Management

In response to the current crisis affecting our country, which has had a direct negative impact on many small and medium-sized women-owned businesses, the Felestineya program, in collaboration with the global company Ernst & Young (E&Y), held a training workshop titled "Fiinancial Management in Times of Crisis," providing women entrepreneurs with a set of steps and solutions that can be adopted to overcome crises.

### Case Study

"Bank of Palestine - Felestineya Program, a holistic approach to financial inclusion for women in Palestine" is the title of a case study conducted by UN Women - Palestine in 2023, which addressed Bank of Palestine's internal and external practices towards women under the umbrella of the Felestineya Program.



### **Our Digital Strategy**

### Digital Transformation at Bank of Palestine

Bank of Palestine is realizing its digital vision by staying at the forefront of digital innovation to ensure the sustainability of its operations, particularly digital services. These services have become an integral part of modern banking, heavily relied upon by many of the Bank's customers, especially under the challenging circumstances and events endured by the Palestinian people.

Customers have increasingly relied on electronic services to conduct various financial transactions without needing to visit branches, including:

- 1. Adding beneficiaries on the Banki application to send them financial transfers.
- 2. Reactivating accounts.
- Monitoring loan repayments and card transactions through the Bank-e application, along with other services such as bill payments, checkbook requests, and balance recharges.

Given the increasing demand and reliance on digital services, the Digital Transformation Department is committed to continuously developing electronic services. This enhances the digital financial system at Bank of Palestine and contributes to providing distinguished electronic services that meet the diverse needs of customers easily and securely, no matter where they are, without the need to visit the Bank's branches.

### Achievements in Digital Transformation during 2023

In line with enhancing the Bank's digitization strategy and expanding the user base of electronic services, the contactless payment service Bank-e Pay was launched using Android smart devices. This service facilitates easy and secure payment and purchase transactions at stores, shops, and other places that accept contactless payments.

In addition to improving customer services, the digitization strategy supports the Bank's efforts to reduce the consumption of natural resources, contributing to environmental sustainability. Therefore, the Bank introduced a new channel for submitting complaints using a QR code, allowing customers to scan the code and submit a complaint or suggestion. These are automatically followed up by the relevant department within the Bank.

New versions of the Bank-e application were launched, featuring numerous updates and improvements, including a mechanism for logging into the Banki application using a personal ID number or account number. The application now sends an activation code directly when the app is deleted and reinstalled, eliminating the need to contact the Bank or visit one of its branches. The updates also include the ability to view details of current and completed loans and card facilities, and the customer's profile displaying their data.

The Apple Pay service was launched, enabling customers who own Apple devices to link Bank of Palestine Visa cards with the Apple Wallet available on their devices.

The SoftPOS application was launched, transforming smart devices into terminals for accepting various digital payments through cards, e-wallets, QR code payments, and other electronic payment methods using the NFC feature supported by smart devices. This service allows merchants to receive payments without using traditional point-of-sale devices, relying solely on their smartphones. This service also boasts high security for all payments through the security levels provided by Visa and Mastercard.







### 2023 Digital Indicators





The number of subscribers to the Bank-e service reached 478,000, with an annual growth rate of 29.8%

The number of users of the banking package reached 227,000, with an annual growth rate of 23.06%

Banking transactions through our channels totaled 6.03 million transactions, with a growth rate of 14.07%, valued at USD 2.77 billion, representing an annual growth rate of 34.59%

### **E-Commerce Payment Gateway**

Many features have been provided for the E-Commerce payment gateway, a service that facilitates business owners in collecting their sales and receiving funds on their business websites by accepting Visa and Mastercard payments.

### Features of Bank of Palestine's E-Commerce Payment Gateway

- High security using 3D Secure technology.
- · Acceptance of all local and international cards issued by Visa and Mastercard.
- Instant transaction reports through customer identification and direct tracking of their transactions via the system.
- Receiving funds in multiple currencies.
- · Easy technical integration with the E-Commerce gateway on the Bank's systems.
- Providing integration with popular e-commerce platforms such as WooCommerce, Magento, OpenCart, and others.



### Our Investors and Partners

For decades, Bank of Palestine has believed in the importance of building strong relationships with local, regional, and global development institutions. Over the past years, the Bank has entered into cooperation agreements with numerous entities, including the International Finance Corporation (IFC), the French Development Agency (AFD), the Arab Fund for Economic and Social Development, the KfW Development Bank, and the Islamic Development Bank (ISDB). In 2023, collaboration expanded with financial institutions dedicated to development, aligning with our Group's strategies in financial inclusion, sustainability, governance, digitization, and economic support.

In 2023, efforts were made to enhance and capitalize on these agreements by signing a partnership with the Japan International Cooperation Agency (JICA) and renewing agreements with European development banks to provide loans aimed at encouraging lending to small and medium-sized enterprises (SMEs), strengthening the Bank's financial resilience to face challenges, and allocating financial support to businesswomen in the West Bank and Gaza Strip. This contributes to achieving the United Nations Sustainable Development Goals (SDGs) in areas such as financial inclusion for women and youth, environmental protection, natural resource conservation, and economic growth.

- Signing an agreement with Proparco, the investment arm of the French Development Agency (AFD), with funding from the European Union. The agreement involves renewing support and financing for SMEs through the ARIZ MENA portfolio, valued at USD 2.9 million. This is the fifth contribution by the AFD through Proparco to this project, which aims to have a direct impact on economic and social development, empowering small, medium, and green enterprises and startups less than three years old to face challenges and remain resilient under the difficult circumstances in Palestine.
- Signing an agreement with the Japan International Cooperation Agency (JICA) to invest USD 30
  million in Bank of Palestine's Additional Tier 1 Capital base. This investment is the first of its kind
  implemented by JICA in Palestine and worldwide. It aims to enhance the Bank's financial resilience,
  enabling it to face challenges and increase its capacity to finance SMEs.
- Signing a subordinated loan agreement with the Arab Fund for Economic and Social Development to obtain a subordinated loan of USD 30 million to finance and support SMEs, contributing to advancing the Palestinian economy under the challenging conditions resulting from the war on Gaza.
- The bank joined CitiGroup's Sustainable Deposits Solution, becoming the first bank in Palestine and the Middle East to join this program.

### Together, we achieve the Sustainable Development Goals

The European Bank for Reconstruction and Development (EBRD)



- Loan for supporting SMEs and businesswomen in the amount of USD 15 million.
- Agreement to finance international trade to promote imports and exports and expand the banks network, in the amount of USD 10 million.

The Japan International Cooperation Agency (JICA)



Investment in Bank of Palestine's Additional Tier 1 Capital in the amount of USD 30 million to support small and medium sized organizations.

The International Finance Corporation (IFC)



 Subordinated loan in the amount of USD 75 million.

he Arab Fund for Economic and Social Development



- SME Loan in the amount of USD 30 million.
- Subordinated loan in the amount of USD 30 million to support SMEs.

PROPARCO



- A strategic shareholder owning 3.34% of BOP capital through FISEA.
- SUNREF I and II Green Loans in the amount of USD 40 million.
- Financing SMEs under the ARIZ guarantee in the amount of USD 50 million.

The European Investment
Bank (EIB)



- Loan to support SMEs in the amount of USD 50 million.
- Guarantee agreement to finance SMEs, with coverage amount of USD 8.6 million.

KfW Development Bank



Agreement to finance SMEs.

The Islamic Development Bank (ISDB)



The Murabaha Program for financing SMEs in the amount of USD 10 million.



















84 | Bank of Palestine

Overview - Corporate Governance - Strategic Review - Operational Review - Bank of Palestine Group - Financial Statements

International Relations and Strategic Engagements

Bank of Palestine continues to take steady steps towards enhancing partnerships with international development institutions locally and globally, focusing on strengthening positive relationships and achieving progress and growth, especially considering the significant challenges witnessed by our country this year, including the ongoing war in Gaza and its ramifications. The Bank believes in the importance of maintaining strong institutional ties locally, regionally, and internationally, focusing on shared values and vision in promoting the principle of sustainability.

The Bank seeks to expand its institutional relationships to support development, focusing on diverse areas such as financial inclusion, women's economic empowerment, supporting entrepreneurship and youth initiatives, supporting persons with disabilities, and other fields, based on the adopted strategy and national priorities, with a focus on small and medium-sized projects that constitute 90% of the Palestinian economy.

International relations and institutional engagements are integral parts of the Bank's vision, as continuous exchange with economic development organizations and institutions at regional and global levels is emphasized. The Bank's efforts are contextualized within the framework of enhancing international strategic relations, with a focus on supporting essential humanitarian needs, particularly in light of the war on Gaza and its repercussions.

Partnerships have a significant standing on the Bank's agenda, encompassing collaboration with the European Union Institutions

Program, the United Nations, and participation in events organized by the Global Alliance of Banks Committed to Values.

Additionally, the Bank's participation in the COP28 Climate Conference in Dubai underscores its commitment to enhancing networking with international and regional institutions, providing necessary resources to support innovation, fostering entrepreneurship, and enhancing the entrepreneurial environment. This has led to the creation of new job opportunities and effective contribution to the Palestinian economy and sustainable development.

In the context of relations with international financial institutions, the Bank attaches great importance to providing competitive banking services and participating in various financing projects for economic sectors. Moreover, the Bank enhances cooperation with external institutions to provide necessary funding and reinforce positive impact on daily and humanitarian life, especially following significant events in the region in 2023, such as the war on Gaza.

It is also worth noting that Bank of Palestine has diligently worked to increase investments through hosting a business delegation to explore and closely understand the Bank's operations in the West Bank and the Gaza Strip in the middle of the year, aiming to enhance investments with positive impacts.

Seeing tangible results of these investments is crucial and forms an essential part of our strategy. We are striving to attract more investors to become part of the Bank's family, stemming from our belief that achieving positive impact starts with a deep understanding and vision of banking and investment operations in our region. This vision constitutes an integral part of our commitment to directing investments towards areas that promote sustainable development and contribute to the development of the communities we serve. Encouraging investors to realize the importance of their positive impact reflects our desire to build

Overview - Corporate Governance - Strategic Review - Operational Review - Bank of Palestine Group - Financial Statements

partnerships based on trust and mutual understanding, where they become true partners in our journey towards sustainable development and shared prosperity.

Furthermore, Bank of Palestine takes pride in its leading role in sponsoring culture and promoting cultural exchange. Throughout the year, the Bank was the official sponsor of events that were held at the Arab World Institute in Paris, showcasing what Palestine offers to the world. This support reflects a deep trust that Bank of Palestine places in culture and sharing Palestine's story with the world, emphasizing the importance of highlighting Palestinian contributions in various fields and promoting cultural understanding.

### Enhancing Cooperation and Support during the calamitous situation in Gaza

Bank of Palestine has the financial capacity and flexibility to address challenges and crises and has taken on the responsibility of being the main banking entity for most international organizations operating in Palestine. Amidst the difficult conditions in the Gaza Stirp, the Bank responded to the needs of international organizations by facilitating the transfer of all banking operations for international and humanitarian institutions active in Gaza through the West Bank.

Our focus throughout the year has been on providing banking services to all our customers working in international institutions and offering the minimum necessary services despite the difficult conditions. In collaboration with its subsidiary PALPAY, the Bank worked to connect all its customers and international partners working with international organizations to PALPAY, providing various payment methods for both employees and beneficiaries to facilitate their access to cash and meet their needs. This support highlights the Bank's significant role during these challenging times to facilitate the humanitarian and essential needs of projects and activities implemented by international organizations.

In collaboration with international organizations involved in humanitarian work and the provision of support in Gaza, the Bank joined efforts to cooperate in humanitarian relief projects. These efforts have been in close coordination with the Sustainability and Social Responsibility Department to enhance cooperation and support the efforts of institutions working in the Gaza Strip.

Through close cooperation with its Sustainability and Social Responsibility Department, the Bank joined forces with the relevant international organizations to help in the provision of humanitarian relief projects in Gaza and support the efforts of institutions working there.

86 Bank of Palestine





- 88. Business Banking
- 95. Retail Banking
- 109. Our Employees

### **Business Banking**

### Sustainable Finance: A Core Component of Our Sustainability Approach

At Bank of Palestine, we have fully embraced sustainable finance, recognizing its pivotal role in sustainable development and its alignment with the increasing international emphasis on this sector. By following established guidelines for financial institutions, we aim to be key contributors to achieving developmental goals. This commitment is especially vital given the growing challenges we face and our belief in sustainable finance as a driver for the continuity and growth of economic sectors.

Our operations are guided by the three core principles of sustainability: Environmental, Social, and Governance (ESG). We adhere to fundamental guidelines related to sustainable finance and integrate these sustainability factors into our governance framework. This ensures that our investment and business decisions reflect professional practices that support these three sustainability pillars.

To demonstrate our dedication, we implement systems and activities that benefit the environment and serve the Palestinian community. A prime example of this commitment is the launch of the SUNREF II program, our second green loan initiative valued at USD 30 million. This program, developed in partnership with PROPARCO, the European Union (EU), and the Palestinian Energy and Natural Resources Authority (PENRA), and implemented with the support of ESCOM and ECONOLER, underscores our steadfast policy to foster environmental sustainability and community service.

The following table illustrates Bank of Palestine's journey in the provision of green financing through the SUNREF agreements for SMEs and individuals:

Year	Value of Financing in USD	Number of Funded Projects
2018	1	81,596
2019	23	3,470,497
2020	73	5,150,233
2021	13	4,163,383
2022	30	14,613,610
2023	13	4,468,322
Total	153	\$31,947,641

Based on the table above, 13 projects were financed during 2023 with a total value of USD 4.46 million. Over the past year, multiple workshops and training sessions were conducted on renewable energy financing and energy efficiency projects, targeting credit analysts and credit and business teams with the aim of enhancing the skillset in analyzing environmental projects.

Aligned with our strategic vision to continually enhance and expand knowledge among all credit stakeholders, especially our Corporate Business teams who interact directly with the public, we aim to develop the professional skills necessary to foster partnership with our customers and achieve effective alignment among all credit process stakeholders. To this end, we organized and implemented specialized training courses in the past year, focusing on credit and financial analysis.

These courses covered both the scientific aspects of financial and credit analysis tools and commercial finance products, as well as the practical aspects of identifying customer credit needs, presenting and providing tailored financial and credit services, and designing financing structures that meet those needs. This approach ensures the efficiency of our products, the financial and credit soundness of our customers, and reinforces the principle of partnership with the Bank to achieve sustainability in our dealings.

The Bank also continued to develop and update the models and tools used in financial and credit analysis, enhancing the inclusivity, effectiveness, efficiency, and reliability of our credit analysis outcomes. This supports the credit decision-making process, reduces processing time for customer requests, and maintains the highest levels of accuracy and comprehensive analysis of the necessary credit and financial information.

Bank of Palestine plays a significant role in redirecting investments towards sustainable technologies and projects that contribute to building an environmentally friendly economy and reducing carbon emissions. This commitment is rooted in our solid strategy to enhance sustainability principles across all banking operations and activities, aimed at preserving the environment and relying on renewable energy sources through our various subsidiaries and partnerships. We strive to make a positive impact on the environment, and our commitment to preserving environmental resources for future generations has become a guiding principle.

We are dedicated to adopting policies and procedures that protect the rights of borrowers, monitor creditworthiness, ensure transparency, and set maximum limits for microfinance for each customer. In 2023, these policies facilitated the financing of 332 microprojects through a sustainability loan program, totaling USD 29.9 million. Among these, 17 women-led projects were financed with a total value of USD 986,950 reaffirming our commitment to supporting and empowering women and encouraging their participation in the Palestinian market.

The table below illustrates the total loans granted through the Istidama loan program for micro, small, and medium-sized enterprise (332 projects), with a total amount of USD 29,983,727, as of the end of 2023:

Gender	Number of Funded Projects	Total Amount Granted in USD
Females	17	986,950
Males	295	26,945,652
Companies	14	1,968,000

As illustrated in the following table, the total loans granted through the Istidama loan program for micro-projects for persons with disabilities amounted to 98 projects, with a total amount of USD 716,300 USD, as of the end of 2023:

Gender	Number of Funded Projects	Total Amount Granted in USD
Females	24	174,000
Males	74	542,300

Bank of Palestine is taking concerted steps to provide financing for small and medium-sized enterprises (SMEs), which includes restructuring financial policies to align with the financial inclusion policy. Despite the challenges associated with financing SMEs, this type of financing will diversify the Bank's budgets and revenue sources in the long run.

The table below illustrates the total loans granted through the sustainability loan program for small and medium-sized projects in Jerusalem (7 projects), with a portfolio amounting to USD 63,500, as of the end of 2023:

Number of Beneficiary Projects	Total Amount Granted in USD
7	63,500

### **Business Banking**

The table below illustrates the total loans granted through the Istidama microfinance program for small and medium-sized enterprise (591 projects), with a portfolio amounting to USD 5,005 million, as of the end of 2023:

Gender	Number of Projects Funded	Total Amount Granted in USD
Females	494	4,195,550
Males	92	763,050
Companies	5	46,800

Small and medium-sized enterprise are effective agents of change in Palestine, particularly in their ability to increase employment rates and combat unemployment when provided with the appropriate environment to grow and prosper. Ensuring the continuity of jobs generated by SMEs and enhancing their capacity to generate more employment opportunities are essential aspect in supporting their sustainability and contributing to the overall development of Palestine. By the end of 2023, Bank of Palestine, through an agreement with the Arab Fund for Economic and Social Development, managed to preserve 1734 jobs (males: 1512, females: 222) and create 255 new jobs (males: 239, females: 16) under the umbrella of this program. The total financing from the Arab Fund amounted to USD 30 million for 280 small and medium-sized projects (11.15% of which were newly established projects).

According to statistics, Bank of Palestine has also been able to direct financing to small and medium-sized projects with low environmental and social risks, aligning with its vision to achieve sustainable finance.

Bank of Palestine is committed to its strategic vision of achieving sustainable economic and social development in Palestine, recognizing the necessity of fostering a sound environment for sustainable finance that ensures longterm impact. Achieving financial sustainability entails reducing banking transaction costs and providing high-quality services and products that meet customer needs, thereby ensuring the continuity of funding and the provision of more financial services.

### Large Companies and SMEs

Bank of Palestine plays a pioneering and pivotal role in supporting both the corporate sector and SMEs. We proactively design integrated banking services and products tailored to meet the needs of these sectors, thereby enhancing their capacity to confront diverse challenges and ensuring their continued growth and development. This, in turn, strengthens the entrepreneurship and innovation ecosystem in Palestine. Our efforts are rooted in the belief that this sector is strategically important for achieving sustainable economic development, particularly in boosting the Palestinian economy's resilience against the severe impacts of the conflict in the Gaza Strip.

In alignment with our vision to support this sector, we have launched various financial and incentive packages in collaboration with local and international partners, including the European Union, Proparco, the European Investment Bank, the European Bank for Reconstruction and Development, the Arab Fund for Economic and Social Development, and the Japan International Cooperation Agency. These packages and programs are designed to ensure the stability, continuity, and development of economic entities in Palestine, raise banking and financial awareness, and mitigate the effects of the war on Gaza and the constraints resulting from the global economic slowdown.

In addition to commercial and real estate financial services, we have introduced one of our most significant initiatives: a distinctive package of incentives and financial facilities with reduced interest rates. This initiative also includes grants under the SUNREF I and SUNREF II programs for green and sustainable financing, aligning with our strategic plan to support sustainable financing at the lowest costs.

Our strategic partnership with the business sector continues to grow and prosper year after year, thanks to the implementation of a comprehensive financing plan that encompasses advanced and diverse financial products and services for existing customers. We have also added new projects to our portfolio, including those focused on women and entrepreneurship. Our Corporate Business Management division provided financing totaling USD 1.3 billion to companies across all Palestinian cities and villages, including Jerusalem and its suburbs.

Targeting small and medium-sized enterprises (SMEs), which represent over 90% of economic activity in Palestine, our support for diverse economic projects helps create new job opportunities while maintaining existing ones, thus contributing to efforts to reduce unemployment levels.

CME'-	2022	2023
SME's	USD 642 million	USD 711 million

The promotion of diversified packages of programs directed towards small and medium-sized enterprises, whether in financing, electronic services, or banking operations, contributed to assisting over 20 economic sectors within this category in achieving significant growth, increasing sales volumes, and the number of employees.

In line with the Bank's vision to support and promote environmentally friendly projects through international projects and strategic partnerships, the Corporate Business Management also provided its services to ensure business sustainability through sustainable financing programs, which have witnessed significant growth in the past three years.

### **Business Banking**

### **Corporate Digital Services**

Bank of Palestine continued to provide distinctive electronic services to the business sector, reflecting its strategic commitment to digital transformation and offering the latest digital applications that contribute to developing corporate sector customers and allowing them to carry out banking operations with ease. In this context, the Bank collaborated with PalPay company to provide merchants in all economic sectors with point-of-sale (POS) machines to enable them to complete business sales transactions without the need for cash, and at very competitive commissions.

In the past three years, the number of corporate sector merchants and SMEs who benefited from the POS service has witnessed significant growth (as indicated in the table below), in addition to the Bank's provision of products that enable the granting of loans and other distinctive banking services to merchants who have POS machines under special conditions.

:The table below illustrates the increase in the number of POS machines in the Palestinian market

Number of PC		
2022	2023	
11,069	15,000	

In terms of digital applications, the Corporate Business Management has been keen on continuing to develop the electronic platform for business owners, enabling them to access their bank accounts and carry out all banking services with ease and security, without the need to visit Bank branches.

### Post-Financing Follow Up

Our team of regional and account managers is committed to monitoring companies by conducting regular field visits to assess the situation on the ground after financing. This includes monitoring their sales volume, business plan execution, and where they stand vis-à-vis achieving their goals. The team also conducts an ongoing review of their accounts to ensure credit quality and prevent default.



### Retail Bankina

### **Products Management**

The Products Development Department made remarkable accomplishments during 2023 at the level of developing services and products that respond to the diverse needs of a wide range of Bank customers. The programs and products launched by the Bank included the appropriate tools that enabled customers to complete their banking and financial needs, especially during these exceptional circumstances.

### **Retail Banking Services**

In line with the Bank's vision and strategy to achieve sustainable development goals that have a positive impact on all stakeholders, several campaigns targeting a wide and diverse range of customers were launched. These campaigns included "Your 7\*7 Car" campaign with unique features, and a campaign to encourage the purchase of energy-saving equipment in partnership with Akram Sbitany & Sons Company, and in collaboration with Proparco (the investment arm of the French Development Agency). Additionally, a partnership agreement was signed with AutoZone to promote loans for the purchase of electric and eco-friendly cars.

As part of its efforts to attract various segments, expand its customer base and offer distinguished products, the Bank launched a special package for VIP customer with new benefits and competitive rates

### Small Projects Department

As part of the Bank's commitment to providing products that contribute to the promotion of small projects to enhance their role, achieve sustainable economic growth and alleviate unemployment and poverty, a range of products and programs were launched with an aim to empower owners of these small projects to continue and develop their ventures.

The programs launched during 2023 included:

- 1. Merchant package and campaign for POS payment card holders.
- 2. The commercial mortgage program.
- 3. Loans for fishermen in the Gaza Strip.
- 4. Several programs from the Palestinian Monetary Authority's Istidama Fund, including the "Start Now" program for financing small and micro-enterprises, programs for financing women's projects in marginalized areas, programs for financing projects managed by persons with disabilities, and loans for Jerusalem-based projects).

Bank of Palestine resumed its commitment to developing programs and activities aimed at empowering female entrepreneurs and businesswomen, enhancing their ability to manage, develop, and expand their projects, which contributes to encouraging female participation in economic development. To achieve this goal, Bank of Palestine, in collaboration with the Palestinian Monetary Authority, the Ministry of Labor, and the Palestinian Employment Fund, launched a program for women in marginalized areas, as well as the "Start Now" program. The Bank also continued to offer bundles for the Felestineya Program, with an aim to meet all the financial needs of women.

Furthermore, cooperation and networking were established with various entities, such as the Palestinian Monetary Authority, the Ministry of Labor, the Palestinian Employment Fund, women's associations, various social security institutions, and the Monshati and Tamwili platforms, to support and develop small and micro-enterprises.

### The Cards Department

During 2023, the Bank launched the Visa Infinite and Visa Platinum cards, with various and unique benefits. The Visa Infinite card is distinguished by its ceilings and features for cardholders, while Visa Platinum offers privileges and exclusive discounts, in addition to travel, entertainment, and online shopping benefits.

Efforts were also directed towards enhancing the "Cashback" incentive system for Bank of Palestine cardholders. The Bank also signed a contract with Aramex for delivering cards to VIP customers wherever they are without the need to visit the bank. Work is underway to extend this service to other segments within the Bank's customer base, alongside continuous updates and development of the credit card issuance policy to increase this portfolio and enhance its growth.

### **Digital Products Department**

The Bank places great emphasis on developing digital services and products to always meet the needs of customers and wherever they are. The impact of this approach became evident through enabling customers to access electronic services despite the challenges and constraints that emerged during the last quarter of 2023, particularly in the Gaza Strip. The Bank provided continuous updates around the clock and worked with flexibly to ensure the continuity of services.

To continue its journey towards digital transformation, the bank launched Apple Pay for iPhone devices and Bank-e Pay for Android; payment services that enable customers to link their cards to the relevant systems on their mobile devices and make electronic payments, instead of carrying the actual cards.

New versions of the mobile banking application were launched with updates and improvements on the transfers and facilities services, including special updates aimed at improving the customer experience. Additionally, the Monetary Authority's Hukumati and E-Sadad payment services were added to fulfill bill-payment needs.

In line with its progress in developing digital payments, the Bank launched the SoftPOS application, which transforms smartphones into portable and low-cost point-of-sale (POS) devices. Furthermore, a technical integration service was launched for the "Cashier" systems in retail stores to transfer sales orders directly from their systems to Bank of Palestine's POS devices, thus providing an exceptional user experience and encouraging customers to favor BoP POS devices.



### **Retail Relations Department**

During 2023, the Bank was dedicated to completing all operations and structures to improve the quality of services provided and elevate the overall customer experience. To distinguish the banking services offered to its customers according to their classification and needs, Bank of Palestine merged the Diaspora and Premium customers departments in the VIP Customers Department, and appointed customer relationship managers to provide prompt and professional banking services.

The Premier division team works on attracting capital and businesspersons within the country, while the Diaspora division team focuses on attracting individuals, companies, and businesspersons abroad to provide them comprehensive banking, investment, and advisory services. This division also works on building bridges of communication with Palestinians

man or Audition October 24

within and outside the country, encouraging them to invest in Palestine.

In addition to providing banking and investment services and stemming from the Bank's belief in the importance of applying and adopting sustainability principles Bank-wide, the Retail Relations Department participates in supporting and promoting social responsibility programs through the provision of sponsorships and participation in Palestinian events locally and internationally. These activities aim not only to attract customers and introduce them to services offered by the Bank, but also to build the foundations that encourage them to invest in Palestinian society in the homeland.

This focus involved investing in the automation of many processes and enhancing digital channels and services to improve the level of service. As a result, electronic transactions grew significantly, and the Bank saw an increased uptake of electronic services by its customers, and incentive programs to encourage the use of these channels also had a positive impact. The Bank will continue to refine the skills of its staff to provide outstanding services to customers and intensify the promotion of electronic services.

96 | Bank of Palestine Arous Report 2021

### The 2023 Marketing Strategy

Overview - Corporate Governance - Strategic Review - Operational Review - Bank of Palestine Group - Financial Statements

The Marketing Department continues its efforts to enhance communication with customers and the public, aiming to solidify Bank of Palestine's presence in the market and raise awareness of its comprehensive range of banking and digital services and products. Throughout the reporting period, the Bank initiated several campaigns, introduced new services and products, and sponsored various initiatives and events across multiple media platforms, including traditional advertising and social media channels. These endeavors have effectively facilitated communication with existing customers while also reaching out to broader segments of the public, including prospective customers.

Aligned with the Bank's overarching vision and strategic direction, the Marketing Department has implemented a targeted marketing strategy throughout 2023, with a focus on achieving the following objectives:

- Staying abreast of advancements in advertising and customer communication techniques, ensuring the promotion of services in a manner that fosters engagement across social media platforms and facilitates effective communication with customers across all touchpoints.
- Introducing a series of banking services and loan products tailored to meet the diverse needs of customers and society at large.
- Launching marketing campaigns to familiarize customers with the advantages of new digital banking services, including
  electronic payment solutions via mobile devices, POS machine payments, and the SoftPOS app, which enables card payments
  through a merchant's mobile device. These services are designed to enhance the convenience and security of transactions
  for customers, merchants, and businesses alike.
- Conducting marketing and awareness campaigns to highlight the benefits and updates of the Bank-e app, encouraging
  customers to leverage its features to streamline their banking experience.
- Rolling out promotional campaigns targeting female entrepreneurs and business owners across Palestine, aimed at supporting their endeavors through tailored loan programs and initiatives.
- Sponsoring various marketing events and festivals across different governorates, actively engaging with attendees to introduce them to Bank of Palestine's diverse range of products and services.
- Participating in prize draw events held in different governorates, leveraging these opportunities to interact with the public and reinforce the Bank's presence.
- Launching awareness campaigns to educate customers on the various measures available to safeguard against electronic fraud risks.

### Key Marketing Campaigns Launched During 2023

### The cars campaign



### The biggest savings campaign



### A financing program for fishermen in the Gaza Strip




### An exclusive financing program for Jerusalem (Loans for Jerusalem-based projects)

Loans for Jerusalem-based projects

Financing up to 85%
Commission-free
Interest recovery after loan payment
Easy procedures and simple conditions

98 | Bank of Palestine | Archael Report 2003

### The Bank-e Pay service for Android devices (without using cards)



The updated version of the Bank-e app with new features to facilitate banking transactions



The Apple Pay service on iPhone (without using cards)



A campaign to encourage using the Bank-e app



### A new bundle of bank cards



An exclusive service for merchants and customers to encourage them to use cards and BoP POS machines



Campaign to reschedule re-payments during Ramadan and Eid



The SoftPOS service for payments on the merchant's mobile



The commercial mortgage campaign to finance the purchase of various commercial spaces



A campaign in partnership with Sbitany and Sons Company for Easylife card installments on energy-saving electric devices



### Campaign for the Felestineya Mini-MBA program



### Financing projects for women in underserved areas in partnership with the Ministry of Labor



### Sponsorship of exhibitions, festivals and events that target all segments of society and promote the Bank's presence and services across Palestine

Electronic services and diverse products, services and loans, with focus on Bank-e Rahhal, are promoted during various events, exhibitions and activities that are annually sponsored and supported by Bank of Palestine.





















### Educating customers about electronic fraud stands as the paramount tool empowering them to safeguard against potential risks

The Bank consistently educates its customers via its social media platforms on the significance of adhering to digital security measures, highlighting the potential risks associated with insufficient awareness of electronic fraud methods, while also promoting best practices for effectively combating such threats

### Protect yourself from the risks of fraud



### Protect yourself from the risks of fraud

Beware of responding to messages received on social media sites requiring your bank information for depositing financial assistance in your bank account.



### Protect yourself from the risks of fraud

Do not speak with people you do not know, Always verify the identity of people you talk to an social media sites. Never share your bank information with them



### Protect yourself from the risks of fraud







### Engaging on every digital frontier, the Bank amplifies its presence through strategic campaigns across all social media platforms, leveraging an elite cadre of influencers to disseminate its message.

Dedicated to nurturing familiarity with our brand, the Bank orchestrates ongoing awareness initiatives, disseminating our message and suite of services to customers, stakeholders, and the broader community. Moreover, we diligently spotlight the exclusivity of our banking offerings, endeavoring to connect with diverse populations across different regions by forging partnerships with select social media influencers.

## We remain accessible and responsive to our audience across all social media platforms





### Bank of Palestine's Representative Office in **Dubai**

### **Key Achievements during 2023**

In line with Bank of Palestine's vision towards digital transformation and leveraging financial technology solutions to facilitate customer transactions and reduce banking transaction costs, the Representative Office in Dubai continued to offer diverse electronic services to customers through email and SMS, encouraging them to make use of digital banking services, especially internet banking and mobile banking. This contributed to a significant growth in deposits and transfers during 2023, totaling around USD 10 million, distributed across investments, deposits, and customer accounts.

In collaboration with the Investor Relations Department, the Representative Office also achieved remarkable results at the level of investor relations, by maintaining communication with existing investors and attracting new ones residing in the UAE. These efforts contributed to the growth in the number of resident shareholders in the UAE, representing 5.1% of the Bank's total shareholders. Moreover, the number of shares sold grew to 2.9 million, with a total value close to USD 5.9 million, and all transactions were conducted through the Bank's subsidiary company - Al Wasata Securities.

during 2023 compared to previous years, as employees intensified their communication with customers, whether to open new accounts or update the data of existing accounts. This was done through the Bank's branches in Palestine, aiming to ensure continuity of communication with customers and to market the Bank's products, in addition to attracting deposits for individuals and institutions. The number of customers contacted exceeded 2,500, which significantly reflected on the number of new and updated accounts for current customers, with 265 accounts opened and updated for expatriates in the United Arab Emirates and the GCC countries.

### Receiving Delegations and Networking

The Representative Office continued its coordination activities and reception of Palestinian business delegations and representatives from Bank of Palestine during their visits to the United Arab Emirates. It also facilitated networking between these delegations and the Representative Office's extensive network of relationships in the UAE. This included coordinating and hosting Mr. Hashim Shawa, Chairman of the Board of Directors of the Bank of Palestine Group, during multiple visits to the UAE. Meetings were conducted at the highest levels with businessmen and officials in the country, aimed at exploring avenues for mutual cooperation and expanding the Bank's presence beyond national borders.

Additionally, the Representative Office demonstrated interest in Palestinian startups entering the UAE market, in collaboration with sister companies within the Bank of Palestine Group, notably Intersect Innovation Hub and the Ibtikar Fund. The Office welcomed joint delegations comprising both startups and sister companies to offer assistance, facilitate networking, and enable participation in relevant events organized in the UAE, recognized as one of the most developed and supportive countries for startups in the region.

### Representing the Bank Locally and Regionally

In its ongoing commitment to bolstering Bank of Palestine's presence in the UAE, the Dubai Representative Office plays a pivotal role in representing the Bank at conferences, seminars, and events throughout the UAE. Its primary objective is to engage with attendees from various sectors, introducing them to the Bank's strategic vision, prospects, and notable achievements both domestically and internationally. This initiative serves to underscore the Bank's stability and active contribution to sustainable development in Palestine. Notable events where the Bank is represented include:

intersec

Intersec

Gulfood

Gulfood 2023 Dubai FinTech Summit

DUBAI FINTECH SUMMIT

> Seamless Payments Middle East 2023

se/amless

FUTURE SUSTAINABILITY FORUM

Forum
Future Sustainability Forum
Dubai





- Al Festival
- Abu Dhabi Economic Summit 2023

Situated in the Dubai International Financial Center (DIFC), Bank of Palestine's Representative Office is dedicated to solidifying and expanding the Bank's presence in the UAE and Gulf Cooperation Council (GCC) countries. This strategic move aligns with the Bank's overarching goal of cultivating regional relationships and fostering connections with Palestinians residing in Gulf Arab states. The Representative Office, established in August 2015 as a Foreign Recognized Company, engages in operational activity for a representative office, officially opened its doors in April 2016.



### Our Employees

### **Human Resources Management**

The human element is recognized as one of the Bank's most valuable assets, meriting preservation, development, and steadfast support. Human resources stand as a fundamental cornerstone and pivotal axis within the Bank's operations. This significance was notably demonstrated during the final three months of 2023 in the Gaza Strip and across various governorates of our esteemed nation. We faced a genuine challenge, not only in human resources management, but across all departments and leadership realms, necessitating effective fulfillment of roles and innovative practices to uphold employee health and safety. This was achieved through the formulation of an emergency plan to facilitate remote work continuity and goal achievement.

The Human Resources Management department, in collaboration with partner entities, played a vital role in providing support and assistance, catering to the basic, health, supply, and financial needs of our employees. This support was especially directed towards our colleagues in the Gaza Strip, who were significantly impacted by prevailing circumstances. Continuous and open communication channels were established to reassure employees and their families, mitigate the repercussions of exceptional circumstances, and foster hope amidst adversity.

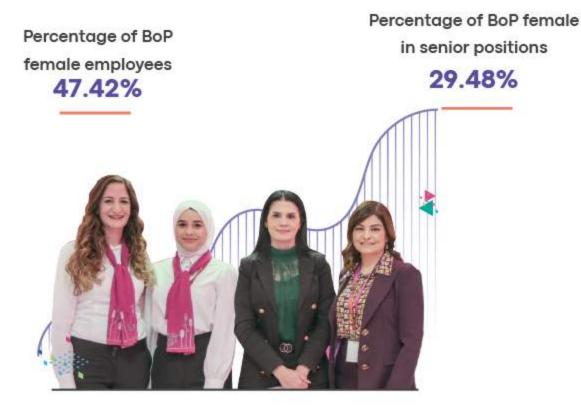
Moreover, the Human Resources Department continued its organizational and management functions in the West Bank by augmenting human resources through internal rotations or recruitment drives. This was aimed at bolstering and managing departments and units affected by prevailing circumstances, ensuring employees' adaptability, commitment, and task accomplishment to maintain operational sustainability and continuity. In response, employees showcased unwavering commitment, loyalty, and a strong sense of teamwork.

In addition to effectively addressing urgent challenges, the Human Resources Management department achieved several milestones in 2023, including:

- Establishment of new departments and sections within the organizational structure to contribute to the Bank's strategic objectives and support operational development.
- Monitoring the evolution of policies, procedures, and developmental projects within the Human Resources Department, including amendments to the human resources system pertaining to trainee data and automation, and the establishment of an alerts system for assignments, contract terminations, leaves, linked to employees' emails.
- Reinforcing the human element as a fundamental pillar in our investment strategy, with the total number of employees reaching 1,790 by the end of 2023. This reflects ongoing efforts in developing and empowering the workforce through a conducive work environment and sustainable development programs, contributing significantly to nurturing a qualified and competent workforce, thereby enhancing our capacity to achieve sustainable growth and corporate objectives.

### **Our Employees**

A notable increase in the percentage of female employees, reaching 47.42% by the end of 2023, with a corresponding
rise in their participation rate in administrative positions to 29.48%. This underscores our dedication to promoting
diversity and equal opportunities, enhancing female representation in Bank leadership, bolstering our managerial
strength, and reflecting our future strategic vision.



### **Educational Levels**



The increase in the percentage of BoP Female employees during the



### **Talent Management Department**

The Talent Management Department plays a pivotal role in the Bank's aspirations towards sustaining the process of development and continuous improvement of human resources by providing high-quality training programs. It has facilitated numerous programs and activities to achieve the strategic goals and aspirations of the Bank. In 2023, the department focused on key areas vital for the banking sector, including risks, compliance, anti-money laundering and counter-terrorism financing, information technology, banking finance, managerial skills, and team management. The department successfully executed 100 training events and provided 3,343 training opportunities for employees.

Training Topic	# Trainings Implement-ed	# Partici-pants
Financial Management and Investment	6	92
Compliance and Anti-Money Laundering	2	7
Finance and Banking Credit	15	208
Technical and Logistic Services	3	23
Monitoring and Audit	5	79
Banking Operations	14	1,035
Banking Risks	3	46
Administrative and Behavioral Skills	35	1.603
Human Resources	3	36
ιτ	14	214
Total	100	3,343

Despite the challenges posed by the conflict in Gaza, the department persisted in enhancing the knowledge and skills of employees. We transitioned to remote electronic training and emphasized digital transformation in training to support skill development through our electronic training platform. Additionally, we conducted workshops on stress management to bolster the mental health of our employees and empower them to persevere in their roles despite the adversities.

The Talent Management Department continued its commitment to the "Future Managers" program, which focuses on cultivating emerging leaders among our male and female employees. Participants



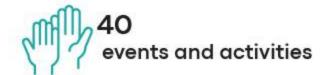
are guided through a structured career path aimed at preparing them for future managerial and leadership roles within the Bank. We also established the Department Heads Club for excellence in customer service, which prioritizes the development of skills and competencies essential for delivering exceptional service. This includes creating career path plans and associated training paths to enrich the experiences of employees throughout their tenure at the Bank. Moreover, we updated the job rotation plan to ensure business sustainability and mitigate unforeseen risks by preparing a pipeline of potential candidates for key positions within the Bank. Furthermore, a dedicated program was initiated to enhance banking knowledge and managerial and leadership skills for branch managers and supervisors.

We emphasized strengthening partnerships with national universities by offering training opportunities for students through various programs. The Bank of Palestine Advocates team, comprising the top 48 students from Palestinian universities, was selected and prepared to promote the Bank's services and products and participate in marketing and social events. Additionally, the Bank-e program, a collaboration between Bank of Palestine and Palestinian universities, engaged the top 44 students in a comprehensive training program covering essential topics for working in financial and banking institutions. Furthermore, efforts continued in the development and oversight of the BoP Banker program, with nine exceptional graduates selected to participate, and who were provided with 80 unique training opportunities focusing on a diverse range of skills, along with practical training in the Bank's departments and branches.

We have made significant strides in the branch transformation project, focusing on enhancing technological systems, fostering an institutional culture, and promoting values that align with the Bank's strategic vision. Various training courses have been conducted across all managerial levels within the Bank to facilitate this transition. Furthermore, change ambassadors have been strategically selected across branches, offices, and departments, with plans underway to further develop these ambassadors and embed institutional values among employees in the coming year.

### **Our Employees**

In line with Bank of Palestine's core values of Honor, Leadership, Resilience, Reliability, and Sustainability, we are dedicated to integrating these principles into our activities and initiatives. Efforts have been directed towards improving internal communication to cultivate a positive work environment and ensure the well-being of our employees and their families. Employees are encouraged to participate in volunteer activities aimed at fostering environmental and community development, with 40 events and activities organized throughout 2023, providing over 2,500 participation opportunities across the West Bank and Gaza.





2,500 participation opportunities

We aim to strengthen communication and collaboration among employees through various activities and events. Notable examples include the annual Palestine International Marathon, which sees participation from employees across regions and cities, and the Bank of Palestine annual football league, fostering camaraderie among branches and departments. Additionally, initiatives such as "Your Voice Heard" facilitate communication channels between employees and Senior Management, ensuring that employee voices are heard and valued.

Promoting team spirit and teamwork remains a focal point, with events like "Strength in Unity" bringing together employees from different branches and departments in the West Bank and Gaza Strip (total of 4 meetings). Attention is also given to employee health and well-being through initiatives promoting a healthy lifestyle, such as "Your Health, Smoke-Free",

and "The Biggest Loser" and "The Biggest Winner" to assist employees

in reaching their ideal weight, and the organization of the Sports Open Day for female employees. Furthermore, support for sports talents is provided through sponsorship of the Bank's football team and participation in local and international tournaments.

To cultivate a culture of cooperation and volunteerism among employees, we implement a comprehensive annual plan encouraging their participation in various voluntary activities, which include, but are not limited to, the Good Trees initiative, the National Cleanliness Day, the Ramadan Iftar, an entertainment day for orphans and persons with disabilities, visits to cancer patients and elderly homes, and contribution to renovating archaeological and historic sites. Efforts are ongoing to strike a balance between work and personal life by organizing family-oriented activities, such as open sports days for employees' children.




# Bank of Palestine Group

- 114. The Arab Islamic Bank
- 117. Al Wasata Securities Company
- 119. PalPay Company
- 121. Qudra Renewable Energy Solutions Company
- 123. Ibtikar Youth and Startups
- 124. Intersect Innovation Hub

114 Bank of Palestine Acros Report 2021

### The Arab Islamic Bank





The Arab Islamic Bank (AIB) is a Public Shareholding Company that was established in 1995 and started its banking operations in early 1996. The Bank conducts banking and investment activities in accordance with the provisions of Islamic Sharia through its headquarter in Ramallah and Al Bireh, as well as its branches throughout Palestine. In addition to the Representative Office in the United Arab Emirates (Emirate of Dubai) and the mobile branch "Mobi Bank". The Arab Islamic Bank now has 30 branches and offices. The Bank has no subsidiaries until 31 December 2022.

### Vision

A unique national Islamic bank that practices digital, modern and sustainable banking and exceptional human resources, to provide its customers with high quality and safe banking services that are compatible with the Islamic Sharia.

### Mission

To provide modern, comprehensive, high quality and competitive Islamic banking solutions and services and support and develop innovative solutions for upcoming generations and entrepreneurs, to contribute to economic development, achieve the principle of solidarity and cooperation and observe Islamic social objectives.

### Strategic Goals

- Digital transformation
- Investing in the development of human cadres
- Maximizing shareholder rights
- Financial Inclusion
- Enhancing retail and small enterprise services
- · Increasing market share
- · Promoting the identity of Islamic banking and sustainable development.

### Performance Indicators

The Bank continued its remarkable growth in all its financial indicators during the last 5 years, as its assets increased by approximately \$77 million, with a growth rate of (4.68%). Direct financing increased by approximately \$80 million, with a growth rate of (8%), while customer deposits increased by approximately \$72 million, with a growth rate of (5.19%), and the bank achieved net profits of \$5.5 million during 2023.

Item	2023	2022	2021	2020	2019
Assets	1.738	1,661	1,738	1,557	1,272
Customer Deposits	1.464	1,392	1,420	1,296	1,024
Direct Financing	1.108	1,028	1,012	945	758
Net Profits	5.52	13.1	11.7	8.0	9.0

Amounts are in million USD

### **AIB Market Share**

AIB maintained its distinctive market share and financial performance strength. In terms of assets, its market share in the Palestinian banking sector reached approximately 8%. Regarding direct financing, its market share reached about 9.4%. As for customer deposits, the bank's market share was around 8.7%.

Assets	Customer Deposits	Direct financing
8%	8.7%	9.4%

### Highlights of Achievements and Activities During 2023 (Projects and Products)

- · Upgraded the banking system from IMAL 12 to IMAL 14, enabling the provision of advanced banking services and keeping pace with the best global banking services.
- · Launched an updated version of the mobile banking app with new features.
- · Launched the bank's website with its new design.
- Obtained the Payment Card Industry Data Security Standard (PCI-DSS) compliance certificate.

### Sponsorships

- Donated USD 250,000 to our people in Gaza through the World Food Programme (WFP).
- Provided primary sponsorship for the Conference on Economic Sustainability in the Era of the 5.0 Industrial Revolution hosted at An-Najah National University.
- · Provided primary sponsorship for the International Conference on Digital Studies and the Future of Technology Education at Palestine Ahliya University.
- · Provided primary sponsorship for the First Scientific Conference on Pediatric Medicine, organized by the Red Crescent Society.
- · Provided primary sponsorship for a conference on the outputs and reality of Palestinian higher education between available job opportunities and unemployment.
- Sponsored the First International Conference on Digital Transformation at the Arab American University.
- Sponsored the Joint International Conference between Palestinian universities at Al Istiglal University.
- · Supported the interinstitutional Table Tennis and Chess Championship (for men and women) organized by the Palestinian Sports Federation.
- Provided food parcels for the elderly in cooperation with Birzeit Cultural Community Center.
- Supported the printing of a book about the Conference in Islamic Banking, Between Reality and Hope.

### Awards

The EMEA Award for Best Islamic Bank in Palestine in 2022

### **Events and Activities**

- Conducted a training program for students at An-Najah National University in Nablus.
- Organized events to commemorate Al Mawlid Al Nabawi in several governorates.
- · Participated in the AAOIFI (Accounting and Auditing Organization for Islamic Financial Institutions) Conference for Shariah Boards -Bahrain 2023.
- Participated in Al Barakah Seminar (43) entitled "The Islamic Economy and Authenticity of Sustainability in Saudi Arabia."
- · Participated in the technical workshop of the General Council for Islamic Banks and Financial Institutions (CIBAFI) on "Digital Transformation Strategies in Islamic Financial Institutions."
- · Participated in the technical workshop of CIBAFI on "Economy, Financial Technology, and Digital Transformation Strategies in Islamic Financial Institutions."

### Campaigns

- · "Fill it up and chill" to encourage customers to use cards at gas stations instead of cash.
- . "Use your cards and win the value of your purchases" to promote the use of bank cards instead of cash.
- Special campaign for high school students "Succeed and Enjoy your Prize" (10 prizes worth 10 times the average).
- Special campaign to update customer data "Update your data and enter the draw for an iPhone".
- Special campaign to pay Ramallah municipality fees through bank cards and enter a draw for a prize equivalent to the paid fees.
- . "Top-up your balance and get extra gigas" for recharging Ooredoo balance through the bank's app and getting specific packages with each recharge.

### The Arab Islamic Bank

### **Banking Products and Services**

AIB is keen on developing its products and services to maintain customer loyalty, attract new customers, and reach out to new markets. The Bank continues to develop existing products and introduce new and competitive ones. It has also developed its internal environment to gauge customer satisfaction levels, analyze their needs and desires, and enhance its ability to implement new products within global best practices standards.

### **Electronic Services**

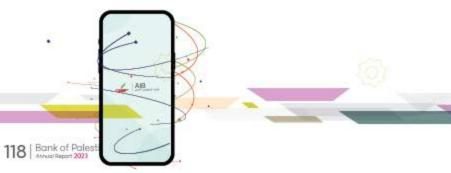
- · Internet banking and the Mobile Bank
- OR Code payment service through the Mobile Bank app
- Video Call service
- Points of Sale (POS)
- Card Verification Method (CVM)
- Instant bill payment
- · Electronic channels

### This is in addition to a wide range of distinctive products and services offered by the bank:

- Bank cards
- Western Union quick transfer service
- · Mobile Bank Banki AlaTareeq (my bank on the road)
- · Corporate financing program
- · Small and Medium Enterprises (SMEs) financing program
- · SunRef energy financing program
- · Retail financing programs:
- Car financing
- Lease-to-own.
- Gold-backed financing
- Istisna a financing
- Goods financing
- Health services, education and travel financing (forward Ijarah): Education services, health services, services, and purchasing travel tickets.

### Treasury and Financial Markets

AIB's Treasury Department delivers financial services to its customers at competitive market rates, adhering to Sharia principles. The Department offers currency exchange services, investment deposits, and savings accounts. It has effectively managed liquidity, particularly during challenging market conditions and liquidity constraints, and sustained profitable returns through capital market investments, positively impacting the Bank's performance and contributing to excellent growth rates.



### شركة الوساطة للأوراق المالية

### ALWASATA SECURITIES COMPANY

Established in 2005 as a subsidiary of Bank of Palestine, Al Wasata Securities has become a leading financial investment institution in the local market and established its presence in regional and international markets. Committed to fulfilling investors' aspirations and ensuring the success of their investments, the company provides the best and most up-to-date services to support sound investment decisions. This is achieved through:



الوساطة لـلأوراق الماليـة

- · A professional and highly trained staff.
- The use of the latest trading technologies.
- · Providing accurate and timely information to investors.
- · Maintaining complete confidentiality with investor data and transactions.

### Achievements 2023

Al Wasata Securities achieved several significant milestones in 2023. Notably, the company served as the trustee for issuing bonds of the Arab Palestinian Investment Company, totaling approximately USD 74 million. Furthermore, Al Wasata attracted 529 new accounts throughout the year, demonstrating its ongoing appeal to investors.

The trading volume facilitated by Al Wasata in both the Palestine Exchange and regional markets reached approximately USD 120 million, with USD 56.6 million traded within the Palestinian market alone. Moreover, customer portfolios surpassed the USD 500 million mark by the year's end. The company sustained its revenue growth, primarily driven by operational revenues.

Aligned with its vision to provide exceptional investment services, Al Wasata continues to leverage cutting-edge secure technologies, including the deployment of an electronic brokerage application for mobile devices and personal computers. These advancements enabled the delivery of high-quality electronic services with competitive commissions across various foreign markets, enhancing accessibility for investors.

To reinforce investment awareness and promote its services, Al Wasata conducted outreach meetings targeting potential investors in the securities sector. The company also maintained active participation in events organized by the Palestine Exchange. Additionally, it upheld regular communication with customers, leveraging the latest electronic trading technologies to deliver services efficiently. Al Wasata offers several complimentary services, including daily closing price notifications, daily reports, and electronic account balance inquiries. It also provides a seamless disclosure of stock balances through a banking application affiliated with Bank of Palestine. Investors could easily transfer funds between their bank and trading accounts electronically. Through these initiatives, Al Wasata aims to streamline investors' activities and ensure they remain well-informed of the latest developments to make informed investment decisions.

### Al Wasata Securities Overview

Established in 2005 as a subsidiary of Bank of Palestine, Al Wasata Securities boasts a paid-up capital of USD 5 million. The company officially launched operations in 2007 upon securing membership in the Palestine Stock Exchange and obtaining a license from the Palestinian Capital Market Authority, enabling to provide a range of services including:

- · Brokerage for third-party accounts
- Self-brokerage
- Portfolio management (acting as a financial advisor to manage investment portfolios)
- Issuing agent
- Issuing manager

Primarily focused on financial brokerage within the Palestine Stock Exchange, Al Wasata extends its services to investors in select regional exchanges, including the Amman Stock Exchange, Egyptian Exchange, Dubai Financial Market, Abu Dhabi Securities Exchange, Saudi Stock Market, and American exchanges.

To ensure nationwide coverage, Al Wasata leverages the branch network of Bank of Palestine, its parent company and the largest bank in Palestine. Additionally, it caters to clients beyond Palestine through Bank of Palestine's Representative Office in the Dubai International Financial Center, UAE, and the Representative Office in Santiago, Chile. This outreach targets Palestinian expatriates in the Gulf and South America, as well as investors interested in the Palestinian market. Al Wasata further enhances accessibility through electronic trading programs tailored for the Palestine Stock Exchange and mobile trading applications for foreign markets.



### Palpay Company





### Overview

PalPay, established in 2010 through a partnership between Bank of Palestine and PCNC IT Solutions, is Palestine's pioneer in electronic payment services. As a leading provider of innovative digital transformation solutions, PalPay serves a diverse client base of 203 companies and institutions, fostering financial inclusion and supporting the digital economy.

PalPay specializes in cutting-edge digital payment methods and solutions, leveraging financial technology to optimize business performance. Services include E-commerce solutions, streamlined loan request processes for small lending institutions, QR code-based purchase transaction systems for Bank of Palestine, the introduction of "Mahfazti" electronic wallet, money transfers, and complimentary VISA cards.

In 2023, PalPay facilitated transactions totaling ILS 3 billion (USD 831 million), underscoring its commitment to advancing digital financial services. Moving forward, PalPay aims to broaden its service offerings across various sectors, driving further growth and innovation in Palestine's digital economy.

### Key Achievements and Services in 2023

Throughout 2023, PalPay made significant strides in its ongoing development. It successfully expanded its partner network, welcoming a multitude of new companies and institutions to its customer list. Additionally, PalPay prioritized enhancing cooperation with banks and strategic partners, further fortifying its capacity to deliver innovative and secure services to users. These achievements underscore PalPay's commitment to innovation and excellence in delivering cutting-edge financial

PalPay also introduced the following new digital solutions:

- . Payment Gateway: A dedicated service facilitating electronic payments via Visa and MasterCard issued by both local and international banks. This feature empowers cardholders to conveniently purchase products or services through the electronic gateway integrated with the website or mobile application.
- . Payment Links: An e-commerce solution tailored for merchants and companies seeking to leverage the service without the need for their own website or application.
- . PINPAD Integration: Seamlessly connects merchant machines with their accounting systems, facilitating the generation of transaction reports for MasterCard and Visa directly through the accounting systems.
- .Checkout Integration: Integration with Banke, AIB, Mahfazati applications streamlines the checkout process.
- . Apple Pay: Addition of VISA card for My Wallet application to the Apple Pay system.
- . SoftPOS Electronic Payment Authorization Application: Enables merchants to accept payments via electronic payment cards and QR transactions using their cellular devices running on the Android system.
- . Salary Transfer System via e-Wallet: Simplifies salary transfers through the e-Wallet platform.
- . Aid Transfer Systems via e-Wallet or Codes; Facilitates aid transfers, whether in the West Bank or Gaza Strip.

### Campaigns and Events in 2023

### Activities and Events:

- · Organized a ceremony to honor students who excelled in the General
- · Certificate of Secondary Education examinations in the West Bank and Gaza Strip.
- · Sponsored a reception for new students at Al Najah National University.
- Sponsored an open day for graduate students at Al Najah University.
- · Participated in festivals: Wein a Ramallah, Al Harajah Market and Layali Birzeit.
- · Sponsored the closing ceremony for INJAZ.

### Campaigns

- · Ramadan Campaign
- · Campaign for Tawjihi students
- · Campaign for recharging electricity meters

### Social Responsibility 2023

PALPAY demonstrated its commitment to corporate social responsibility through humanitarian initiatives implemented during 2023, including:

- 1. Cash donations, in partnership with Save the Children Association, to aid children in the Gaza Strip during the ongoing war.
- 2. Donated 10 university scholarships to accomplished high school graduates for enrollment in various Palestinian universities.













### **Qudra for Renewable Energy Solutions**

(Oudra) seeks to develop cheap electric energy from renewable natural sources, based on the vision of its founders of the need to support this promising sector and to strengthen the Palestinian national economy. Framework agreements with municipalities, local councils and companies. Distribution of Palestinian electricity, with the aim of providing these institutions with services and equipment enhanced with the latest modern technologies and of the highest quality. It has developed a capacity of its skills and capabilities, relying on a global network of manufacturers and suppliers of renewable energy solutions, who have developed several similar stations around the world.

### Inauguration of the Largest Solar Power Plant in Palestine

Oudrah Company for Renewable Energy Solutions has successfully secured a permanent generation license for its solar power plant located in the Deir Abu Mish'al area of Ramallah. This significant milestone marks the culmination of the company's efforts in financing and developing a state-of-the-art solar power facility with a capacity of up to 8.25 megawatts peak across various lands owned by Qudrah in the region. These lands are connected to the grid supplied by the Jerusalem Electricity Company.

Qudrah will oversee the operation of the majority of the plant through a power purchase agreement with the electricity company. This strategic partnership not only ensures the sustainable operation of the plant but also enables the electricity company to leverage locally produced renewable energy at competitive prices, thus reducing its reliance on imported electricity.



The inauguration of this plant aligns seamlessly with Qudrah's vision of promoting renewable energy adoption in Palestine. The Deir Abu Mish'al station will play a pivotal role in enabling the electricity company to cater to the energy needs of over 10,000 households annually across four key residential areas. Furthermore, it will facilitate stringent control over electricity quality standards and ensure the operational efficiency of the company's networks in the region.



Abu Mish'al solar power plan



This remarkable achievement underscores Qudrah's unwavering commitment to leveraging cutting-edge solar technology and adhering to global standards in the design and operation of its facilities. With a planned operational lifespan of 25 years, the solar power plant promises to be a sustainable and reliable source of clean energy for the region, contributing to both environmental conservation and energy security.

### Solar Power Projects Under Development

Qudra is actively engaged in financing, designing, constructing, operating, and maintaining solar power plants across Palestine. These plants are connected to medium-pressure grids through variableterm power purchase agreements or finance leasing arrangements. By the end of 2023, Qudra's operations and maintenance efforts are projected to encompass a total capacity approaching 10 megawatts peak. This builds upon Qudra's extensive experience in designing and constructing solar power plants, with a cumulative capacity exceeding 14 megawatts peak. These projects span installations on building rooftops as well as on lands designated for several commercial and industrial consumers under solar energy service agreements.

A hallmark of Qudra's achievements is the solar power plant located in the Jamala area of Ramallah. This plant, situated on lands owned by the company in the region, boasts a total capacity of 7.5 megawatts peak. Recognizing the vital role of renewable energy in Palestine's energy landscape, Qudra is committed to providing citizens and businesses with affordable electricity sourced from renewable natural resources. These endeavors contribute significantly to the advancement of the Palestinian national economy. Furthermore, Qudra's expertise extends to building plants on rugged terrain, prevalent in many hills across several Palestinian provinces, with a focus on optimizing efficiency and performance.





### The Ibtikar - Youth Startup





### **Cutting-Edge Technology Integration**

Qudra's power stations showcase cutting-edge technologies. This dedication is evident in its selection of diverse solar panel models, boasting unique designs and exceptional efficiency up to 22.2%. Qudra provides warranties extending up to 30 years for its products, crafted under the guidance of leading global experts.

Qudra's solar panels, tailored for the Palestinian market, hold certifications from accredited laboratories, ensuring adherence to international performance standards. Additionally, they are certified by the Palestinian Standards and Metrology Institute.

Qudra has also introduced control solutions for solar power inverters developed by its Research and Development team. These monitoring and control devices allow users to track system production and adjust output to align with consumption patterns. Qudra has successfully executed numerous projects based on self-consumption models, minimizing reliance on electricity exportation through the distribution grid.

### Strategic FocusStrategic

Qudra meticulously tracks developments and risks up to the end of 2023, a period marked by the dev-astation of critical infrastructure in several regions of Palestine, particularly in the energy and water sec-tors. This unfolds within a global context of exceptional circumstances, characterized by climate change and threats to energy, food, and water security. These challenges have spurred most nations to pivot towards clean energy, harnessing renewable sources to realize substantial electricity cost savings and ensure locally sourced alternatives.

In response, Qudra has formulated localized strategies to address the Palestinian context, where citizens often face inadequate access to electricity for their genuine needs, be it in residential or commer-cial/industrial domains. With the escalating demand for electricity, there arises a burgeoning opportuni-ty to leverage renewable energy to meet this demand, with anticipated significant growth across vari-ous sectors and applications in the years ahead as many services transition to electric power as a substi-tute for thermal or chemical energy.

An early initiative undertaken by the company in 2023 involved hosting a specialized workshop aimed at exploring the design of battery storage systems integrated with solar energy and their connectivity to local grids. The workshop featured expert trainers from entities that have executed similar projects across the Arab world. Among the attendees were representatives from the Jerusalem Electricity Com-pany, Northern Electricity Company, Hebron Electricity Company, Tubas Electricity Company, Southern Electricity Company, Palestinian Energy and Natural Resources Authority, and the Palestinian Electricity Regulatory Council.

This emphasis on storage systems stems from Qudra's recognition of the critical importance of provid-ing such technologies in the aftermath of infrastructure destruction and restrictions. It also under-scores Qudra's commitment within its affiliations with various public institutions, holding several local and regional positions, including membership on the Board of Directors of the Palestinian Renewable Energy Industries Union and participation in the Middle East Solar Energy Foundation.

### **War Ramifications**

The impact of the war on Gaza ripples through the maritime routes used by ships arriving from the East, crucial for sourcing materials for manufacturing solar energy equipment. This jeopardizes the local market's capacity to meet the growing demand for solar energy solutions. Qudra has utilized its expan-sive global network of factories to secure uninterrupted access to equipment for ongoing projects. Fur-thermore, it has placed emphasis on providing tailored solutions to counteract the absence of electricity infrastructure, prominently featuring mobile systems for both solar energy generation and storage.





Bank of Palestine is dedicated to fostering entrepreneurship in alignment with its vision for sustainable economic development in Palestine. The Bank has demonstrated this dedication through its establishment of the Ibtikar Fund in collaboration with various local and international private sector institutions, with an aim to enrich Palestine's entrepreneurial landscape by backing innovative projects.

Bank of Palestine actively supports the Ibtikar Fund by facilitating networking between entrepreneurs and the Fund's founding companies, aiming to propel the entrepreneurship and digital technology sectors forward in Palestine. Moreover, it fosters a connection between expatriates and their homeland by engaging them in economic endeavors.

The Ibtikar Fund concentrates on its objectives by investing in leading Palestinian startups specializing in digital technology. Ibtikar provides essential financing and practical assistance to these companies, empowering them to grow both domestically and internationally. By bridging the financing gap between the acceleration phase and subsequent stages, the Fund has facilitated Ibtikar portfolio companies in securing an additional USD 20 million from regional and international investors.

The companies within the Ibtikar Fund portfolio have played a pivotal role in generating over 500 direct jobs for highly skilled individuals, particularly youth, with 50% of them under the age of 30, and women occupying 30% of these positions. Additionally, one-third of the companies in the Ibtikar portfolio are led by women.

Operating across diverse sectors such as financial technology, marketing technology, e-commerce, real estate, health, and safety, the portfolio companies of the Ibtikar Fund have successfully expanded their sales operations into markets across the Middle East, North Africa, Europe, Latin America, and the United States.

# NOLANON



### Intersect in 2023

In 2023, Intersect intensified its entrepreneurship activities and programs, aligning with Bank of Palestine Group's strategy to promote the entrepreneurship sector and empower Palestinian entrepreneurs. This concerted effort aimed to activate the pivotal role of this sector in contributing to sustainable economic development. Throughout the year, we saw the successful completion of a suite of programs and the introduction of new initiatives, all geared towards ensuring the continued growth of this promising sector despite prevailing challenges.

### Supporting Innovators in Residency Programs for Tech Startups

During 2023, Intersect embarked on providing support services to the third cohort enrolled in the startup in residence incubation program. This cohort included Ayzeen, Crowdious, Deebak, Gamiphy, Nabeeh, Safra, and SHAMS-i. These companies dedicated their residency period to developing constructive technological solutions across various domains. Notably, teams Lahza and Dufaaty, graduates of Intersect's FinTech Hackathon in 2021, were selected for the acceleration program by ChangeLabs in Jordan. Furthermore, Dufaaty's team participated in the Palestine Monetary Authority (PMA) Sandbox facilitated by Intersect and supported by Bank of Palestine, focusing on testing the Dufaaty application under legal and regulatory frameworks supervised by the PMA.

Intersect also played host to five tech startup companies in Nablus, including Jusoor Labs, Guruhub, Edubook, Yummy, and GoMake. Additionally, four tech startup companies joined the residency in Ramallah, namely Foras, Salon Beauty Booking, Bazaard, and CVision. These endeavors reflect Intersect's commitment to fostering innovation and entrepreneurship across different regions.

Enhancing capabilities through strategic partnerships to further bolster its capabilities, Intersect received support services from the International Finance Corporation (IFC), a member of the World Bank Group, through the Entrepreneurship and Innovation Program. This collaboration aimed to refine the tech startup acceleration program and provide enhanced support services to enrolled groups in Nablus and Ramallah. By building a comprehensive framework, this partnership seeks to nurture tech startups at various growth stages, increase the number of successful ventures, foster collaboration with ecosystem partners, and expand the program's reach and impact.

### Support Building the Innovation and Startup Ecosystem

Intersect dedicates its efforts to enhancing the Palestinian entrepreneurship environment at all levels, working in collaboration with local and international partners who share its vision. The aim is to develop robust and reliable tools to support Palestinian entrepreneurs, investors, mentors, and innovation support institutions alike. In pursuit of bolstering the entrepreneurial and technological environment in Palestine, Intersect managed several projects during 2023 in partnership with various entities, including::

1. Palestine Ecosystem Building Initiative: Intersect Implemented a program aimed at enhancing the capabilities of Palestinian innovation and entrepreneurship support organizations, funded by the SPARK. In collaboration with Village Capital and its international experts, the program seeks to develop and diversify the services offered by these institutions to support entrepreneurs within their programs. The program includes conducting workshops for the teams of innovation and entrepreneurship support organizations from the West Bank, Gaza Strip, and Jerusalem, including Flow Accelerator, JEST, Palestine Polytechnic University Incubator, Palestine Information and Communication Technology Incubator (PICTI), Palestine Technopark, Station J, and University College of Applied Sciences (UCAS) Incubator.

- 2. RISE Palestine Initiative: In response to the ramifications of the war on Gaza and its impact on the entrepreneurship and technology sector in Palestine, Intersect worked towards the end of 2023 on designing the Rise Palestine program, initiated by Bank of Palestine. The program, scheduled to be launched in early 2024, aims to support the resilience of Palestine's innovation and startups ecosystem. It urgently collaborates with relevant institutions to mobilize support for young entrepreneurs and startups in the tech sector, contributing to the advancement of the tech and digital economy in Palestine. The program offers two main grants: the Team Grant targeting employees and freelancers of tech companies and projects affected by the war on Gaza, and the Startup Grant targeting tech startups in Gaza, the West Bank, and East Jerusalem. These startups have been severely impacted by the war's shock due to the lack of financial reserves and stable revenue sources. The grant aims to support the daily activities of nascent entrepreneurial ventures and enhance their sustainability, growth, and development.
- 3. ThriveTK Platform: Development of the ThriveTK portal by the end of 2023, an online platform showcasing technical talents in Palestine along with detailed data on the skills and experiences of talented individuals. The portal serves as the main gateway for companies seeking to recruit technical talents from Palestine. Expected to launch in June 2024, the electronic portal will feature developers, startups, technology companies, and universities.

### Supporting Access to Regional and Global Events

Intersect is dedicated to bridging Palestinian startups with the global entrepreneurship and innovation ecosystem through the development of programs, event organization, and active participation in international conferences. Employing a strategic approach, Intersect aligns itself with global trends, fosters partnerships, and guides incubated startups to adapt to the evolving landscape of sustainable global practices and environmental stewardship. In pursuit of this objective, Intersect has been actively engaged in numerous regional and international events:

- 1. COP28 Engagement: The United Nations Framework Convention on Climate Change Conference (COP28) provided a fertile platform for Intersect to catalyze positive change and align its initiatives with global sustainability objectives. At COP28, the Intersect team raised awareness about Palestine's entrepreneurship and innovation ecosystem, showcasing the Hub's programs, initiatives, and supportive projects aimed at nurturing the entrepreneurial landscape. The team notably underscored the significance of the Rise Palestine program in bolstering technology firms and professionals in Gaza and the West Bank. Intersect remains committed to leveraging opportunities stemming from such engagements to empower Palestinian entrepreneurs and startups, thereby enhancing their prospects for success.
- Abu Dhabi Financial Week: Bringing together leaders from hundreds of investment funds across diverse sectors, Abu Dhabi Financial Week aimed to champion innovation that contributes to a more sustainable global economy while enhancing economic well-being.
- 3. Memorandum of Understanding with Dubai Chamber of commerce: The signing of a Memorandum of Understanding with the Dubai Chamber was geared towards enhancing startups' access to the UAE market, experts, investors, and partnership opportunities. This collaboration is poised to amplify Intersect's effectiveness and foster meaningful relationships, paving the way for impactful deals beneficial to startups and the Palestinian entrepreneurship and innovation ecosystem.

126 Bank of Palestine Arrustinger 2021

Overview - Corporate Governance - Strategic Review - Operational Review - Bank of Palestine Group - Financial Statements

4. Execution of the LINK Program: To promote its presence in the UAE, Intersect is implementing the LINK program, primarily based in the technology park in Birzeit. This initiative aims to fortify connections between regional and international companies and technological talents in Palestine, thereby fostering economic diversification and propelling the digital economy forward. The program includes provision of fully equipped offices outfitted with cutting-edge devices and cybersecurity measures. Moreover, its synchronization with the UAE's time zone facilitates seamless communication and collaboration opportunities.

### Investing in the Next Generation of Entrepreneurs

In 2023, Intersect successfully concluded its Employment Training Program (Cybersecurity Fundamentals), providing aspiring entrepreneurs with essential skills for developing secure online products. Collaborating with leading trainers from Cystack, the program aimed to prepare participants for employment in startups, public, and private sectors. Its goal was to equip participants with the necessary training and expertise to thrive in both local and international job markets.

As an implementing partner of the SPARK project, funded by Google, Intersect played a crucial role in supporting activities within the Palestine Launchpad with Google program delivered by Udacity. This program aimed to equip Palestinian youth with the skills and networking opportunities necessary to access the global technology talent pool. Through grants, the program offers state-of-the-art coding subjects via Udacity's educational platform.

Intersect, a nonprofit business incubator, is dedicated to providing startups with the necessary resources for innovation. With branches strategically located in Ramallah and Nablus, Intersect aims to extend its reach to other Palestinian cities through its strategic partnership with Bank of Palestine. This collaboration allows it to leverage space in Bank branches, enhancing accessibility to the institution's services for every Palestinian entrepreneur and innovator.

Furthermore, Intersect actively supports Palestinian entrepreneurs and fosters the entrepreneurial ecosystem by cultivating a culture of collaboration, global thinking, and environmental sustainability. These principles serve as the foundation for addressing challenges, analyzing problems, and devising impactful solutions for Bank of Palestine Group.





BANK OF PALESTINE P.L.C

CONSOLIDATED FINANCIAL STATEMENTS

DECEMBER 31, 2023



ERNST & YOUNG – MIDDLE EAST (PALESTINE BRANCH)

P.O. Box 1373
PADICO House Building, 7<sup>th</sup> Floor
Al-Masyoun, Ramallah
State of Palestine

Tel: +972 2 242 1011 Fax: +972 2 242 2324 ramallah.office@ps.ey.com ey.com

C.R. No. 562201038

### Independent Auditor's Report

To the Shareholders of Bank of Palestine P.L.C

### **Qualified Opinion**

We have audited the consolidated financial statements of Bank of Palestine and its subsidiaries (collectively the "Bank"), which comprise the consolidated statement of financial position as at December 31, 2023, consolidated income statement, and the consolidated statement of comprehensive income, consolidated statement of changes in equity and consolidated statement of cash flows for the year then ended, and notes to the consolidated financial statements, including information about material accounting policies and information.

In our opinion, except for the potential effects of the matters described in the paragraph of the basis for the qualified opinion, the accompanying consolidated financial statements present fairly, in all material respects, the consolidated financial position of the Bank as at December 31, 2023, and its financial performance and its consolidated cash flows for the year then ended in accordance with the International Financial Reporting Standards (IFRSs).

### Basis for the Qualified Opinion

The Bank disclosed its gross total exposures in Gaza Strip and the related impairment provisions and the net book value of these exposures in Note (54) to the consolidated financial statements. These provisions have been calculated by management according to its best estimates which is based on the latest available information in light of the state of uncertainty beyond management's control due to the continuation of the war on Gaza Strip. As a result, we were unable to obtain sufficient audit evidence of the provisions recorded against the bank's assets in Gaza Strip as of December 31, 2023. Consequently, we were unable to determine whether it was necessary to make any adjustments to the consolidated statement of financial position as of December 31, 2023 as well as the consolidated income statement for the year then ended.

We conducted our audit in accordance with the International Standards on Auditing (ISAs). Our responsibilities under those standards are further described in the auditor's responsibilities for the audit of the consolidated financial statements section of our report. We are independent of the Bank in accordance with the International Ethics Standards Board for Accountants' Code of Ethics for Professional Accountants (IESBA Code) (including International Independence Standards), and we have fulfilled our other ethical responsibilities in accordance with the IESBA Code. We believe that the audit evidence we have obtained is sufficient and appropriate to provide a basis for our qualified opinion.

### **Key Audit Matters**

In addition to the matters described in the basis for the qualified opinion paragraph, we have identified the following issues as the key audit matters to be disclosed in our report. Key audit matters are those matters that, in our professional judgment, were of most significance in our audit of the consolidated financial statements for the current year. These matters were addressed in the context of our audit of the consolidated financial statements as a whole, and in forming our opinion thereon, and we do not provide a separate opinion on these matters. For each matter below, our description of how our audit addressed the matter is provided in that context.

We have fulfilled the responsibilities described in the auditor's responsibilities for the audit of the consolidated financial statements section of our report, including in relation to these matters, accordingly, our audit included the performance of procedures designed to respond to our assessment of the risks of material misstatement of the consolidated financial statements. The results of our audit procedures, including the procedures performed to address the matters below, provide the basis for our audit opinion on the consolidated financial statements.



Adequacy of provision of expected credit losses for credit facilities and Islamic financing

Key audit matter

How the key audit matter was addressed in the audit

The process of estimating the expected credit losses of customers' receivables and credit facilities in accordance with IFRS (9) is important, complex and requires a lot of diligence.

IFRS (9) requires the use of the ECL model, which requires the Bank's management to use many assumptions and estimates on determining both the timing and value of expected credit losses, in addition to applying diligence to determine the inputs to the impairment measurement process, including the valuation of collateral and the determination of the date of default.

Due to the importance of the provisions applied in IFRS (9) and credit exposures that form a major part of the Bank's assets, expected credit losses are considered as key audit matter.

As at December 31, 2023, the Bank's gross direct credit facilities and Islamic financing amounted to U.S. \$ 4,121,614,291 and the provision of expected credit losses amounted to U.S. \$ 264,714,268.

Accounting policies estimates and significant accounting judgments, disclosures of the ECL, and credit risk management are detailed in notes (3, 8, 48 and 54) to the consolidated financial statements.

Our audit procedures included assessing the controls on procedures for granting, recording and monitoring receivables and credit facilities, and the process of measuring ECL, including the requirements of Palestine Monetary Authority (PMA) to verify the effectiveness of the main controls in place, which determine the impairment in payables and direct credit facilities, and required provisions against them.

Our procedures for testing controls also included assessing whether key controls, in the aforementioned processes had been designed, applied and effectively implemented; in addition to performing the following assessment procedures:

- The Bank's policies related to the ECL provision in accordance with IFRS (9).
- Key assumptions and judgments related to the material increase in credit risk, the definition of default, and the use of macroeconomic inputs to verify that the ECL amounts recorded reflect the underlying credit quality and macroeconomic trends.
- The appropriateness of the Bank's staging.
- The appropriateness of determining Exposure at Default (EAD), including the consideration of the cash flows repayments and the resultant arithmetical calculations.
- The appropriateness of the Probability of Defaults (PD), Exposure at Default (EAD) and Loss Given Defaults (LGD) used for different exposures at different stages.
- The appropriateness and objectivity of the internal evaluation of credit facilities.
- The accuracy and appropriateness of ECL calculation process
- Credit facilities transferred between stages, and the determination basis of significant increase in credit facilities and financing risk in regard to timely identification with a significant deterioration in credit quality.
- ECL calculation for credit facilities determined to be individually impaired. We also obtained an understanding of the latest developments in estimated future cash flows, current financial position and any rescheduling or restructuring agreements.
- Procedures followed for collaterals valuation in accordance with the evaluation policies of the Bank.
- Assessed the adequacy of the disclosures to the consolidated financial statements to ensure compliance with IFRS (9).
- With regard to the future assumptions used by the Bank to calculate ECL, we have discussed these assumptions with management and we have compared these assumptions with the available information.



Other information included in the Bank's 2023 Annual Report

Other information consists of the information included in the Bank's 2023 Annual Report other than the consolidated financial statements and our auditor's report thereon. Management is responsible for the other information. The Bank's 2023 Annual Report is expected to be made available to us after the date of this auditor's report.

Our opinion on the consolidated financial statements does not cover the other information and we will not express any form of assurance conclusion thereon.

In connection with our audit of the consolidated financial statements, our responsibility is to read the other information identified above when it becomes available and, in doing so, consider whether the other information is materially inconsistent with the consolidated financial statements or our knowledge obtained in the audit or otherwise appears to be materially misstated.

Responsibilities of Management and the Board of Directors for the Consolidated Financial Statements

Management is responsible for the preparation and fair presentation of the consolidated financial statements in accordance with IFRSs, and for such internal control as management determines is necessary to enable the preparation of consolidated financial statements that are free from material misstatement, whether due to fraud or error.

In preparing the consolidated financial statements, management is responsible for assessing the Bank's ability to continue as a going concern, disclosing, as applicable, matters related to going concern and using the going concern basis of accounting unless management either intends to liquidate the Bank or to cease operations, or has no realistic alternative but to do so.

The Board of Directors is responsible for overseeing the Bank's financial reporting process.

Auditor's Responsibilities for the Audit of the Consolidated Financial Statements

Our objectives are to obtain reasonable assurance about whether the consolidated financial statements as a whole are free from material misstatement, whether due to fraud or error, and to issue an auditor's report that includes our opinion.

Reasonable assurance is a high level of assurance but is not a guarantee that an audit conducted in accordance with ISA will always detect a material misstatement when it exists. Misstatements can arise from fraud or error and are considered material if, individually or in the aggregate, they could reasonably be expected to influence the economic decisions of users taken on the basis of these consolidated financial statements.

As part of an audit in accordance with ISA, we exercise professional judgment and maintain professional skepticism throughout the audit. We also:

- Identify and assess the risks of material misstatement of the consolidated financial statements, whether due to fraud or error, design and perform audit procedures responsive to those risks, and obtain audit evidence that is sufficient and appropriate to provide a basis for our opinion. The risk of not detecting a material misstatement resulting from fraud is higher than for one resulting from error, as fraud may involve collusion, forgery, intentional omissions, misrepresentations, or the override of internal control.
- Obtain an understanding of internal control relevant to the audit in order to design audit
  procedures that are appropriate in the circumstances, but not for the purpose of
  expressing an opinion on the effectiveness of the Bank's internal control.
- Evaluate the appropriateness of accounting policies used and the reasonableness of accounting estimates and related disclosures made by management.



- Conclude on the appropriateness of management's use of the going concern basis of accounting and, based on the audit evidence obtained, whether a material uncertainty exists related to events or conditions that may cast significant doubt on the Bank's ability to continue as a going concern, If we conclude that a material uncertainty exists, we are required to draw attention in our auditor's report to the related disclosures in the consolidated financial statements or, if such disclosures are inadequate, to modify our opinion. Our conclusions are based on the audit evidence obtained up to the date of our auditor's report; however, future events or conditions may cause the Bank to cease to continue as a going concern.
- Evaluate the overall presentation, structure and content of the consolidated financial statements, including the disclosures, and whether the consolidated financial statements represent the underlying transactions and events in a manner that achieves fair presentation.
- Obtain sufficient appropriate audit evidence regarding the financial information of the
  entities or business activities within the Bank to express an opinion on the consolidated
  financial statements. We are responsible for the direction, supervision and performance
  of the group audit. We remain solely responsible for our audit opinion.

We communicate with the Board of Directors regarding, among other matters, the planned scope and timing of the audit and significant audit findings, including any significant deficiencies in internal control that we identify during our audit.

We also provide the Board of Directors with a statement that we have complied with relevant ethical requirements regarding independence, and to communicate with them all relationships and other matters that may reasonably be thought to bear on our independence, and where applicable, actions taken to eliminate threats or safeguard applied.

From the matters communicated with the Board of Directors, we determine those matters that were of most significance in the audit of the consolidated financial statements as at December 31, 2023 and are therefore the key audit matters. We describe these matters in our auditor's report unless law or regulation precludes public disclosure about the matter or when, in extremely rare circumstances, we determine that a matter should not be communicated in our report because the adverse consequences of doing so would reasonably be expected to outweigh the public interest benefits of such communication.

Ernst & Young – Middle East License # 206/2012

Salet repolati

Sa'ed Abdallah License # 105/2003

April 29, 2024 Ramallah - Palestine Consolidated Statement of Financial Position As at December 31, 2023

	Notos	2023	2022
	Notes	U.S. \$	U.S. \$
<u>ASSETS</u>			
Cash and balances with Palestine Monetary			
Authority	5	1,787,611,742	1,803,515,455
Balances, deposits and investments at			
banks and financial institutions	6	1,005,207,710	592,297,476
Financial assets at fair value through profit	_		
or loss	7	7,793,301	9,168,285
Direct credit facilities and Islamic financing	8	3,839,008,227	3,572,054,865
Financial assets at fair value through other	0	(0.000.4//	E0 E0/ 000
comprehensive income	9	60,898,466	59,526,233
Financial assets at amortized cost	10	159,354,233	241,306,472
Investment in associates and a joint	11	11 050 101	11 004 050
venture	11 12	11,858,121	11,996,852
Investment properties Property, plant and equipment and right of	12	24,776,440	22,930,742
use assets	13	102,657,226	109,275,425
Deferred tax assets	26	29,084,742	107,275,425
Projects in progress	14	2,268,294	649,543
Intangible assets	15	14,735,600	14,984,886
Other assets	16	80,806,646	50,254,623
Total assets	10	7,126,060,748	6,487,960,857
10(a) a330(3		7,120,000,740	0,407,700,037
LIABILITIES AND EQUITY			
Liabilities			
Palestine Monetary Authority's deposits	17	203,422,416	199,103,950
Banks and financial institutions' deposits	18	204,538,769	93,668,011
Customers' deposits	19	5,478,560,065	4,966,613,355
Cash margins	20	329,167,229	300,110,487
Subordinated loan	21	45,000,000	60,000,000
Loans and borrowings	22	74,045,601	77,656,331
Istidama Ioans from Palestine Monetary	23	22 405 524	32,110,614
Authority Deferred tax liabilities	23 26	23,405,534	32,110,014
Lease liabilities	26 24	2,686,546 27,094,674	30,105,511
	2 <del>4</del> 25	53,091,860	
Sundry provisions Taxes provisions	26	21,960,224	52,355,497 35,440,008
Other liabilities	27	102,727,448	94,874,472
Total liabilities	21	6,565,700,366	5,942,038,236
Equity		0,303,700,300	3,742,030,230
Paid-in share capital	1	230,677,334	223,958,577
Additional paid-in capital	28	29,575,688	29,575,688
Perpetual bonds	29	30,000,000	27,070,000
Statutory reserve	30	69,285,414	67,974,894
Voluntarily reserve	30	246,361	246,361
General Banking risks reserve	30	8,374,676	8,374,676
Pro-cyclicality reserve	30	40,000,000	40,000,000
Fair value reserve	9	(106,169)	3,344,655
Retained earnings		86,452,694	107,929,885
Equity attributable to the Bank's			
shareholders		494,505,998	481,404,736
Non-controlling interests	4	65,854,384	64,517,885
Total equity	•	560,360,382	545,922,621
Total liabilities and equity		7,126,060,748	6,487,960,857
. I I I I I I I I I I I I I I I I I I I		.,	-1.0.1.001001

### Bank of Palestine P.L.C

Consolidated Income Statement For the year ended December 31, 2023

-		2023	2022
	Notes	U.S. \$	U.S. \$
Interest income	32	228,394,210	190,311,172
Interest expense	33	(37,566,523)	(30,298,572)
Net interest income		190,827,687	160,012,600
Net financing and investment income	34	61,077,325	56,155,334
Net commissions income	35	38,099,503	40,114,898
Net interest, financing, investment and commissions income		290,004,515	256,282,832
Foreign currencies gains		26,709,780	28,036,643
Net gains from financial assets portfolio	36	2,627,960	1,384,594
Bank's share of results of associates and a joint venture	11	177,013	2,625,800
Revaluation of investment properties	12	181,533	(16,723)
Other revenues, net	37	8,103,011	9,230,606
Gross profit before expected credit losses provisions and other losses		327,803,812	297,543,752
Provision for expected credit losses on direct credit facilities and Islamic financing and other receivables, net	8 & 16	(100,009,801)	(24,637,541)
Provision for expected credit losses on investments, indirect credit facilities and Islamic financing, and other assets impairments, net	40	(35,702,367)	(3,816,883)
Gross profit		192,091,644	269,089,328
Expenses			
Personnel expenses	38	(88,436,910)	(85,654,173)
Other operating expenses	39	(67,667,316)	(58,201,126)
Depreciation and amortization	13 & 15	(17,991,164)	(17,871,196)
Palestine Monetary Authority's fines	41	(60,000)	(25,000)
Total expenses		(174,155,390)	(161,751,495)
Profit before taxes		17,936,254	107,337,833
Taxes expense	26	(1,445,740)	(40,691,196)
Profit for the year		16,490,514	66,646,637
•			
Attributable to:			
Equity holders of the Bank		13,105,203	60,912,868
Non-controlling interests	4	3,385,311	5,733,769
		16,490,514	66,646,637
Basic and diluted earnings per share attributable to equity holders of the Bank	43	0.04	0.26

# Consolidated Statement of Comprehensive Income For the year ended December 31, 2023

		2023	2022
	Note	U.S. \$	U.S. \$
Profit for the year Items of other comprehensive income: Items not to be reclassified to the consolidated income statement in subsequent periods: Change in fair value of financial assets through		16,490,514	66,646,637
other comprehensive income items		(3,484,624)	4,658,654
Other comprehensive income items for the year		(3,484,624)	4,658,654
Total comprehensive income for the year		13,005,890	71,305,291
Attributable to:			
Equity holders of the Bank		9,654,379	65,598,280
Non-controlling Interests	4	3,351,511	5,707,011
		13,005,890	71,305,291

## Consolidated Statement of Changes in Equity For the year ended December 31, 2023

Equity attributable to the Bank's shareholders												
						Reserves						
	Paid-in	Additional paid-				General				Equity	Non-	
	share	in	Perpetual			banking		Fair	Retained	holders of the	controlling	Total
	capital	capital	bond	Statutory	Voluntarily	risks	Pro-cyclicality	value	earnings	Bank	interests	equity
<u>2023</u>	U.S. \$	U.S. \$	U.S. \$	U.S. \$	U.S. \$	U.S. \$	U.S. \$	U.S. \$	U.S. \$	U.S. \$	U.S. \$	U.S. \$
Balance, beginning of the year	223,958,577	29,575,688		67,974,894	246,361	8,374,676	40,000,000	3,344,655	107,929,885	481,404,736	64,517,885	545,922,621
Profit for the year	-	-	-	-	-	-	-	-	13,105,203	13,105,203	3,385,311	16,490,514
Other comprehensive income				-				(3,450,824)		(3,450,824)	(33,800)	(3,484,624)
Total comprehensive income												
for the year	-	-	-	-	-	-	-	(3,450,824)	13,105,203	9,654,379	3,351,511	13,005,890
Transfers to reserves	-	-	-	1,310,520	-	-	-	-	(1,310,520)	-	-	-
Issuance of perpetual bond												
(note 29)	-	-	30,000,000	-	-	-	-	-		30,000,000	-	30,000,000
Interest on perpetual bond	-	-	-	-	-	-	-	-	(3,711,667)	(3,711,667)	-	(3,711,667)
Perpetual bond issuance fees	-	-	-	-	-	-	-	-	(450,000)	(450,000)	-	(450,000)
Cash dividends (note 31)	-	-	-	-	-	-	-	-	(22,395,858)	(22,395,858)	(2,015,012)	(24,410,870)
Stock dividends (note 31)	6,718,757	-	-	-	-	-	-	-	(6,718,757)	-	-	-
Fractions of stocks				-		-		-	4,408	4,408		4,408
Balance, end of the year	230,677,334	29,575,688	30,000,000	69,285,414	246,361	8,374,676	40,000,000	(106,169)	86,452,694	494,505,998	65,854,384	560,360,382

Equity attributable to the Bank's shareholders											
					Reserves						
	Paid-in share	Additional paid-			General Banking		Fair	Retained	Equity holders of	Non-controlling	Total
	capital	in capital	Statutory	Voluntarily	risks	Pro-cyclicality	value	earnings	the Bank	interests	equity
<u>2022</u>	U.S. \$	U.S. \$	U.S. \$	U.S. \$	U.S. \$	U.S. \$	U.S. \$	U.S. \$	U.S. \$	U.S. \$	U.S. \$
Balance, beginning of the year	217,433,527	29,575,688	61,883,607	246,361	10,311,877	40,000,000	(1,692,549)	77,612,532	435,371,043	60,728,386	496,099,429
Profit for the year	-	-	-	-	-	-	-	60,912,868	60,912,868	5,733,769	66,646,637
Other comprehensive income							4,685,412		4,685,412	(26,758)	4,658,654
Total comprehensive income											
for the year	-	-	-	-	-	-	4,685,412	60,912,868	65,598,280	5,707,011	71,305,291
Transfer of fair value reserve											
from sale of financial assets											
through other comprehensive	e							/			
income (note 9)	-	-	-	-	-	-	351,792	(351,792)	-	-	-
Transfers to reserves	-	-	6,091,287	-	(1,937,201)	-	-	(4,154,086)	-	-	-
Stock dividends (note 31)	6,525,050	-	-	-	-	-	-	(6,525,050)	-	-	-
Cash dividends (note 31)	-	-	-	-	-	-	-	(19,569,017)	(19,569,017)	(1,917,512)	(21,486,529)
Fractions of stocks								4,430	4,430		4,430
Balance, end of the year	223,958,577	29,575,688	67,974,894	246,361	8,374,676	40,000,000	3,344,655	107,929,885	481,404,736	64,517,885	545,922,621

#### Consolidated Statement of Cash Flows For the year ended December 31, 2023

	Note	2023 U.S. \$	2022 U.S. \$
Operating activities Profit for the year before taxes		17,936,254	107,337,833
Adjustments for: Depreciation and amortization Net gains from financial assets portfolio Provision for expected credit losses and other losses, net Finance cost on lease liabilities Sundry provisions Revaluation of investment properties, net Bank's share of results of associates and a joint venture Gains on disposal of property, plant and equipment and right of use		17,991,164 (2,627,960) 104,409,434 734,199 10,735,198 (181,533) (177,013)	17,871,196 (1,384,594) 28,454,424 781,680 10,641,157 16,723 (2,625,800)
assets Other non-cash items		(158,897) (2,051,715) 146,609,131	(273,412) (1,604,569) 159,214,638
Changes in assets and liabilities: Direct credit facilities and Islamic financing Statutory cash reserve Other assets Customers' deposits Istidama loans Cash margins Other liabilities		(366,518,702) (28,748,693) (31,825,496) 511,946,710 (8,705,080) 29,056,742 4,203,444	(145,632,517) (15,577,727) (5,772,750) (46,937,971) 9,803,062 8,522,211 (1,767,550)
Net cash flows from (used in) operating activities before taxes and paid provisions Taxes and advances payments Sundry provision payments Net cash flows from (used in) operating activities		256,018,056 (39,820,380) (9,998,835) 206,198,841	(38,148,604) (27,278,003) (9,268,983) (74,695,590)
Investing activities Purchase of financial assets at fair value through profit or loss and through other comprehensive income Sale of financial assets at fair value through profit or loss and through other comprehensive income Purchase of financial assets at amortized cost		(5,569,005) 2,066,459 (54,844,119)	(14,756,699) 2,195,555 (77,145,671)
Maturated financial assets at amortized cost Deposits at banks and financial institutions maturing in more than three months Changes in restricted balances of withdrawal Palestine Monetary Authority deposits for a period more than three months		137,486,396 (23,462,624) 916,346 (34,431,677)	66,330,000 (19,040,903) 8,007,986 2,683,728
Banks and financial institutions' deposits maturing in more than three months Investments management commission Stock dividends received Intangible assets Projects in progress Investment properties Purchase of property, plant and equipment Sale of property, plant and equipment Net cash flows from (used in) investing activities		(2,932,086) (465,081) 3,429,455 (2,095,721) (2,680,035) (1,810,165) (7,363,143) 305,255 8,550,255	(2,067,914) (544,438) 3,263,423 (2,699,011) (430,572) 2,958,000 (5,742,589) 417,564 (36,571,541)
Financing activities Lease liabilities payments Subordinated loan payment Cash dividends paid Loans and borrowings Interest paid on perpetual bond Issuance of perpetual bond, net of issuances fees Fractions of stock dividends sold		(5,234,582) (15,000,000) (23,768,316) (3,981,042) (3,529,777) 29,550,000 4,408	(4,694,147) (12,500,000) (21,587,892) 29,213,831
Net cash flows used in financing activities Increase (decrease) in cash and cash equivalents Cash and cash equivalents, beginning of the year Cash and cash equivalents, end of the year	42	(21,959,309) 192,789,787 1,616,419,703 1,809,209,490	(9,563,778) (120,830,909) 1,737,250,612 1,616,419,703
Interest expense paid Interest revenue received		44,128,941 226,294,253	38,932,857 252,452,643

Notes to the Consolidated Financial Statements December 31, 2023

#### 1. General

Bank of Palestine P.L.C (the Bank) was established in 1960 and was registered with the companies' controller office of the Palestinian National Authority in Gaza as a public shareholding limited company under registration no, (563200096) in accordance with Companies' Law of 1929 and its subsequent amendments. The Bank's shares were listed for trading at the Palestine Securities Exchange during 2005.

The authorized capital of the Bank consists of 300 million shares with a par value of U.S. \$ 1 per share, after it was increased from 250 million shares according to the decision of the extraordinary general assembly, which was held on April 5, 2023. The general assembly of the Bank approved in its ordinary meeting held on March 31, 2021, the increase of the paid-in capital of the Bank by a total of U.S.\$ 2,080,800 through stock dividends. In addition, the Bank signed an agreement during 2021 with French Proparco Corporation, in which the French Development Agency (FISEA), will invest an amount of U.S. \$ 7,272,727 in the Bank through a special issue of shares, bringing the paid-in share capital of the Bank to U.S. \$ 217,433,527 as at December 31, 2021. During its ordinary meeting held on April 19, 2022, the general assembly approved increasing the Bank's paid-in share capital by U.S. \$ 6,525,050 through stock dividends, increasing the paid-in share capital of the Bank to U.S. \$ 223,958,577 as at December 31, 2022. Additionally, during its ordinary meeting held on April 5, 2023, the general assembly approved increasing the Bank's paid-in capital by U.S. \$ 6,718,757 through stock dividends, increasing the paid-in capital of the Bank to U.S. \$ 230,677,334 as at December 31, 2023.

One of the most important objectives of the Bank is to carry out all of the Banking activities which include opening current account, letter of credit, accepting deposits and lending money through its branches spread in Palestine, which consists of (29) branches and (43) offices and one electronic office. The number of external representative offices of the Bank licensed by the Palestine Monetary Authority reached two, one in Dubai in the United Arab Emirates and the other in Chile, in which the later was closed during the year.

The number of branches of Arab Islamic Bank (a subsidiary) is (22) branches and (7) offices, in addition to one mobile office, one external representative office in Dubai in the United Arab Emirates, and a mobile branch.

Bank of Palestine has been classified as a Bank of systemic importance at the local level in accordance with the general framework of Banks of systemic importance approved by the Board of Directors of Palestine Monetary Authority (PMA).

The Bank's personnel (head quarter and branches) reached (1,790) employees and (1,799) employees as at December 31, 2023 and 2022, respectively. The subsidiaries' personnel reached (782) employees against (778) employees as at December 31, 2023 and 2022, respectively.

The consolidated financial statements were authorized for issuance by the Bank's Board of Directors during their meeting number (03/2024) dated April 25, 2024.

#### 2. Consolidated Financial Statements

The consolidated financial statements comprise the financial statements of the Bank and its subsidiaries as at December 31, 2023.

The Bank's ownership in the subsidiaries' share capital was as follows:

	Country of	Owne	rship	Subscribed capital		
	incorporation	9	6	U.S.	\$	
	and operations	2023	2022	2023	2022	
Arab Islamic Bank*	Palestine	52.06	52.06	101,119,252	96,219,252	
Al-Wasata Securities Company	Palestine	100	100	5,000,000	5,000,000	
PalPay Company**	Palestine	85	85	1,500,000	1,500,000	
2000 Company	Palestine	100	100	100,000	100,000	

- \* The ordinary general assembly of the Arab Islamic Bank, in its meeting held on March 28, 2023, decided to capitalize the amount of U.S. \$4,900,000 from retained earnings and included it to the capital base and distribute stock dividends to shareholders bringing the authorized and paid-in capital of the Bank as at December 31, 2023 to U.S. \$101,119,252.
- \*\* In compliance with the instructions of the PMA No. (2) of 2021 regarding the amendment of Instructions No. (1) of 2018 regarding licensing of payment services companies, the instructions stipulate that the Bank's contribution to PalPay must be reduced to less than 50% by the end of 2021. Negotiations are still ongoing between the Bank and PMA on these instructions. The Bank has not, until the date of approval of the consolidated financial statements, reduced its shareholding in PalPay Company.

The ordinary general assembly of PalPay, decided in its meeting held on October 5, 2023, to distribute dividends in the amount of U.S. \$ 650,000. The non-controlling interest's share of dividends amounted to U.S \$97,500.

The financial statements of the subsidiaries are consolidated with the Bank's financial statements based on the consolidation of a line-by-line basis of assets, liabilities and result of the Bank with the assets, liabilities, and results of subsidiaries after eliminating all intercompany balances and transactions between the Bank and its subsidiaries.

The reporting dates of the subsidiaries and the Bank are identical. When necessary, adjustments are made to the financial statements of subsidiaries to bring their accounting policies into line with the Bank's accounting policies.

#### 3. Accounting Policies

#### 3.1 Basis of preparation

The consolidated financial statements have been prepared in accordance with the International Financial Reporting Standards (IFRSs), as issued by the International Accounting Standards Board (IASB). The Bank complies with the applicable local laws and the instructions of the PMA.

The consolidated financial statements have been prepared on a historical cost basis, except for financial assets at fair value through profit or loss, financial assets at fair value through other comprehensive income, financial derivatives and investment properties that have been measured at fair value at the date of the consolidated financial statements.

The consolidated financial statements have been presented in US Dollar, which is the functional currency of the Bank.

#### 3.2 Basis of consolidation of financial statements

The consolidated financial statements comprise the financial statements of the Bank and its subsidiaries as at December 31, 2023. Control is achieved when the Bank is exposed, or has rights, to variable returns from its involvement with the investee and has the ability to affect those returns through its power over the subsidiaries.

Specifically, the Bank controls an investee if, and only if, the Bank has:

- Power over the investee (i.e., existing rights that give it the current ability to direct the relevant activities of the investee)
- Exposure, or rights, to variable returns from its involvement with the investee
- The ability to use its power over the investee to affect its returns.

When the Bank's ownership percentage in the invested company's capital is less than the majority, the Bank shall take into account all the facts and circumstances to assess whether control has been achieved over the investee company which includes the following:

- Contractual agreements with other shareholders of the investee company
- Rights resulting from other contractual agreements
- Bank voting rights and potential voting rights

The Bank re-assesses whether or not it controls investees if facts and circumstances indicate that there are changes to one or more of the three elements of control. Consolidation of subsidiaries begins when the Bank obtains control over the subsidiaries and ceases when the Bank loses control of the subsidiaries. Assets, liabilities, income and expenses of a subsidiary acquired or disposed of during the year are included in the consolidated financial statement from the date the Bank gains control until the date the Bank ceases to control the subsidiary. The effect of a change in the percentage of ownership in subsidiaries (without losing control of them) is recorded as transactions between owners.

Profits or losses and each other item of comprehensive income are charged to the shareholders' equity in the parent company and the rights of non-controlling interest, even if this results in a deficit in the rights balance of non-controlling interest. If necessary, the financial statements of the subsidiaries are amended to align their accounting policies with the accounting policies of the Bank. All assets, liabilities, equity, income and expenses, profit and loss and dividends related to transactions between the Bank and its subsidiaries are excluded.

All intra-Bank balances, transactions, unrealized gains and losses resulting from intra-Bank transactions and dividends are eliminated in full.

The non-controlling interest's share of losses is recorded even if there is a deficit in the non-controlling interest's equity.

In the event that the Bank loses control over its subsidiaries, the assets (including goodwill) and the liabilities of the subsidiary in addition to the book value of non-controlling interests are excluded. The surplus or deficit from disposal is recorded in the consolidated income statement. Any remaining investments are recorded at fair value.

#### 3.3 Changes in accounting policies

The accounting policies used in the preparation of the consolidated financial statements of the Bank are consistent with those used in the preparation of the annual consolidated financial statements for the prior year, except for the adoption of some amendments on the standards effective as of January 1, 2023 shown below:

#### International Tax Reform-Pillar Two Model Rules - Amendments to IAS (12)

The amendments to IAS (12) have been introduced in response to the OECD's BEPS Pillar Two rules and include:

- A mandatory temporary exception to the recognition and disclosure of deferred taxes arising from the jurisdictional implementation of the Pillar Two model rules; and
- Disclosure requirements for affected entities to help users of the financial statements better understand an entity's exposure to Pillar Two income taxes arising from that legislation, particularly before its effective date.

In periods in which Pillar Two legislation is (substantively) enacted but not yet effective, the amendment requires disclosure of known or reasonably estimable information that helps users of financial statements understand the entity's exposure arising from Pillar Two income taxes including both qualitative and quantitative information about its exposure to Pillar Two income taxes at the end of the reporting period. For example:

- a) Qualitative information such as how an entity is affected by Pillar Two legislation and the main jurisdictions in which exposures to Pillar Two income taxes might exist, and
- b) Quantitative information such as:
  - An indication of the proportion of an entity's profits that might be subject to Pillar Two income taxes and the average effective tax rate applicable to those profits; or
  - An indication of how the entity's overall effective tax rate would have changed if Pillar Two legislation had been effective.

Once the legislation is effective, additional disclosures are required for the current tax expense related to Pillar Two income taxes. The requirements apply for annual reporting periods beginning on or after January 1, 2023, but not for any interim periods ending on or before December 31, 2023.

The Bank has reviewed its corporate structure in light of the introduction of Pillar Two Model Rules in the various jurisdictions in which it operates. The Bank has determined that it will not be subject to Pillar Two taxes once the legislation becomes effective since its effective tax rate is above 26% in all the jurisdictions in which it operates. Therefore, as the related Pillar Two disclosures are not required, the amendments will have no impact on the Bank's consolidated financial statements at December 31, 2023.

## <u>Deferred tax related to assets and liabilities arising from a single transaction</u> - amendments to IAS (12)

In May 2021, the International Accounting Standards Board issued amendments to International Accounting Standard IAS (12), which narrow the scope of the initial recognition exception under IAS 12. As a result, the exception no longer applies to transactions that result in equal taxable and deductible temporary differences.

The amendments should be applied to transactions occurring on or after the beginning of the earliest comparative period presented. Additionally, at the start of the earliest comparative period presented, a deferred tax asset (provided there is sufficient taxable profit available) and a deferred tax liability for all deductible and taxable temporary differences associated with leases and the derecognition of liabilities must also be recognized.

These amendments were applied starting from January 1, 2023, and apply to changes in accounting policies and changes in accounting estimates occurring on or after the beginning of that period. Early application is permitted as long as it is disclosed.

These amendments did not have a material impact on the Bank's consolidated financial statements.

## <u>Disclosure of Accounting Policies - Amendments to IAS (1) and IFRS Practice</u> Statement (2)

The amendments to IAS (1) and IFRS Practice Statement (2) Making Materiality Judgements provide guidance and examples to help entities apply materiality judgements to accounting policy disclosures. The amendments aim to help entities provide accounting policy disclosures that are more useful by replacing the requirement for entities to disclose their 'significant' accounting policies with a requirement to disclose their 'material' accounting policies and adding guidance on how entities apply the concept of materiality in making decisions about accounting policy disclosures.

The amendments have had an impact on the Bank's disclosures of accounting policies, but not on the measurement, recognition, or presentation of any items in the Bank's consolidated financial statements.

#### IFRS (17) Insurance Contracts

IFRS (17) Insurance Contracts IFRS (17) is effective for reporting periods beginning on or after January 1, 2023. IFRS (17) applies to all types of insurance contracts (i.e., life, non-life, direct insurance and re-insurance), regardless of the type of entities that issue them, as well as to certain guarantees and financial instruments with discretionary participation features. Limited scope exceptions apply.

Other than the exceptions outlined below, the Bank has not identified contracts that result in the transfer of significant insurance risk, and therefore it has concluded that IFRS (17) does not have a material impact on the consolidated financial statements for the year ended December 31, 2023.

As part of this determination, the Bank assessed credit cards and similar products that include insurance coverage. IFRS (17) excludes from its scope credit card contracts (and other similar contracts that provide credit or payment arrangements) that meet the definition of an insurance contract if, and only if, the entity does not reflect an assessment of the insurance risk associated with an individual customer in setting the price of the contract with that customer. The Bank has determined that insurance risk associated with an individual customer has not been assessed in setting the price of the contracts as these products are offered at the same price to all applicants, and therefore they are exempt from IFRS (17).

For loan contracts that meet the definition of an insurance contract but limit the compensation for insured events to the amount otherwise required to settle the policyholder's obligation created by the contract, e.g., a loan with waiver on death, there is a choice to apply either IFRS (9) or IFRS (17) to such contracts. This choice is made at a portfolio level and is irrevocable. The Bank has made an irrevocable choice to apply IFRS (9) to each portfolio of these products.

Other amendments and interpretations apply for the first time in 2023, but do not have an impact on the Bank's consolidated financial statements.

#### Definition of Accounting Estimates - Amendments to IAS (8)

In February 2021, the IASB issued amendments to IAS (8), in which it introduces a definition of 'accounting estimates'. The amendments clarify the distinction between changes in accounting estimates and changes in accounting policies and the correction of errors. Also, they clarify how entities use measurement techniques and inputs to develop accounting estimates.

The amendments are effective for annual reporting periods beginning on or after January 1, 2023 and apply to changes in accounting policies and changes in accounting estimates that occur on or after the start of that period. Earlier application is permitted as long as this fact is disclosed.

The amendments are not expected to have a material impact on the Bank's consolidated financial statements.

3.4 International Financial Reporting Standards, new interpretations and amendments issued but not yet effective

International financial standards and amendments issued but not yet effective until the date of the consolidated financial statements are listed below, and the Bank will apply these standards and amendments starting from the date of mandatory application:

#### Amendments to IFRS (16): Lease Liability in a Sale and Leaseback

In September 2022, the IASB issued amendments to IFRS (16) to specify the requirements that a seller-lessee uses in measuring the lease liability arising in a sale and leaseback transaction, to ensure the seller-lessee does not recognize any amount of the gain or loss that relates to the right of use it retains.

The amendments are effective for annual reporting periods beginning on or after January 1, 2024, and must applied retrospectively to sale and leaseback transactions entered into after the date of initial application of IFRS (16). Earlier application is permitted, and that fact must be disclosed.

The amendments are not expected to have a material impact on the Bank's consolidated financial statements.

#### Amendments to IAS (1): Classification of Liabilities as Current or Non-current

In January 2020 and October 2022, the IASB issued amendments to paragraphs 69 to 76 of IAS (1) to specify the requirements for classifying liabilities as current or non-current. The amendments clarify:

- What is meant by a right to defer settlement
- That a right to defer must exist at the end of the reporting period
- That classification is unaffected by the likelihood that an entity will exercise its deferral right
- That only if an embedded derivative in a convertible liability is itself an equity instrument would the terms of a liability not impact its classification

In addition, a requirement has been introduced to require disclosure when a liability arising from a loan agreement is classified as non-current and the entity's right to defer settlement is contingent on compliance with future covenants within twelve months.

The amendments are effective for annual reporting periods beginning on or after January 1, 2024 and must be applied retrospectively. The Bank is currently assessing the impact the amendments will have on current practice and whether existing loan agreements may require renegotiation.

The amendments are not expected to have a material impact on the Bank's consolidated financial statements.

#### Supplier Finance Arrangements - Amendments to IAS (7) and IFRS (7)

In May 2023, the IASB issued amendments to IAS (7) Statement of Cash Flows and IFRS (7) Financial Instruments: Disclosures to clarify the characteristics of supplier finance arrangements and require additional disclosure of such arrangements. The disclosure requirements in the amendments are intended to assist users of financial statements in understanding the effects of supplier finance arrangements on an entity's liabilities, cash flows and exposure to liquidity risk.

The amendments will be effective for annual reporting periods beginning on or after January 1, 2024. Early adoption is permitted but will need to be disclosed.

The amendments are not expected to have a material impact on the Bank's consolidated financial statements.

#### 3.5 Material Accounting Policy Information

Revenues recognition

#### The effective interest rate method

According to IFRS (9) Interest income is recorded using the effective interest rate (EIR) method for all financial instruments measured at amortized cost, financial instruments designated at Fair value through profit or loss (FVTPL). Interest income on interest bearing financial assets measured at Fair value through other comprehensive income (FVOCI) under IFRS (9).

The EIR is the rate that exactly discounts estimated future cash receipts through the expected life of the financial instrument or, when appropriate, a shorter period, to the net carrying amount of the financial asset.

The EIR (and therefore, the amortized cost of the asset) is calculated by taking into account any discount or premium on acquisition, fees and costs that are an integral part of the EIR. The Bank recognizes interest income using a rate of return that represents the best estimate of a constant rate of return over the expected life of the loan. Hence, it recognizes the effect of potentially different interest rates charged at various stages, and other characteristics of the product life cycle (including prepayments, penalty interest and charges).

If expectations regarding the cash flows on the financial asset are revised for reasons other than credit risk. The adjustment is booked as a positive or negative adjustment to the carrying amount of the asset in the consolidated statement of financial position with an increase or reduction in interest income. The adjustment is subsequently amortized through interest and similar income in the consolidated other comprehensive income statement.

#### Interest and similar income and expense

For all financial instruments measured at amortized cost, financial instruments designated at FVOCI and FVTPL, interest income or expense is recorded using the EIR.

The calculation takes into account all of the contractual terms of the financial instrument (for example, prepayment options) and includes any fees or incremental costs that are directly attributable to the instrument and are an integral part of the EIR, but not future credit losses.

When the recorded value of a financial asset or a Bank of similar financial assets has been reduced by an impairment loss, interest income continues to be recognized using the rate of interest used to discount the future cash flows for the purpose of measuring the impairment loss.

#### Fee and commission income

The Bank earns fee and commission income from a diverse range of financial services it provides to its customers. Fee and commission income are recognized at an amount that reflects the consideration to which the Bank expects to be entitled in exchange for providing the services. The performance obligations, as well as the timing of their satisfaction, are identified, and determined, at the inception of the contract. The Bank's revenue contracts do not include multiple performance obligations.

When the Bank provides a service to its customers, consideration is invoiced and generally due immediately upon satisfaction of a service provided at a point in time or at the end of the contract period for a service provided over time.

The Bank has generally concluded that it is the principal in its revenue arrangements because it typically controls the services before transferring them to the customer.

Fee and commission income from providing services where performance obligations are satisfied at a limited period of time

These fees include what is collected through services provided during a specific period of time, as they are calculated for the same period, and include credit commissions and fees for providing the custodian service so that the customer receives and benefits from the benefits provided by the Bank at the same time.

The Bank's fees and commissions for services that are recognized over a specific period of time include:

Custodian fees: The Bank charges a fixed annual fee for providing custodian services to its clients, which includes custody of the securities purchased and processing any income from dividends and interest payments. The customer's share of these services is transferred evenly over the service period, and this fee is recognized as revenue evenly over that period, based on the time elapsed.

Credit fees that are an integral part of financial instruments such as loan grant fees, potentially exploited loan commitment fees and other related credit fees. Since the benefit of the services is transferred to the customer equally over a specified period, the fee is recognized as revenue on a straight-line basis.

Fee and commission income from providing services where performance obligations are satisfied at a point in time

Fees and commissions from providing services are recognized at a particular time once the Bank fulfills the performance obligations and transfers control of these services to the customer. This typically occurs when a transaction or service is completed, or for a fee associated with a particular performance, after performance criteria have been met. These include fees and commissions arising from negotiating or participating in a negotiation for a third party, such as a brokerage, whereby the Bank is obligated to successfully complete the transaction specified in the contract.

Brokerage fees: The Bank buys and sells securities on behalf of its clients and charges a fixed commission for each transaction. The obligation of the Bank is to execute these trades on behalf of the customer and the revenue is recognized as soon as each trade is executed (on the trade date) so that the commission is paid on the trade date. The Bank pays sales commission to agents on each deal for some of the brokerage work it does.

The Bank has chosen to apply the optional practical method, which allows it to calculate the commission immediately because its amortization period is one year or less.

#### Contract balances

The following are recognized in the consolidated statement of financial position:

- 'Fees and commissions receivables' included under 'Other assets', which represent the Bank's right to an amount of consideration that is unconditional (i.e., only the passage of time is required before payment of the consideration is due). These are measured at amortized cost and subject to the provision of expected credit losses.
- 'Unearned fees and commissions' included under 'Other liabilities', which represent the Bank's obligation to transfer services to a customer for which the Bank has received consideration (or an amount of consideration is due) from the customer. A liability for unearned fees and commissions is recognized when the payment is made or the payment is due (whichever is earlier). Unearned fees and commissions are recognized as revenue when (or as) the Bank performs.

#### Net trading income

Net trading income includes all gains and losses from changes in fair value and the related interest income or expense and dividends, for financial assets and financial liabilities held for trading.

#### Dividend income

Profits or losses from trading investments in financial assets are realized upon completion of the trading process, and dividends from investee companies are recognized when the right to receive the dividends is established.

Net loss on financial assets and liabilities designated at fair value through profit or loss

Net loss on financial instruments at FVTPL represents non-trading derivatives held for risk management purposes used in economic hedge relationship but not qualifying for hedge accounting relationships, financial assets and financial liabilities designated as at FVTPL and also non-trading assets measured at FVTPL, as required by or elected under IFRS 9. The line item includes fair value changes, interest, dividends and foreign exchange differences.

Net loss on derecognition of financial assets measured at amortized cost or FVOCI

Net loss on derecognition of financial assets measured at amortized cost includes loss (or income) recognized on sale or derecognition of financial assets measured at amortized costs calculated as the difference between the book value (including impairment) and the proceeds received.

#### Service and rent revenues

Leases in which the risks and rewards of ownership are not transferred from the lessor to the lessee are classified as operating leases. The cost incurred in operating leases contracts is added to the carrying value of the leased asset and is recognized as rental income over the period of the lease contract.

#### Financial Instruments - Initial Recognition

#### Date of recognition

Financial assets and liabilities, with the exception of loans and advances to customers and balances due to customers, are initially recognized on the trade date, i.e., the date that the Bank becomes a party to the contractual provisions of the instrument. This includes regular way trades: purchases or sales of financial assets that require delivery of assets within the time frame generally established by regulation or convention in the marketplace. Loans and advances to customers are recognized when funds are transferred to the customers' accounts. The Bank recognizes balances due to customers when funds are transferred to the Bank.

#### Initial measurement of financial instruments

The classification of financial instruments at initial recognition depends on their contractual terms and the business model for managing the instruments. Financial instruments are initially measured at their fair value, except in the case of financial assets and financial liabilities recorded at FVTPL, transaction costs are added to, or subtracted from, this amount. Trade receivables are measured at the transaction price. When the fair value of financial instruments at initial recognition differs from the transaction price, the Bank accounts for the Day 1 profit or loss, as described below.

#### Day 1 profit or loss

When the transaction price of the instrument differs from the fair value at origination and the fair value is based on a valuation technique using only inputs observable in market transactions, the Bank recognizes the difference between the transaction price and fair value in net trading income. In those cases where fair value is based on models for which some of the inputs are not observable, the difference between the transaction price and the fair value is deferred and is only recognized in profit or loss when the inputs become observable, or when the instrument is derecognized.

#### Measurement categories of financial assets and liabilities

The Bank classifies its financial assets (Debt Instruments) based on the business model for managing the assets and the asset's contractual terms, measured at either:

- Amortized cost
- FVOCI
- FVTPL

The Bank classifies and measures its derivative and trading portfolio at FVTPL. The Bank may designate financial instruments at FVTPL, if so doing eliminates or significantly reduces measurement or recognition inconsistencies.

Financial liabilities, other than loan commitments and financial guarantees, are measured at amortized cost or at FVTPL when they are held for trading and derivative instruments or the fair value designation is applied.

#### Financial Assets and Liabilities

The Bank only measures due from Banks, loans and advances to customers and other financial investments at amortized cost if both of the following conditions are met:

 The financial asset is held within a business model with the objective to hold financial assets in order to collect contractual cash flows.

The contractual terms of the financial asset give rise on specified dates to cash flows that are solely payments of principal and interest (SPPI) on the principal amount outstanding.

The details of these conditions are outlined below:

#### Business model assessment

The Bank determines its business model at the level that best reflects how it manages Banks of financial assets to achieve its business objective.

The Bank's business model is not assessed on an instrument-by-instrument basis, but at a higher level of aggregated portfolios and is based on observable factors such as:

- How the performance of the business model and the financial assets held within that business model are evaluated and reported to the entity's key management personnel
- The risks that affect the performance of the business model (and the financial assets held within that business model) and the way those risks are managed
- How managers of the business are compensated (for example, whether the compensation is based on the fair value of the assets managed or on the contractual cash flows collected)
- The expected frequency, value and timing of sales are also important aspects of the Bank's assessment.

The Business model assessment depends on reasonably expected scenarios without taking into consideration the "worse case" or "stress test" scenarios.

If cash flows after initial recognition are realized in a way that is different from the Bank's original expectations, the Bank does not change the classification of the remaining financial assets held in that business model, but incorporates such information when assessing newly originated or newly purchased financial assets for latest periods.

#### The SPPI test

As a second step of its classification process the Bank assesses the contractual terms of financial assets to identify whether they meet the SPPI test.

'Principal' for the purpose of this test is defined as the fair value of the financial asset at initial recognition and may change over the life of the financial asset (for example, if there are repayments of principal or amortization of the premium/discount).

The most significant elements of interest within a lending arrangement are typically the consideration for the time value of money and credit risk. To make the SPPI assessment, the Bank applies judgement and considers relevant factors such as the currency in which the financial asset is denominated, and the period for which the interest rate is set.

In contrast, contractual terms that introduce a more than de minimis exposure to risks or volatility in the contractual cash flows that are unrelated to a basic lending arrangement do not give rise to contractual cash flows that are solely payments of principal and interest on the amount outstanding. In such cases, the financial asset is required to be measured at FVTPL.

#### <u>Derivatives recorded at fair value through profit or loss</u>

A derivative is a financial instrument or other contract with all three of the following characteristics:

 Its value changes in response to the change in a specified interest rate, financial instrument price, commodity price, foreign exchange rate, index of prices or rates, credit rating or credit index, or other variable, provided that, in the case of a nonfinancial variable, it is not specific to a party to the contract.

It requires no initial net investment or an initial net investment that is smaller than would be required for other types of contracts expected to have a similar response to changes in market factors.

It is settled at a future date.

The Bank enters into derivative transactions with various counterparties. These include interest rate swaps, futures and cross-currency swaps. Derivatives are recorded at fair value and carried as assets when their fair value is positive and as liabilities when their fair value is negative. Changes in the fair value of derivatives are included in net trading income unless hedge accounting is applied.

#### Equity instruments at FVOCI

Upon initial recognition, the Bank occasionally elects to classify irrevocably some of its equity investments as equity instruments at FVOCI when they meet the definition of definition of Equity under IAS (32) Financial Instruments: Presentation and are not held for trading. Such classification is determined on an instrument-by-instrument basis.

Gains and losses on these equity instruments are never recycled to the consolidated income statement. Dividends are recognized in consolidated income statement as other operating income when the right of the payment has been established, except when the Bank benefits from such proceeds as a recovery of part of the cost of the instrument, in which case, such gains are recorded in OCI. Equity instruments at FVOCI are not subject to an impairment assessment.

#### Financial assets at fair value through profit or loss

Financial assets and financial liabilities at FVTPL are recorded in the consolidated statement of financial position at fair value. Changes in fair value are recorded in Consolidated income statement with the exception of movements in fair value of liabilities designated at FVTPL due to changes in the Bank's own credit risk. Such changes in fair value are recorded in the Own credit reserve through OCI and do not get recycled to the Consolidated income statement.

Interest earned or incurred on instruments designated at FVTPL is accrued in interest income or interest expense, respectively, using the EIR, taking into consideration any discount/ premium and qualifying transaction costs being an integral part of instrument. Interest earnt on assets mandatorily required to be measured at FVTPL is recorded using contractual interest rate. Dividend income from equity instruments measured at FVTPL is recorded in Consolidated income statement as other operating income when the right to the payment has been established.

#### Financial assets at amortized cost

They are the financial assets that the bank's management aims, according to its business model, to keep in order to collect contractual cash flows, which are represented by payments of principal and interest on the outstanding debt balance.

Financial assets are recognized upon purchase at cost plus acquisition expenses, and the premium/discount is amortized using the effective interest method, debited to or credited on the interest account, and any provisions resulting from impairment are deducted according to the calculation of the expected credit loss, and the expected credit loss is recorded in the consolidated income statement.

The amount of impairment in the value of financial assets at amortized cost represents the expected credit loss for financial assets at amortized cost.

It is not permissible to reclassify any financial assets from / to this item except in the cases specified in the International Financial Reporting Standards (and in the event that any of these assets is sold before its maturity date, the result of the sale is recorded in the consolidated income statement in a separate line item and disclosed in accordance with the requirements of the reporting standards international finance in particular).

#### Financial guarantees, letters of credit and unutilized facilities ceilings

The Bank issues financial guarantees, letters of credit and loan commitments. Financial guarantees are initially recognized in the consolidated financial statements (within other liabilities) at fair value, being the premium received. Subsequent to initial recognition, the Bank's liability under each guarantee is measured at the higher of the amount initially recognized less cumulative amortization recognized in the consolidated income statement as provision for expected credit losses.

The premium received is recognized in the consolidated income statement net of fees and commission income on a straight-line basis over the life of the guarantee.

Undrawn loan commitments and letters of credits are commitments under which, over the duration of the commitment, the Bank is required to provide a loan with pre-specified terms to the customer. These contracts are in the scope of the ECL requirements.

The Bank occasionally issues loan commitments at below market interest rates drawdown. Such commitments are subsequently measured at the higher of the amount of the ECL and the amount initially recognized less, when appropriate, the cumulative amount of income recognized.

#### Derecognition of financial assets and liabilities

Derecognition due to substantial modification of terms and conditions

The Bank derecognizes a financial asset, such as a loan to a customer, when the terms and conditions have been renegotiated to the extent that, substantially, it becomes a new loan, with the difference recognized as a derecognition gain or loss, to the extent that an impairment loss has not already been recorded. The newly recognized loans are classified as Stage (1) for ECL measurement purposes.

If the modification does not result in cash flows that are substantially different, the modification does not result in derecognition.

Based on the change in cash flows discounted at the original EIR, the Bank records a modification gain or loss, to the extent that an impairment loss has not already been recorded.

Derecognition other than for substantial modification.

#### A. Financial assets

A financial asset (or, where applicable, a part of a financial asset or part of a Bank of similar financial assets) is derecognized when the rights to receive cash flows from the financial asset have expired. The Bank also derecognizes the financial asset if it has both transferred the financial asset and the transfer qualifies for derecognition.

The Bank has transferred the financial asset if, and only if, either:

 The Bank has transferred its contractual rights to receive cash flows from the financial asset

Or

 It retains the rights to the cash flows but has assumed an obligation to pay the received cash flows in full without material delay to a third party under a 'pass-through' arrangement.

Pass-through arrangements are transactions whereby the Bank retains the contractual rights to receive the cash flows of a financial asset (the 'original asset'), but assumes a contractual obligation to pay those cash flows to one or more entities (the 'eventual recipients'), when all of the following three conditions are met:

- The Bank has no obligation to pay amounts to the eventual recipients unless it has collected equivalent amounts from the original asset, excluding short-term advances with the right to full recovery of the amount lent plus accrued interest at market rates.
- The Bank cannot sell or pledge the original asset other than as security to the eventual recipients.
- The Bank has to remit any cash flows it collects on behalf of the eventual recipients without material delay. In addition, the Bank is not entitled to reinvest such cash flows, except for investments in cash or cash equivalents including interest earned, during the period between the collection date and the date of required remittance to the eventual recipients.

A transfer only qualifies for derecognition if either:

- The Bank has transferred substantially all the risks and rewards of the asset

Or

 The Bank has neither transferred nor retained substantially all the risks and rewards of the asset, but has transferred control of the asset.

The Bank considers control to be transferred if and only if, the transferee has the practical ability to sell the asset in its entirety to an unrelated third party and is able to exercise that ability unilaterally and without imposing additional restrictions on the transfer.

When the Bank has neither transferred nor retained substantially all the risks and rewards and has retained control of the asset, the asset continues to be recognized only to the extent of the Bank's continuing involvement, in which case, the Bank also recognizes an associated liability. The transferred asset and the associated liability are measured on a basis that reflects the rights and obligations that the Bank has retained. Continuing involvement that takes the form of a guarantee over the transferred asset is measured at the lower of the original carrying amount of the asset and the maximum amount of consideration the Bank could be required to pay.

If continuing involvement takes the form of a written or purchased option (or both) on the transferred asset, the continuing involvement is measured at the value the Bank would be required to pay upon repurchase, the Bank continues to recognize the fair value of the transferred asset or a purchase option (whichever is lower).

#### B. Financial liabilities

A financial liability is derecognized when the obligation under the liability is discharged, cancelled or expires. Where an existing financial liability is replaced by another from the same lender on substantially different terms, or the terms of an existing liability are substantially modified, such an exchange or modification is treated as a derecognition of the original liability and the recognition of a new liability. The difference between the carrying value of the original financial liability and the consideration paid is recognized in consolidated income statement.

Impairment of financial assets

Overview of the ECL principles

The Bank recorded the allowance for expected credit losses for all loans and other debt financial assets not held at FVTPL, together with loan commitments and financial guarantee contracts (financial instruments).

Equity instruments are not subject to impairment test under IFRS (9).

The expected credit loss allowance is based on the credit losses expected to occur over the life of the asset, and if there has been no significant change in credit risk from the date of initial recognition, the allowance is based on the expected credit loss for a period of 12 months.

The 12-month expected credit loss is the portion of the expected credit loss over the life of the asset resulting from default events in financial instruments that may occur within 12 months from the date of the consolidated financial statements.

Expected credit losses are calculated for the entire life of the credit exposure and 12-months expected credit losses based on the nature of the financial instruments.

The Bank established a policy to perform an assessment, at the end of each reporting period, of whether a financial instrument's credit loss has increased significantly since initial recognition, by considering the change in the risk of default occurring over the remaining life of the financial instrument.

Based on the above process, the Bank groups its financial assets into stage (1), stage (2) and stage (3), as described below:

- Stage (1) When financial assets that its credit risk haven't increased dramatically since initial recognition, the Bank recognizes an allowance based on 12m ECLs.
- Stage (2) When a financial asset has shown a significant increase in credit risk since origination, the Bank records an allowance for the LTECLs.
- Stage (3) Financial assets considered credit impaired. The Bank records an allowance for the LTECLs.

For financial assets for which the Bank has no reasonable expectations of recovering either the entire outstanding amount, or a portion thereof, the gross carrying amount of the financial asset is reduced. This is considered a (partial) derecognition of the financial asset.

#### The calculation of ECLs

The Bank calculates ECLs based on three probability-weighted scenarios to measure the expected cash shortfalls, discounted at an approximation of the EIR, A cash shortfall is the difference between the cash flows that are due to an entity in accordance with the contract and the cash flows that the entity expects to receive.

The mechanics of the ECL calculations are outlined below and the key elements are as follows:

PD The Probability of Default is an estimate of the likelihood of default over a given time horizon. A default may only happen at a certain time over

the assessed period, if the facility has not been previously derecognized

and is still in the portfolio.

EAD The Exposure at Default is an estimate of the exposure at a future

default date, taking into account expected changes in the exposure after the reporting date, including repayments of principal and interest, whether scheduled by contract or otherwise, expected drawdowns on

committed facilities, and accrued interest from deferred payments.

LGD The Loss Given Default is an estimate of the loss arising in the case

where a default occurs at a given time. It is based on the difference between contractual cash flows due and those that the lender would expect to receive, including from the realization of any collateral. It is

usually expressed as percentage of the EAD.

When estimating the ECLs, the Bank considers three scenarios (a base case, best and worst). Each of these is associated with different percentages of PDs, EADs and LGDs.

The mechanics of the ECL method are summarized below:

Stage (1) The 12mECL is calculated as the portion of LTECLs that represents the

ECLs that result from default events on a financial instrument that are possible within the 12 months after the reporting date. The Bank calculates the 12mECL allowance based on the expectation of a default occurring in the 12 months following the reporting date. These expected 12-month default probabilities are applied to a forecast EAD and multiplied by the expected LGD and discounted by an approximation to the original EIR. This calculation is made for each of the three

scenarios, as explained above.

Stage (2) When a financial asset has shown a significant increase in credit risk

since origination, the Bank records an allowance for the LTECLs. The mechanics are similar to those explained above, including the use of multiple scenarios, but PDs and LGDs are estimated over the lifetime of the instrument. The expected cash shortfalls are discounted by an

approximation to the original EIR.

#### Stage (3)

For financial assets considered credit-impaired, the Bank recognizes the lifetime expected credit losses for these loans. The method is similar to that for Stage (2) assets, with the PD set at 100% and the PD is larger than stage (1) and 2.

# Loan commitments and letters of credit

When estimating LTECLs for undrawn loan commitments, the Bank estimates the expected portion of the loan commitment that will be drawn down over its expected life. The ECL is then based on the present value of the expected shortfalls in cash flows if the financial asset is drawn down, based on a probability-weighting of the three scenarios. The expected cash shortfalls are discounted at an approximation to the expected EIR on the commitment.

#### Credit cards and other revolving credit facilities

The Bank's products include a number of cards and credit facilities granted to individuals and companies, in which the Bank has the right to cancel and/or reduce the facilities with one day's notice. The Bank does not limit the credit losses exposed to the contractual notice period, but instead calculates the expected credit losses over a period that reflects the Bank's expectations of the customer's behavior, the possibility of default and the Bank's future risk mitigation measures, which can include limiting or canceling the facilities.

The continuous assessment of the existence of a significant increase in the credit risk of the revolving credit facilities is similar to the assessments applied to other loans. This is based on shifts in the customer's internal credit score.

The interest rate used to discount ECL for credit cards is the effective interest rate.

Expected credit losses, including the estimate of the expected period of exposure and the discount rate, are calculated on an individual basis.

#### Forward looking information

In its ECL model, the Bank relies on a broad range of forward-looking information as economic inputs, such as:

- GDP growth
- Unemployment rates

The inputs and models used for calculating ECLs may not always capture all characteristics of the market at the date of the consolidated financial statements. To reflect this, qualitative adjustments or overlays are occasionally made as temporary adjustments when such differences are significantly material.

#### Collateral valuation

To mitigate its credit risks on financial assets, the Bank seeks to use collateral, where possible. The collateral comes in various forms, such as cash, financial securities, letters of credit/guarantees, real estate, receivables, inventories, other non-financial assets and credit enhancements such as netting agreements. The Bank's accounting policy for collateral assigned to it through its lending arrangements under IFRS (9) is the same is it was under IAS (39) and PMA instructions.

Collateral, unless repossessed, is not recorded on the Bank's consolidated statements of financial position. However, the fair value of collateral affects the calculation of ECLs. It is generally assessed, at a minimum, at inception and re-assessed on a regular basis. However, some collateral, for example, cash or financial securities relating to margining requirements, is valued daily basis.

To the extent possible, the Bank uses active market data for valuing financial assets held as collateral. Other financial assets which do not have readily determinable market values are valued using appropriate methods. Non-financial collateral, such as real estate, is valued based on data provided by third parties such as mortgage appraisers.

#### Collaterals repossessed

The Bank's policy is to determine whether a repossessed asset can be best used for its internal operations or should be sold taking into consideration the relevant PMA instructions. Assets determined to be useful for the internal operations are transferred to their relevant asset category at the lower of their repossessed value or the carrying value of the original secured asset. Assets for which selling is determined to be a better option are categorized as assets held for sale at their fair value (if financial assets) and fair value less cost to sell for non-financial assets at the repossession date, in line with the Bank's policy.

In its normal course of business, the Bank engages external agents to recover funds from repossessed assets, generally at auction, to settle outstanding debt. Any surplus funds are returned to the customer/ obligators. As a result of this practice, the residential properties under legal repossession processes are not recorded on the consolidated statement of financial position.

#### Write-offs

The accounting policies used by the Bank regarding writ-offs are in line with International Financial Reporting Standard No. (9) and do not differ compared to International Accounting Standard No. (39) and the instructions of the PMA. Financial assets are written off either partially or completely only when the Bank ceases to recover. If the written-off amount is greater than the provision for accumulated losses, the difference is treated as an addition to the provision. Refunds are subsequently recorded in other revenues.

#### Bad debt not previously provided for and written off

The facilities and Islamic financing that its borrower passed away and do not have sufficient collaterals are written-off in accordance with PMA instructions.

#### Modification on facilities and financing

The Bank sometimes makes concessions or modifications to the original terms of loans as a response to the borrower's financial difficulties, rather than taking possession or to the otherwise enforce collection of collateral. The Bank considers a loan forborne when such concessions or modifications are provided as a result of the borrower's present or expected financial difficulties. Modifications may include extension of payments or agreeing to new financing terms. Classification decisions between Stage (2) and Stage (3) are determined on a case-by-case basis.

#### Lease Contracts

The Bank assesses at contract date whether it is, or contains, a lease. That is, if the contract conveys the right to control the use of an identified asset for a period of time in exchange for consideration paid.

The Bank applies a unified recognition and measurement methodology for all leases, except for short-term leases and leases of low-value assets. The Bank recognizes lease liabilities of lease payments and right-of-use assets representing the right to use the underlying assets.

Operating lease payments are recognized as an expense on a straight-line basis over the useful life of the lease.

#### Right of use assets

The Bank recognizes right-of-use assets at the commencement date of the lease (i.e., the date the underlying asset is available for use). Right-of-use assets are measured at cost, less any accumulated depreciation and impairment losses, and adjusted for any remeasurement of lease liabilities.

The cost of right-of-use assets includes the amount of lease liabilities recognized, initial direct costs incurred, and lease payments made at or before the commencement date less any lease incentives received. Unless the Bank is reasonably certain to obtain ownership of the leased asset at the end of the lease term, the recognized right-of-use assets are depreciated on a straight-line basis over the shorter of its estimated useful life and the lease term. Right-of-use assets are subject to impairment.

#### Lease Liabilities

At the commencement date of the lease, the Bank recognizes lease liabilities measured at the present value of lease payments to be made over the lease term. The lease payments include fixed payments (including in- substance fixed payments) less any lease incentives receivable, variable lease payments that depend on an index or a rate, and amounts expected to be paid under residual value guarantees. The lease payments also include the exercise price of a purchase option reasonably certain to be exercised by the Bank and payments of penalties for terminating a lease, if the lease term reflects the Bank's exercising the option to terminate as per the lease contract.

The variable lease payments that do not depend on an index or a rate are recognized as expense in the period on which the event or condition that triggers the payment occurs.

In calculating the present value of lease payments, the Bank uses the incremental borrowing rate at the lease commencement date if the interest rate implicit in the lease is not readily determinable. After the commencement date, the amount of lease liabilities is increased to reflect the accretion of interest and reduced for the lease payments made. In addition, the carrying amount of lease liabilities is remeasured if there is a modification, a change in the lease term, a change in the in-substance fixed lease payments or a change in the assessment to purchase the underlying asset.

#### Short-term leases and leases of low-value assets

The Bank applies the short-term lease recognition exemption to its short-term leases (i.e., those leases that have a lease term of 12 months or less from the commencement date and do not contain a purchase option). It also applies the lease of low-value assets recognition exemption to leases that are considered of low value. Lease payments on short-term leases and leases of low-value assets are recognized as expense on a straight-line basis over the lease term.

#### Government grants

The Bank recognizes the government grant revenue if there is a reasonable assurance that it will be received, and the Bank will comply with the conditions associated with the grant. Government loan interest is considered as lower than market interest rate as a government income grant. The loan that carries a lower than market interest rate is recorded and measured in accordance with IFRS (9) 'Financial Instruments'. The interest income earned on this loan is measured by calculating the difference between the initial carrying amount of the loan in accordance with IFRS (9) and the amounts received. Grant revenue is calculated in accordance with IAS (20) "Accounting for Government Grants and Disclosures related to them." Government grant revenue is recognized in the consolidated income statement on a regular basis over the periods in which the Bank establishes the losses that the grant aims to compensate. Grant income is recognized only when the ultimate beneficiary is the Bank. If the final beneficiary is a third party and not the Bank, then the cash received from donors is recorded as liabilities when it exceeds the sums transferred to the beneficiaries, while it is recorded as due from donors when it is less than what was transferred to the beneficiaries.

#### Fair value measurement

The Bank measures some of its financial instruments, and non-financial assets such as investment properties, at fair value at the consolidated financial statements date. Fair value is the price that would be received to sell an asset or paid to transfer a liability in an orderly transaction between market participants at the measurement date. The fair value measurement is based on the presumption that the transaction to sell the asset or transfer the liability takes place either:

- In the principal market for the asset or liability, or
- In the absence of a principal market, in the most advantageous market for the asset or liability.

The principal or the most advantageous market must be accessible to by the Bank.

The fair value of an asset or a liability is measured using the assumptions that market participants would use when pricing the asset or liability, assuming that market participants aim to achieve economic benefits.

The Bank uses valuation techniques that are appropriate in the circumstances that provide sufficient information to measure fair value, by maximizing the use of relevant observable data and minimizing the use of unobservable data.

All assets and liabilities for which fair value is measured or disclosed in the financial statements are categorized within the fair value hierarchy, described as follows:

Level 1: Using market prices for similar financial instruments in active markets.

Level 2: Using valuation techniques other than market prices which is directly or indirectly observable.

Level 3: Using valuation techniques that is not based on observable market data.

For assets and liabilities that are recognized in the financial statements on a recurring basis, the Bank determines whether transfers have occurred between Levels in the hierarchy by re-assessing categorization (based on the lowest level input that is significant to the fair value measurement as a whole) at the end of each reporting period.

Certified external appraisers participate in the valuation of material assets. After discussions with the appraisers, the Bank selects the methods and inputs to be used for the valuation in each case.

For the purpose of disclosing the fair value, the Bank has determined classes of assets on the basis of the nature, characteristics, risks and the level of fair value of the asset or liability.

#### Perpetual bond

A perpetual bond is a subordinated bond that is not backed by a guarantee and is classified as an equity item in accordance with International Accounting Standard IAS (32): Financial Instruments - Presentation. Interest payments related to these bonds may be canceled (in whole or in part) in accordance with the Bank's decision on the basis that the interest is not accumulating. Any cancellation will not be considered a delay in payment. Interest payments are treated as a reduction in equity and appear among other changes in the statement of changes in equity. These bonds do not have a maturity date and can be called (in whole or in part) at the nominal value according to the Bank's choice on the call date and on each interest payment date thereafter. These bonds appear at the original issued value and no amendments are made to them unless they are called in whole or in part, in which case they are reduced by the value of the amounts paid.

#### Investment in associates

Investment in an associate is accounted for using the equity method. An associate is an entity over which the Bank has significant influence. Significant influence is the power to participate in the financial and operating policy decisions of the investee but is not control or joint control over those policies.

Under the equity method, investment in an associate is carried in the consolidated statement of financial position at cost plus post acquisition changes in Bank's share of net assets of the associate. Goodwill relating to the associate is included in the carrying amount of the investment and is neither amortized nor individually tested for impairment.

The Bank's share in the associate's results is recorded in the consolidated income statement. Unrealized gains and losses resulting from transactions between the Bank and its associate are eliminated to the extent of its interest in the associate.

The reporting dates of the associates and the Bank are identical and the associates' accounting policies conform to those used by the Bank for like transactions and events in similar circumstances.

After application of the equity method, the Bank determines whether it is necessary to recognize an impairment loss on its investment in its associate. At each reporting date, the Bank determines whether there is objective evidence that the investments in the associates are impaired, if there is such evidence, the Bank calculates the amount of impairment as the difference between the recoverable amounts of the associates and their carrying value, then recognizes the difference in the consolidated income statement.

In the event that the Bank loses influence over the associate, it shows the remaining investment at fair value. Any differences between the book value of the associate and the fair value of the remaining investment and the proceeds from the sale at the date of loss of effective influence are recorded in the consolidated income statement.

#### Investments in joint ventures

A joint venture is a type of joint arrangement whereby the parties that have joint control of the arrangement have rights to the net assets of the joint venture. Joint control is the contractually agreed sharing of control of an arrangement, which exists only when decisions about the relevant activities require unanimous consent of the parties sharing control.

Investment in joint ventures is accounted for using the equity method. Under the equity method, investments in joint ventures appear in the consolidated statement of financial position at cost plus the subsequent changes in the Bank's share in the joint ventures net assets. Goodwill resulting from the purchase of joint ventures is recorded as part of the carrying value of the investment and is neither amortized nor individually tested for impairment.

The Bank's share in the operations of the joint ventures is recorded in the consolidated income statement. Unrealised profits and losses resulting from transactions between the Bank and the joint ventures are eliminated to the extent of the Bank's share in the joint ventures.

The financial statements for the joint ventures are prepared for the same reporting period as the Bank, using consistent accounting policies for transactions of similar nature. At the date of the consolidated financial statements, the Bank determines whether there is objective evidence indicating impairment in the value of the joint ventures. If such evidence exists, the Bank measures the impairment by deducting the carrying value of the investment from the expected recoverable amount and recognizes the difference in the consolidated income statement.

#### Property, plant and equipment

Property, plant and equipment are stated at cost after deducting the accumulated depreciation and accumulated impairment losses, if any. The cost of property, plant and equipment includes the cost incurred to replace any component of property, plant and equipment and financing expenses for long-term construction projects if the recognition conditions are met. All other expenditures are recognized in the consolidated income statement when incurred. Land is not depreciated. Depreciation is calculated using the straight-line method according to the expected useful life as follows:

	Useful life
	(Years)
Buildings and real estate	50
Furniture and equipment	6 - 17
Computers	5 - 10
Leasehold improvements	5
Vehicles	7 - 10

An item of property, plant and equipment and any significant parts thereof are derecognized upon disposal or when no future economic benefit is expected from the item's use or disposal. Any gain or loss on writing off the item, which is the difference between the proceeds from disposal and the net book value of the item, is recognized in the consolidated statement of income.

The residual values of items of property, plant and equipment, useful lives and methods of depreciation are reviewed each fiscal year and adjusted subsequently, if necessary.

#### Business combinations and goodwill

Business combinations are accounted for using the acquisition method. The acquisition cost represents the total fair value of the consideration paid on the date of acquisition and the value of the non-controlling interests in the acquire. At any business combination, the Bank assesses the non-controlling interests' share of the acquired at fair value. Acquisition costs are recognized in the consolidated income statement.

Upon acquisition, the Bank evaluates and classifies the financial assets and liabilities of the acquired in accordance with the contractual terms and economic conditions at the date of acquisition.

In the case of a business combination as a result of the gradual acquisition, the investment previously classified as the acquired is measured at fair value on the date of acquisition. The difference between the fair value and the carrying amount of an investment previously recognized is recognized in the consolidated income statement.

Goodwill arising from the acquisition of subsidiaries is recognized at cost, which represents the increase in the consideration transferred from the Bank's share of net assets and liabilities acquired from the subsidiary. If the consideration is less than the fair value of the net assets of the subsidiary, the difference is recognized as gain in the consolidated income statement.

Subsequent to initial recognition, goodwill is recognized at cost less any accumulated impairment losses. For the purpose of carrying out a study on impairment of goodwill, goodwill is allocated at the acquisition date to the units or Bank of units generating cash and expected to benefit from the consolidation process, regardless of whether the other assets and liabilities of the Bank have been allocated to these units or not.

When an operating activity within a cash-generating unit is disposed of, the goodwill associated with the disposed operating activity is considered as part of the carrying amount of that activity to determine the amount of profit or loss. The amount of goodwill disposed of is determined according to the ratio of the carrying amount of the business disposed of to the net residual value of the cash-generating unit.

#### Investment properties

Properties held for rental, or for capital appreciation purposes, or both, are classified as investments properties, investments properties are measured initially at cost including transaction costs. Subsequent to initial recognition, investment properties are measured at fair value and changes in fair value are recognized in the consolidated income statement.

Investment properties are derecognized when they are no longer in use and no future economic benefits are expected from their sale. The difference between the proceeds from the disposal of the asset and the book value is recorded in the consolidated income statement in the disposal period.

Transfers are made to or from investment properties only when there is a change in use. When transferring from investments properties to property, plant and equipment that is used by the Bank, the cost of the properties transferred for use is its book value on the date of transfer. If the property, plant and equipment is converted into investment properties, the Bank continues to use the accounting policies for property, plant and equipment until the date of the change in use.

#### Impairment of non-financial assets

The Bank assesses at the reporting date whether there is evidence that an asset is impaired. If there is any evidence, or when annual impairment testing is required, the Bank assesses the asset's recoverable amount. The asset's recoverable amount is the higher of the asset's or cash-generating unit's fair value less costs to sell and its value in use and is determined for an individual asset, unless the asset does not generate cash inflows that are largely independent of those from other assets or the Company's assets. When the carrying amount of an asset or cash-generating unit exceeds its recoverable amount, the asset is considered impaired and reduced to its recoverable amount. In assessing the fair value in use, the future cash flows are discounted to their present fair value using a pre-tax discount rate that reflects current market assessments of the time value of money and the risks specific to the asset. In determining fair value less costs to sell, recent market transactions are taken into consideration if they are available. If it is not possible to identify such transactions, the evaluation form is used.

#### Intangible Assets

#### A- Goodwill

- Goodwill is recorded at cost, and represents the excess amount paid to acquire or purchase the investment in an associate or a subsidiary on the date of the transaction over the fair value of the net assets of the associate or subsidiary at the acquisition date. Goodwill resulting from the investment in a subsidiary is recorded as a separate item as part of intangible assets, subsequently, the cost of goodwill is reduced by any impairment in the investment value.
- Goodwill is distributed over the cash generating units for the purpose of testing the impairment in its value.
- The value of goodwill is tested for impairment on the date of the consolidated financial statements. Goodwill value is reduced when there is evidence that its value has declined or the recoverable value of the cash generating units is less than book value. The decline in the values is recoded in the consolidated income statement as impairment loss.

#### B- Other intangible assets

- Intangible assets that are acquired through a merger are recorded at their fair value at the date of acquisition. Intangible assets that are acquired through a method other than the merger are recorded at cost.
- Intangible assets are classified on the basis of an estimate of their useful life for a definite period or an indefinite period. Intangible assets that have a finite life are amortized during this life and the amortization is recorded in the consolidated income statement. As for intangible assets with an indefinite life, the impairment is reviewed at the date of the consolidated financial statements, and any impairment in their value is recorded in the consolidated income statement.

Intangible assets resulting from the Banks operations are not capitalized. They are rather recorded in the consolidated income statement in the same period.

Any indications of impairment in the value of intangible assets as at the date of the consolidated financial statements are reviewed. Furthermore, the estimated useful lives of the impaired intangible assets are reassessed, and any adjustment is made in the subsequent period.

Intangible assets with a finite life are recorded at cost less annual amortization. Intangible assets include computer software. These assets are amortized using the straight-line method over the useful life using rates estimated by the Bank and range from five to ten years.

#### Financial derivatives

Derivative financial instruments (such as foreing currencies forward deals, future interest contracts, swap contracts, foreign exchange options rights) are recognized in the consolidated statement of financial position at fair value.

#### Derivatives held for hedging purposes

<u>Hedging of net investment in foreign units:</u> If the hedging conditions apply to the net investment in foreign units, the profits or losses resulting from the change in the fair value of the hedging instrument are recorded within the items of other comprehensive income, and are transferred to the consolidated income statement when the investment in the foreign unit is sold.

Hedges for which the conditions for effective hedging do not apply to the gains or losses arising from the change in the fair value of the hedging instrument are recorded in the consolidated income statement.

#### Assets obtained by the Bank by calling on collateral

Assets obtained by the Bank by calling on collateral are stated under "Other assets" at the carrying value of the Bank or fair value of the assets (whichever is lower).

These assets are revaluated individually at the date of the consolidated financial statements at fair value (after deducting sales cost). Any impairment is recorded in the consolidated income statement as a loss. Subsequently, the gain resulted from the appreciation of the assets value is recorded in the consolidated income statement to the extent of the impairment loss previously recorded.

#### Projects in progress

The projects in progress represent the costs of establishing, finishing, expanding and improving the Bank new branches and other projects that have not ended up to the date of the consolidated financial statements. Upon completion of the execution of each project it will be transferred to property, plant and equipment or intangible assets. A decrease in the carrying amount of projects in progress is recorded when there is evidence that the carrying amount of the projects cannot be recovered. If such indicators exist, the carrying amount of the projects is reduced to the recoverable amount.

#### Offsetting

Financial assets and liabilities are offset and the net amount is reported in the consolidated statement of financial position if, and only if, there is a currently enforceable legal right to offset the recognized amounts and the Bank intends to either settle on a net basis, or to realize the asset and settle the liability simultaneously.

#### Capital cost of issuing or buying the Bank's shares

Cost arising from the issuance or purchase of the Bank's shares are charged to retained earnings (net of the tax effect of these costs, if any). If the shares issuance or purchase process is incomplete these costs are recorded as expenses in the consolidated income statement.

#### Assets managed on behalf of customers

These represent the accounts managed by the Bank on behalf of its customers, but do not represent part of the Bank's assets. The fees and commissions on managing these accounts are taken to the consolidated income statement. Moreover, a provision is taken for the decline in the value of capital-guaranteed portfolios managed on behalf of its customers.

#### **Provisions**

Provisions are recognized when the Bank has an obligation (legal or constructive) arising from a past event, and the costs to settle the obligation are both probable and able to be reliably measured.

#### Taxes provision

The Bank provides for income tax in accordance with IAS (12) and Palestinian Income Tax Law. IAS (12) requires recognizing the temporary differences, at the consolidated statement of financial position date between the tax bases of assets and liabilities and their carrying amounts for financial reporting purposes, as deferred tax assets or liabilities. Deferred tax is provided on temporary differences at the consolidated statement of financial position between the tax bases of assets and the liabilities and their carrying amounts for financial reporting purposes. The carrying amount of the deferred tax asset is reviewed at each reporting date and reduced to the extent that is no longer probable that sufficient taxable profit will be available to allow or part of the deferred tax asset to be utilized. Unrecognized deferred tax assets are reassessed at each reporting date and are recognized to the extent that it has become probable that future taxable profit will allow the deferred tax asset to be recovered.

Income tax expense represents the accrued income tax, which is calculated based on the Bank's taxable income. Taxable income may differ from accounting income as the later includes non-taxable revenues or non-deductible expenses, such income/expense might be taxable/deductible in the following years.

Deferred tax assets and deferred tax liabilities are offset and the net amount is shown in the consolidated financial statements only when binding legal rights are available, as well as when they are settled on the basis of an offset, or the assets are realized and the liabilities are settled at the same time.

#### Provision for end of service indemnity

Allocating employees' end of service indemnity is made in accordance with the applicable labor law in Palestine and the Bank's personnel affairs system. The Bank prepares an actuarial study to ensure the consistency of the provisions made with the requirements of IAS (19).

#### Foreign currencies

The consolidated financial statements of the Bank are presented in US Dollars, which is the Bank's base currency. Affiliates determine their base currencies. Items in the financial statements of subsidiaries are measured using the subsidiaries' base currency. Transactions in currencies other than US dollars during the year are converted into US dollars according to the exchange rates as on the date of the transaction. Monetary assets and liabilities and those receivable or payable in other currencies at the end of the year are translated into US dollars at the exchange rates as at the date of the consolidated financial statements. Transfer differences from profit or loss are shown in the consolidated income statement.

#### Earnings per share

The basic earnings per share is calculated by dividing the profit for the year attributable to Equity holders of the Bank by the weighted average number of ordinary shares during the year.

The diluted earnings per share is calculated by dividing the profit for the year attributable to Equity holders of the Bank by the weighted average of the number of ordinary shares during the year plus the weighted rate of the number of ordinary shares that would have been issued if the convertible shares were converted into ordinary shares (after the treasury shares were deducted).

#### Dividends

The Bank recognizes liabilities in exchange for the cash dividends approved by the Bank's shareholders at the general assembly meeting, and this amount is recognized in the consolidated statement of changes in equity.

#### Cash and cash equivalents

Cash and cash equivalents consist of cash on hand, balances with PMA, balances with Banks and financial institutions, less balances with Banks and financial institutions maturing after three months and Banks and financial institutions' deposits and statutory cash reserve.

#### Segments information

A business segment consists of assets and operations providing goods or services that are exposed to risks and returns different from those of other business segments.

A geographic segment relates to goods or services within an economic environment exposed to risks and returns different from those of other segments working in other economic environments.

#### Use of estimates

The preparation of consolidated financial statements and the application of accounting policies require management to make estimates and assumptions that affect the reported amounts of financial assets and liabilities and the disclosure of the consolidated financial statements. Due to the use of these estimates and assumptions, actual results may differ from estimates and may require an adjustment to the carrying amounts of future assets or liabilities. The Bank's management is responsible to set, apply and assess the estimates and assumptions.

Other disclosures that indicate the Bank's exposure to risks include the following clarifications:

- Risk management (note 48)
- Capital management (note 50)

Details of the Bank's significant judgments are as follows:

#### Impairment of goodwill

The determination of impairment of goodwill is based on an estimation of the value in use of the cash-generating units over which goodwill has been distributed. This requires estimating the future cash flows from the cash-generating units and choosing the proper discount rates to calculate the present value of those future cash flows.

#### Useful lives of tangible and intangible assets

The management periodically re-estimates the useful lives of tangible and intangible assets for the purpose of calculating annual depreciation and amortization, depending on the general condition of those assets and estimates of the expected useful lives in the future. The impairment loss (if any) is recorded in the consolidated income statement.

#### Provisions for other financial assets

Provisions on other financial assets are calculated according to management's best estimates so that their value is determined reasonably and objectively.

#### Legal case provision

The legal cases brought against the Bank are allocated to meet any legal liabilities based on the opinion of the Bank's legal advisor.

#### Provision for employees' benefits

The Bank management uses certain estimates and assumptions to determine the amount of employee benefits. Management believes that these estimates and assumptions are reasonable. Employees benefits expense for the year was charged in accordance with the Palestinian Labor Law and in line with international accounting standards.

#### Provision for income tax

The Bank's management uses certain estimates in determining the provision for income tax. The Bank's management believes that the estimates and assumptions used are reasonable. Income tax expense for the year is charged in accordance with the laws and regulation of the region at which the Bank operates, and in line with international accounting standards.

The deferred tax assets are calculated on the stage one and two expected credit losses balances related to direct credit facilities in addition to end-of-service provision balance, while the deferred tax liabilities are calculated on the gains from the revaluation of investment properties. These deferred taxes were recorded due to the presence of temporary time differences as at the date of the consolidated statement of financial position. Deferred taxes are recognized to the extent that it is probable that taxable profit will be available against which they can be utilized. This requires significant management judgment to determine the amount of deferred tax assets that can be recognized, based on the likely timing and level of future taxable earnings, along with future tax planning strategies.

The Bank used the expected value method to calculate the tax base for deferred tax assets, which represents the sum of the weighted amounts of several possibilities within the range of a number of possible outcomes, because this method helps better in the case of uncertainty if there is a group of possible outcomes that are neither binary nor concentrated in one value, Therefore, deferred tax assets were not fully recognized. Has the bank recognized all unrecognized deferred tax assets, the bank's profits and equity would be increased by U.S. \$16 million.

#### Fair Value of financial instruments

The determination of the ECL provision for credit facilities requires the Bank's management to make assumptions and judgments to estimate the amounts and timing of future cash flows, as well as to estimate any significant increase in the credit risk of financial assets after initial recognition, and to consider future measurement information for ECL.

#### Impairment of non-financial assets

Impairment is achieved when the carrying value of an asset or cash-generating unit exceeds its recoverable amount. The expected recoverable amount represents the fair value after deducting selling expenses or value in use, whichever is higher.

#### Determine the lease term for contracts with renewal and termination options

The Bank defines the term of the lease as the non-cancellable lease term, together with any periods covered by an option to extend the lease if it is reasonably certain to be exercised, or any periods covered by an option to terminate the lease, if it is reasonably certain not to be exercised.

#### Investment properties

The management depends on the assumptions of accredited and licensed appraisers for the valuation of investment properties.

#### Provision for expected credit losses (ECL)

The provision for ECL is reviewed in accordance with the principles established by PMA and IFRS (9). The determination of provision for ECL expected from management requires judgments and judgments to be made to estimate the amounts and timing of future cash flows, as well as to estimate any significant increase in the credit risk of financial assets after initial recognition, taking into consideration future measurement information for ECL.

The Bank has calculated the provision for ECL for financial assets in accordance with international reporting standards and is consistent with the instructions of the PMA.

The Bank's policy of identifying the common elements to measure credit risk and ECL on an individual basis is based on:

- Retail portfolio: individual basis at facility/ country level (overdraft, overdrawn, and loans).
- Corporate portfolio: individual basis at facility /customer level.
- Deposits at Financial Institutions and PMA: individual basis at facility / Bank level.
- Debt instruments measured at amortized cost (bonds): individual basis at instrument level.

#### Going concern principle

These consolidated financial statements have been prepared on a going concern basis. The Board of Directors believes that all available measures are being taken to maintain the Bank's continuity and to continue the operations in the current business environment and economic conditions as indicated in note (56), noting that the majority of the Bank's business, revenues and cash flows are achieved in the West Bank.

<u>Inputs</u>, assumptions and techniques used for ECL calculation – IFRS (9) methodology (financial instruments)

Key concepts in IFRS (9) that have the most significant impact and require a high level of judgment, as considered by the Bank while determining the impact assessment, are:

#### Assessment of significant increase in credit risk (SICR)

An assessment is made of whether there has been a significant increase in credit risk since the date of its inception, as the Bank compares the risk of default for the expected life of the financial instrument at the end of each financial period with the risk of default at the origin of the financial instrument using the main concepts of risk management processes available to the Bank.

The significant increase in credit risk is assessed once every three months and separately for each credit risk exposure and based on three factors. If one of these factors indicates a significant increase in credit risk, the financial instrument is reclassified from stage one to stage two:

- Limits are set to measure the significant increase in credit risk based on the change in the risk of default for the financial instrument compared to its inception date.
- IFRS 9 (Financial Instruments) includes a presumption of a significant increase in the credit risk of financial instruments that have been defaulted and matured for more than 30 days. In this regard, the Bank has adopted a 30-days period.
- The Bank assumes a significant increase in financial instruments that have been defaulted and matured for 30 days during the previous measurement period.
- The Bank classifies the customers that the management deems to put them under surveillance within the second stage as an indicator of the significant increase in credit risk.
- Any schedules or adjustments made to clients' accounts during the evaluation period are taken into consideration as an indicator of the significant increase in credit risk.
- The Bank assumes a significant increase for customers whose economic sectors are deemed by management to be recognized as high risk.
- The Bank assumes a significant increase for customers who are reported to the Bank by regulatory and governmental authorities as having high risks.

- The Bank assumes a significant increase for customers who violate the terms of granting debt.
- Corporate clients whose cash flows with a Bank have decreased and the efficiency of their existing projects has decreased.
- Two degrees lower in the credit rating of financial assets.
- The Bank examines the concept of the material increase related to the assumed 30-days period if the Bank has reasonable and supported information without incurring unnecessary costs or efforts that show that the credit risk has not increased significantly since the initial recognition.
- Non-performing credit facilities for government employees in Gaza Strip and West Bank.

The change between stage two and stage three depends on whether the financial instruments are defaulted as at the end of the financial period. The method for determining the default of financial instruments in accordance with IFRS (9) is similar to the method for determining the occurrence of default for financial assets in accordance with IAS 39 (Financial Instruments: Recognition and Measurement). As shown in the definition of default below.

#### • Macroeconomic factors, forward looking information

Historical information and current conditions, in addition to expected future events, according to reliable information, must be taken into consideration when measuring expected credit losses for each stage. Measuring and applying expected future information requires the Bank's management to make substantial judgments based on cooperation with international bodies with expertise in this field.

The probability of default, the assumed default loss, the effect on default, and the inputs used in the first and second stage of the ECL provision are designed based on variable economic factors (or change in macroeconomic factors) that are directly related to the credit risk of the portfolio.

Each of the macroeconomic scenarios used in calculating the expected credit loss is associated with variable macroeconomic factors. The estimates were used in calculating the expected credit losses for stage 1 and stage 2 using discounted weighted scenarios, which include future macroeconomic information for later years.

The baseline scenario is based on macroeconomic forecasts (eg. GDP and unemployment rates). The ups and downs of economic factors are prepared on the basis of possible alternative economic conditions.

#### Definition of default

The definition of default used in measuring expected credit losses and used in assessing the change between stages is consistent with the definition of default used by the internal credit risk department of the Bank. The default is not defined by the standard, and there is a rebuttable assumption that the payment has been stopped for a period of 90 days or more, in addition to some other qualitative factors such as the customer facing financial difficulties, Bankruptcy, death and others.

#### Expected Life

When measuring expected credit losses, the Bank takes into consideration the maximum extent of the expected cash flows, which the Bank considers exposed to the risk of impairment. All contractual obligations for life expectancy are considered, including advance payment and extension options. The expected life of some of the revolving credit facilities that do not have a fixed repayment date is measured based on the period in which the Bank is exposed to credit risks that the management cannot avoid.

#### • IFRS (9) governance

To ensure compliance with the requirements of the application of the standard and to ensure the progress of the application, a special steering committee has been established consisting of risk management director, credit department director, the Bank's financial director, in addition to information systems department director. The committee takes the necessary decisions regarding the implementation mechanisms, ensures that the general policies, work procedures, and systems are updated in line with the requirements of the standard, and presents the results of calculating expected credit losses based on the standard to senior management and to the board of directors through its committees.

#### 4. Material partially owned subsidiaries

The financial information of subsidiaries that are not fully owned and have material non-controlling interest are as follow:

Proportionate of equity interest held by non-controlling interests:

		2023	2022
	Country of incorporation		
<u>Company</u>	and operation	%	%
Arab Islamic Bank	Palestine	47.94	47.94
PalPay	Palestine	15	15
Balances of non-controlling	2022		
		U.S. \$	U.S. \$
Arab Islamic Bank		65,600,022	64,154,330
PalPay		254,362	363,555
		65,854,384	64,517,885

Profit/Loss allocated to non-controlling interest of the material subsidiaries:

	2023	2022
	U.S. \$	U.S. \$
Arab Islamic Bank	3,397,004	5,758,523
PalPay	(11,693)	(24,754)
	3,385,311	5,733,769
Share of non-controlling interest in comprehensive		
income items	(33,800)	(26,758)
	3,351,511	5,707,011

A summary of subsidiaries' financial information before eliminating all intra-Bank balances and transaction are as follow:

Summarized statement of financial position information as at December 31, 2023:

	Arab Islamic	
	Bank	PalPay
	U.S. \$	U.S. \$
Total assets	1,738,370,083	7,923,583
Total liabilities	(1,597,366,185)	(4,533,033)
Total equity	141,003,898	3,390,550
Attributable to:		
Bank's shareholders	75,403,876	3,136,188
Non-controlling interests	65,600,022	254,362
	141,003,898	3,390,550

#### Summarized statement of financial position information as at December 31, 2022:

Arab Islamic	
Bank	PalPay
U.S. \$	U.S. \$
1,660,725,735	6,479,846
(1,521,442,198)	(3,080,780)
139,283,537	3,399,066
75,129,207	3,035,511
64,154,330	363,555
139,283,537	3,399,066
	Bank U.S. \$ 1,660,725,735 (1,521,442,198) 139,283,537  75,129,207 64,154,330

#### Summarized income statement information for the year ended December 31, 2023:

	Arab Islamic	
	Bank	PalPay
	U.S. \$	U.S. \$
Revenues	83,875,576	14,118,102
General and administrative expenses	(48,625,753)	(12,879,587)
Depreciation and amortization	(4,656,339)	(269,423)
Provision for expected credit losses on		
investments, facilities, and indirect credit		
financing, net	(25,027,436)	(27,453)
Other revenues	992,068	1,567
Profit before tax	6,558,116	943,206
Income tax	(1,038,410)	(203,416)
Profit of the year	5,519,706	739,790
Other comprehensive income items of the year	200,655	
Total comprehensive income of the year	5,720,361	739,790

### <u>Summarized income statement information for the year ended December 31, 2022:</u> Arab Islamic

	Arab Islamic	
	Bank	PalPay
	U.S. \$	U.S. \$
Revenues	77,352,577	12,678,582
General and administrative expenses	(52,543,406)	(11,866,046)
Depreciation and amortization	(4,744,130)	(230,998)
Gains from sale of investment properties	1,362,713	-
Other revenues	490,562	-
Profit before tax	21,918,316	581,538
Income tax	(8,839,950)	(170,000)
Profit of the year	13,078,366	411,538
Other comprehensive income items of the		
year	408,013	-
Total comprehensive income of the year	13,486,379	411,538

#### <u>Summarized statement of cash flows information for the year ended December 31, 2023:</u>

	Arab Islamic	
	Bank	PalPay
	U.S. \$	U.S. \$
Operating activities	(6,571,631)	1,917,146
Investing activities	(12,942,159)	(308,996)
Financing activities	(35,712,212)	(52,174)
(Decrease) Increase in cash and cash		
equivalents	(55,226,002)	1,555,976

#### Summarized statement of cash flows information for the year ended December 31, 2022:

Arab Islamic

49,210,088

27,600,000

519,244,716

(2,007,282)

1,789,619,024

1,787,611,742

13,407,516

17,277,856

490,496,023

(1,870,759)

1,805,386,214

1,803,515,455

	ALAD ISIAITIIC	
	Bank	PalPay
	U.S. \$	U.S. \$
Operating activities	28,723,344	1,809,554
Investing activities	(6,234,446)	(82,715)
Financing activities	(46,209,292)	(25,472)
(Decrease) Increase in cash and cash		
equivalents	(23,720,394)	1,701,367
<ul><li>5. Cash and balances with Palestine Monetary</li><li>This item comprises the following:</li></ul>	Authority	
	2023	2022
	U.S. \$	U.S. \$
Cash on hand *	1,193,564,220	1,284,204,819
Balances with Palestine Monetary Authority:		

\* This item is presented net of incurred cash losses due to the war on Gaza amounted to U.S. \$ 31,302,734 (notes 40 and 54).

Current and On-demand accounts

Statutory cash reserve

Swap deposits maturing within 3 months or less

Less: provision for expected credit losses

- Cash on hand includes amounts held by The Palestinian Company for Money and Valuables Transfer (Aman) (associate) related to cash shipment and ATM feeding which amounted to U.S. \$ 17,685,014 and U.S. \$ 16,780,887 as at December 31, 2023 and December 31, 2022, respectively.
- According to Palestine Monetary Authority's instructions No. (10) of 2022 regarding the statutory cash reserve, the Bank should maintain a restricted-withdrawal compulsory reserve balance with Palestine Monetary Authority at 9% of the deposits included in the mandatory reserve pool, in addition to 100% of the dormant balances. A percentage of 20% of this reserve is allocated to meet the results of clearing and settlements under the name "Settlement Reserve". The Bank may not dispose of the mandatory reserve with Palestine Monetary Authority, with the exception of the settlement reserve, which the Bank is allowed to exploit in accordance with the instructions in force. In accordance with Instruction No. (2) for the year 2012, the outstanding balance for facilities granted in the city of Jerusalem for certain sectors is reduced before calculating the mandatory cash reserve.
- The Palestine Monetary Authority does not pay any interest on the balances of the statutory reserve, current accounts and on-demand accounts.

The movement on the gross carrying amount of the balances at Palestine Monetary Authority is as follows:

rathority is as ronows.	2023			
	Stage (1)	Stage (2)	Stage (3)	Total
	U.S. \$	U.S. \$	U.S. \$	U.S. \$
Balance, beginning of the year	521,181,395	-	-	521,181,395
Net change during the year	74,873,409			74,873,409
Balance, end of the year	596,054,804			596,054,804
	2022			
	Stage (1)	Stage (2)	Stage (3)	Total
	U.S. \$	U.S. \$	U.S. \$	U.S. \$
Balance, beginning of the year	575,902,313	-	-	575,902,313
Not abanga during the year				(54,720,918)
Net change during the year	(54,720,918)			(34,720,910)
Balance, end of the year	(54,720,918) 521,181,395			521,181,395

The movement on provision for expected credit losses on balances at Palestine Monetary Authority is as follows:

,	2023			
	Stage (1)	Stage (2)	Stage (3)	Total
_	U.S. \$	U.S. \$	U.S. \$	U.S. \$
Balance, beginning of the year Net re-measurement of	1,870,759	-	-	1,870,759
expected credit losses	136,523			136,523
Balance, end of the year	2,007,282			2,007,282
	2022			
	Stage (1)	Stage (2)	Stage (3)	Total
_	U.S. \$	U.S. \$	U.S. \$	U.S. \$
Balance, beginning of the year Net re-measurement of	809,904	-	-	809,904
expected credit losses	1,060,855			1,060,855
Balance, end of the year	1,870,759			1,870,759

#### 6. Balances, deposits and investments at Banks and financial institutions This item comprises the following:

	2023	2022
	U.S. \$	U.S. \$
Local Banks and financial institutions:		
Current accounts	1,507,383	672,531
Swap deposits maturing within 3 months or less	72,197,163	15,655,852
Deposits maturing within 3 months or less	23,000,000	<u>-</u>
	96,704,546	16,328,383
Foreign Banks and financial institutions:		
Current and on-demand accounts	120,465,064	193,937,234
Deposits maturing within 3 months or less	720,965,151	334,507,934
Deposits maturing after 3 months	55,503,527	32,040,903
Swap deposits maturing within 3 months or less	6,000,000	10,000,000
	902,933,742	570,486,071
Investments at foreign Islamic Banks:		
Investments maturing within 3 months	2,689,727	3,108,626
Investments maturing after 3 months	6,000,000	6,000,000
	8,689,727	9,108,626
	1,008,328,015	595,923,080
Less: provision for expected credit losses	(3,120,305)	(3,625,604)
	1,005,207,710	592,297,476

Non-interest or profits bearing balances at banks and financial institutions as at December 31, 2023 and 2022 amounted to U.S. \$ 149,937,062 and U.S. \$ 245,984,167, respectively.

Restricted balances at banks and financial institutions as at December 31, 2023 and 2022 amounted to U.S. \$74,907,482 and U.S. \$75,823,828, respectively.

The movement on the gross carrying amount of the balances at Banks and financial institutions, and investments with Islamic Banks is as follows:

	2023			
	Stage (1)	Stage (2)	Stage (3)	Total
	U.S. \$	U.S. \$	U.S. \$	U.S. \$
Balance, beginning of the				
year	592,814,454	-	3,108,626	595,923,080
Net change during the				
year	376,112,900	36,710,935	(418,900)	412,404,935
Balance, end of the year	968,927,354	36,710,935	2,689,726	1,008,328,015
		20	)22	
	Stage (1)	Stage (2)	Stage (3)	Total
	U.S. \$	U.S. \$	U.S. \$	U.S. \$
Balance, beginning of the				
year	782,375,968	-	3,108,626	785,484,594
Net change during the				
year	(189,561,514)	-	-	(189,561,514)
Balance, end of the year	592,814,454		3,108,626	595,923,080

The movement on provision for expected credit losses on balances at Banks and financial institutions, and investments with Islamic Banks is as follows:

_	2023			
	Stage (1)	Stage (2)	Stage (3)	Total
_	U.S. \$	U.S. \$	U.S. \$	U.S. \$
Balance, beginning of the year Net re-measurement of expected	516,978	-	3,108,626	3,625,604
credit losses	(105,610)	19,210	(418,899)	(505,299)
Balance, end of the year	411,368	19,210	2,689,727	3,120,305
	2022			
	Stage (1)	Stage (2)	Stage (3)	Total
_	U.S. \$	U.S. \$	U.S. \$	U.S. \$
Balance, beginning of the year Net re-measurement of expected	411,639	-	2,842,642	3,254,281
credit losses	105,339	_	265,984	371,323
_	100,007		200/701	0.1020

#### 7. Financial assets at fair value through profit or loss

This item represents the following:

2023	2022
U.S. \$	U.S. \$
577,558	644,040
991,515	858,742
3,289,869	3,484,850
2,934,359	4,180,653
7,793,301	9,168,285
	U.S. \$ 577,558 991,515 3,289,869 2,934,359

The Bank recognized cash dividends from financial assets at fair value through profit or loss amounting to U.S. \$ 284,282 as at December 31, 2023, compared to U.S. \$ 488,773 as at December 31, 2022 (note 36).

The Bank recognized losses from revaluation in the consolidated income statement amounting to U.S. \$ 18,020 as of December 31, 2023, compared to losses from revaluation of U.S. \$ 1,048,479 as at December 31, 2022 (note 36).

# 8. Direct credit facilities and Islamic financing This item comprises the following:

	2023	2022
	U.S. \$	U.S. \$
Retail		
Loans*	881,648,030	820,116,946
Overdraft accounts	3,138,472	2,432,321
Credit cards	24,577,858	22,924,591
Current overdrafts	71,832,720	53,128,046
Islamic financing	304,652,665	274,709,972
Large corporate and local regulators		
Loans *	657,953,072	656,733,866
Overdraft accounts	120,293,649	108,060,343
Credit cards	288,364	368,785
Current overdrafts	2,916,047	2,392,858
Islamic financing	557,715,918	468,672,718
Small and medium enterprises		
Loans *	453,618,611	407,591,403
Overdraft accounts	109,588,232	92,290,952
Credit cards	6,278,202	5,726,913
Current overdrafts	12,586,024	4,560,216
Islamic financing	129,034,601	131,787,257
Palestine National Authority		
Loans *	359,489,003	276,578,704
Overdraft accounts and current overdrafts	262,216,167	275,596,256
Islamic financing	163,786,656	174,559,455
J	4,121,614,291	3,778,231,602
Suspended interests, commissions and profits	(17,891,796)	(17,915,869)
Provision for expected credit losses	(264,714,268)	(188,260,868)
·	3,839,008,227	3,572,054,865

A summary of the movement on suspended interests, commissions and profits during the year is as follows:

	2023	2022
	U.S. \$	U.S. \$
Balance, beginning of the year	17,915,869	22,097,961
Suspended interests and profits during the year	8,061,026	4,631,820
Suspended interests and profits transferred to		
revenues during the year	(3,165,609)	(3,754,246)
Suspended interest and profits related to credit		
facilities and Islamic financing being default for		
more than 6 years	(4,315,965)	(2,574,966)
Suspended interests written off	(677,183)	(2,473,847)
Currency variance	73,658	(10,853)
Balance, end of the year	17,891,796	17,915,869

A summary of the movement on gross carrying amount of direct credit facilities and Islamic financing is as follows:

		202	3	
	Stage (1)	Stage (2)	Stage (3)	Total
	U.S. \$	U.S. \$	U.S. \$	U.S. \$
Balance, beginning of the year	2,273,680,717	1,312,724,209	191,826,676	3,778,231,602
Net change during the year	300,567,950	73,223,589	(1,141,191)	372,650,348
Transfers to stage (1)	207,402,238	(206,945,442)	(456,796)	-
Transfers to stage (2)	(379,511,839)	382,726,509	(3,214,670)	-
Transfers to stage (3) Excluding defaulted direct credit facilities and Islamic financing for	(28,797,176)	(45,083,125)	73,880,301	(2/ 470 755)
more than 6 years	-	-	(26,478,755)	(26,478,755)
Facilities written off		<u>-</u>	(2,788,904)	(2,788,904)
Balance, end of the year	2,373,341,890	1,516,645,740	231,626,661	4,121,614,291
		202		
	Stage (1)	Stage (2)	Stage (3)	Total
	U.S. \$	U.S. \$	U.S. \$	U.S. \$
Balance, beginning of the year	2,209,608,392	1,250,567,070	184,900,630	3,645,076,092
Net change during the year	178,580,621	(9,659,002)	(22,676,555)	146,245,064
Transfers to stage (1)	116,385,424	(111,879,200)	(4,506,224)	-
Transfers to stage (2)	(225,166,897)	232,685,197	(7,518,300)	-
Transfers to stage (3) Excluding defaulted direct credit facilities and	(5,726,823)	(48,989,856)	54,716,679	-
Islamic financing for more than 6 years	-	-	(8,694,307)	(8,694,307)
	-	-	(8,694,307) (4,395,247)	(8,694,307) (4,395,247)

A summary of the movement on provision for expected credit losses on direct credit facilities and Islamic financing is as follows:

•			
	202	3	
Stage (1)	Stage (2)	Stage (3)	Total
U.S. \$	U.S. \$	U.S. \$	U.S. \$
20,109,791	65,308,073	102,843,004	188,260,868
2,399,834	(2,192,987)	(206,847)	-
(1,460,879)	2,945,185	(1,484,306)	-
(98,027)	(8,256,962)	8,354,989	-
801,350	54,887,598	45,293,365	100,982,313
-	-	(22,162,790)	(22,162,790)
-	-	86,707	86,707
-	-	(2,111,721)	(2,111,721)
		(341,109)	(341,109)
21,752,069	112,690,907	130,271,292	264,714,268
	U.S. \$  20,109,791 2,399,834 (1,460,879) (98,027) 801,350	Stage (1)         Stage (2)           U.S. \$         U.S. \$           20,109,791         65,308,073           2,399,834         (2,192,987)           (1,460,879)         2,945,185           (98,027)         (8,256,962)           801,350         54,887,598	U.S. \$         U.S. \$         U.S. \$           20,109,791         65,308,073         102,843,004           2,399,834         (2,192,987)         (206,847)           (1,460,879)         2,945,185         (1,484,306)           (98,027)         (8,256,962)         8,354,989           801,350         54,887,598         45,293,365           -         -         (22,162,790)           -         -         (2,111,721)           -         -         (341,109)

_		2022	2	
_	Stage (1)	Stage (2)	Stage (3)	Total
	U.S. \$	U.S. \$	U.S. \$	U.S. \$
Balance, beginning of the	_	_		
year	22,697,443	43,223,196	103,850,332	169,770,971
Transfers to stage (1)	5,941,304	(2,623,563)	(3,317,741)	-
Transfers to stage (2)	(2,646,642)	6,566,446	(3,919,804)	-
Transfers to stage (3)	(5,084,686)	(1,047,028)	6,131,714	-
Net re-measurement of				
expected credit losses	(797,628)	19,189,022	8,111,883	26,503,277
Excluding defaulted direct				
credit facilities and				
Islamic financing				
provisions for more			(/ 440 044)	(( 440 044)
than 6 years	-	-	(6,119,341)	(6,119,341)
Recovery of written off facilities			72.450	72.450
raciities	-	-	73,459	73,459
Provision written off	-	-	(1,921,400)	(1,921,400)
Foreign currency exchange				
differences _	<u>-</u>	<u>-</u>	(46,098)	(46,098)
Balance, end of the year	20,109,791	65,308,073	102,843,004	188,260,868

A summary on the movement on gross carrying amount on direct credit facilities and Islamic financing for retail is as follows:

financing for retail is as fo	llows:	_		
		2023		
	Stage (1)	Stage (2)	Stage (3)	Total
	U.S. \$	U.S. \$	U.S. \$	U.S. \$
Balance, beginning of the				
year	443,487,668	688,391,296	41,432,912	1,173,311,876
Net change during the year	100,869,697	16,017,388	1,505,218	118,392,303
Transfers to stage (1)	41,823,564	(41,441,401)	(382,163)	-
Transfers to stage (2)	(216,844,397)	219,255,961	(2,411,564)	-
Transfers to stage (3)	(12,615,160)	(15,098,957)	27,714,117	-
Excluding defaulted direct				
credit facilities and				
Islamic financing for more than 6 years	_	_	(3,775,674)	(3,775,674)
J			,	,
Facilities written off	<del>-</del>	<del>-</del> -	(2,078,760)	(2,078,760)
Balance, end of the year	356,721,372	867,124,287	62,004,086	1,285,849,745
<u>-</u>		2022		
-	Stage (1)	Stage (2)	Stage (3)	Total
<u>-</u>	U.S. \$	U.S. \$	U.S. \$	U.S. \$
Balance, beginning of the				
year	377,055,962	657,635,824	43,835,261	1,078,527,047
Net change during the year	51,665,030	46,112,869	714,365	98,492,264
Transfers to stage (1)	81,574,606	(78,841,840)	(2,732,766)	-
Transfers to stage (2)	(65,238,865)	68,707,097	(3,468,232)	-
Transfers to stage (3)	(1,569,065)	(5,222,654)	6,791,719	-
Excluding defaulted direct credit facilities and				
Islamic financing for				
more than 6 years	-	_	(1,786,035)	(1,786,035)
Facilities written off	-	-	(1,921,400)	(1,921,400)
Balance, end of the year	443,487,668	688,391,296	41,432,912	1,173,311,876
=	113,107,000	330,371,270	11,702,712	1,170,011,070

A summary of the movement on provision for expected credit losses on direct credit facilities and Islamic financing for retail is as follows:

	· ·			
		20	)23	
·	Stage (1)	Stage (2)	Stage (3)	Total
·	U.S. \$	U.S. \$	U.S. \$	U.S. \$
Balance, beginning of the				
year	586,473	34,197,607	20,472,102	55,256,182
Transfers to stage (1)	656,879	(484,442)	(172,437)	-
Transfers to stage (2)	(589,564)	1,709,924	(1,120,360)	-
Transfers to stage (3) Net re-measurement of	(26,577)	(305,285)	331,862	-
expected credit losses Write off for defaulted direct credit facilities	331,900	10,240,853	16,958,234	27,530,987
and Islamic financing provisions for more than				
6 years	-	-	(2,427,667)	(2,427,667)
Provision written off	<u>-</u>	<u>-</u>	(2,078,760)	(2,078,760)
Balance, end of the year	959,111	45,358,657	31,962,974	78,280,742
		20	)22	
	Stage (1)	Stage (2)	Stage (3)	Total
_	U.S. \$	U.S. \$	U.S. \$	U.S. \$
Balance, beginning of the				
year	3,091,987	22,029,370	24,571,583	49,692,940
Transfers to stage (1)	2,651,961	(2,148,874)	(503,087)	-
Transfers to stage (2)	(420,817)	2,313,615	(1,892,798)	-
Transfers to stage (3) Net re-measurement of	(5,050,420)	1,253,088	3,797,332	-
expected credit losses Write off for defaulted	313,762	10,750,408	(1,789,672)	9,274,498
direct credit facilities and Islamic financing provisions for more than				
6 years	-	-	(1,785,421)	(1,785,421)
Provision written off Foreign currency exchange	-	-	(1,921,400)	(1,921,400)
differences			(4,435)	(4,435)
Balance, end of the year	586,473	34,197,607	20,472,102	55,256,182

A summary of the movement on gross carrying amount of direct credit facilities and Islamic financing for small and medium enterprises is as follows:

		202	3	
	Stage (1)	Stage (2)	Stage (3)	Total
	U.S. \$	U.S. \$	U.S. \$	U.S. \$
Balance, beginning of the				
year	459,982,177	123,808,447	58,166,117	641,956,741
Net change during the year	25,067,538	53,328,230	(4,598,885)	73,796,883
Transfer to stage (1)	20,850,151	(20,777,682)	(72,469)	-
Transfer to stage (2)	(78,603,759)	79,406,007	(802,248)	-
Transfer to stage (3)	(13,757,943)	(11,847,163)	25,605,106	-
Excluding defaulted direct				
credit facilities and Islamic				
financing for more than 6			(, , , , , , , , , , , , , , , , , , ,	(, , , , , , , , , , , , , , , , , , ,
years	-	-	(4,614,993)	(4,614,993)
Facilities written off		<del>-</del>	(32,961)	(32,961)
Balance, end of the year	413,538,164	223,917,839	73,649,667	711,105,670
		202	22	
	Stage (1)	Stage (2)	Stage (3)	Total
	U.S. \$	U.S. \$	U.S. \$	U.S. \$
Balance, beginning of the				
year	367,263,182	106,279,350	66,400,849	539,943,381
Net change during the year	112,992,221	5,650,721	(12,624,363)	106,018,579
Transfer to stage (1)	12,740,805	(11,216,571)	(1,524,234)	-
Transfer to stage (2)	(29,610,203)	31,270,475	(1,660,272)	-
Transfer to stage (3)	(3,403,828)	(8,175,528)	11,579,356	-
Excluding defaulted direct				
credit facilities and Islamic				
financing for more than 6				
years	-		(4,005,219)	(4,005,219)
Balance, end of the year	459,982,177	123,808,447	58,166,117	641,956,741

A summary of the movement on provision for expected credit losses on direct credit facilities and Islamic financing for small and medium enterprises is as follows:

		202	3	
	Stage (1)	Stage (2)	Stage (3)	Total
	U.S. \$	U.S. \$	U.S. \$	U.S. \$
Balance, beginning of the		_	_	_
year	1,814,358	4,789,212	29,344,633	35,948,203
Transfer to stage (1)	432,510	(399,941)	(32,569)	-
Transfer to stage (2)	(392,434)	755,641	(363,207)	-
Transfer to stage (3)	(72,851)	(689,860)	762,711	-
Net re-measurement of				
expected credit losses	(521,684)	18,275,022	10,368,493	28,121,831
Provision for defaulted credit				
facilities and Islamic				
financing for more than 6				
years	-	-	(3,631,605)	(3,631,605)
Provision written off	<u> </u>	<u> </u>	(32,961)	(32,961)
Balance, end of the year	1,259,899	22,730,074	36,415,495	60,405,468

		20.	22	
	Stage (1)	Stage (2)	Stage (3)	Total
	U.S. \$	U.S. \$	U.S. \$	U.S. \$
Balance, beginning of the	_		_	
year	3,265,647	5,589,473	36,157,650	45,012,770
Transfer to stage (1)	1,052,038	(375,316)	(676,722)	-
Transfer to stage (2)	(301,616)	1,215,048	(913,432)	-
Transfer to stage (3)	(34,053)	(1,482,895)	1,516,948	-
Net re-measurement of				
expected credit losses	(2,167,658)	(157,098)	(2,729,447)	(5,054,203)
Write off for defaulted direct				
credit facilities and Islamic				
financing provisions for				
more than 6 years	-	-	(4,005,219)	(4,005,219)
Foreign currency exchange				
differences	<u> </u>	<u>-</u>	(5,145)	(5,145)
Balance, end of the year	1,814,358	4,789,212	29,344,633	35,948,203

A summary of the movement on gross carrying amount of direct credit facilities and Islamic financing for large corporate and local regulators is as follows:

3 3 1	· ·	20:	23	
	Stage (1)	Stage (2)	Stage (3)	Total
	U.S. \$	U.S. \$	U.S. \$	U.S. \$
Balance, beginning of the year	643,476,457	500,524,466	92,227,647	1,236,228,570
Net change during the year	115,873,304	3,877,971	1,952,476	121,703,751
Transfer to stage (1)	144,728,523	(144,726,359)	(2,164)	-
Transfer to stage (2)	(84,063,683)	84,064,541	(858)	-
Transfer to stage (3) Excluding defaulted direct credit facilities and Islamic financing for	(2,424,073)	(18,137,005)	20,561,078	
more than 6 years	-	-	(18,088,088)	(18,088,088)
Facilities written off		<u>-</u>	(677,183)	(677,183)
Balance, end of the year	817,590,528	425,603,614	95,972,908	1,339,167,050
		20:	22	
	Stage (1)	Stage (2)	Stage (3)	Total
	U.S. \$	U.S. \$	U.S. \$	U.S. \$
Balance, beginning of the year Net change during the year Transfer to stage (1) Transfer to stage (2) Transfer to stage (3) Excluding defaulted direct credit facilities and Islamic financing for more than 6 years	625,083,355 127,394,848 22,070,013 (130,317,829) (753,930)	486,651,896 (61,422,592) (21,820,789) 132,707,625 (35,591,674)	74,664,520 (10,766,557) (249,224) (2,389,796) 36,345,604 (2,903,053)	1,186,399,771 55,205,699 - - - - (2,903,053)
Facilities written off		<u>-</u>	(2,473,847)	(2,473,847)
Balance, end of the year	643,476,457	500,524,466	92,227,647	1,236,228,570

A summary of the movement on provision for expected credit losses on direct credit facilities and Islamic financing for large corporate and local regulators is as follows:

		202	23	
	Stage (1)	Stage (2)	Stage (3)	Total
	U.S. \$	U.S. \$	U.S. \$	U.S. \$
Balance, beginning of the				
year	3,181,055	26,321,254	53,026,269	82,528,578
Transfer to stage (1)	1,310,445	(1,308,604)	(1,841)	-
Transfer to stage (2)	(478,881)	479,620	(739)	-
Transfer to stage (3)	1,401	(7,261,817)	7,260,416	-
Net re-measurement of	(2.15/.740)	0/ 071 700	17.0// /20	42 101 / 21
expected credit losses Write off for defaulted direct	(2,156,740)	26,371,723	17,966,638	42,181,621
credit facilities and Islamic				
financing provisions for				
more than 6 years	_	_	(16,103,518)	(16,103,518)
Recovery of written off			(10/100/010)	(10/100/010)
facilities	-	-	86,707	86,707
Foreign currency exchange			•	·
differences		<u> </u>	(341,109)	(341,109)
Balance, end of the year	1,857,280	44,602,176	61,892,823	108,352,279
		0.0	0.0	
	- CI (4)	20.		
	Stage (1)	Stage (2)	Stage (3)	Total
Delenge beginning of the	Stage (1) U.S. \$			Total U.S. \$
Balance, beginning of the	U.S. \$	Stage (2) U.S. \$	Stage (3) U.S. \$	U.S. \$
year	U.S. \$ 2,566,262	Stage (2) U.S. \$ 15,604,353	Stage (3) U.S. \$ 43,121,099	
year Transfer to stage (1)	U.S. \$ 2,566,262 2,237,305	Stage (2) U.S. \$ 15,604,353 (99,373)	Stage (3) U.S. \$ 43,121,099 (2,137,932)	U.S. \$
year Transfer to stage (1) Transfer to stage (2)	U.S. \$ 2,566,262 2,237,305 (1,924,209)	Stage (2) U.S. \$  15,604,353 (99,373) 3,037,783	Stage (3) U.S. \$ 43,121,099 (2,137,932) (1,113,574)	U.S. \$
year Transfer to stage (1) Transfer to stage (2) Transfer to stage (3)	U.S. \$ 2,566,262 2,237,305	Stage (2) U.S. \$ 15,604,353 (99,373)	Stage (3) U.S. \$ 43,121,099 (2,137,932)	U.S. \$
year Transfer to stage (1) Transfer to stage (2) Transfer to stage (3) Net re-measurement of	U.S. \$ 2,566,262 2,237,305 (1,924,209) (213)	Stage (2) U.S. \$ 15,604,353 (99,373) 3,037,783 (817,221)	Stage (3) U.S. \$ 43,121,099 (2,137,932) (1,113,574) 817,434	U.S. \$ 61,291,714
year Transfer to stage (1) Transfer to stage (2) Transfer to stage (3)	U.S. \$ 2,566,262 2,237,305 (1,924,209)	Stage (2) U.S. \$  15,604,353 (99,373) 3,037,783	Stage (3) U.S. \$ 43,121,099 (2,137,932) (1,113,574)	U.S. \$
year Transfer to stage (1) Transfer to stage (2) Transfer to stage (3) Net re-measurement of expected credit losses Write off for defaulted direct credit facilities and Islamic	U.S. \$ 2,566,262 2,237,305 (1,924,209) (213)	Stage (2) U.S. \$ 15,604,353 (99,373) 3,037,783 (817,221)	Stage (3) U.S. \$ 43,121,099 (2,137,932) (1,113,574) 817,434	U.S. \$ 61,291,714
year Transfer to stage (1) Transfer to stage (2) Transfer to stage (3) Net re-measurement of expected credit losses Write off for defaulted direct credit facilities and Islamic financing provisions for	U.S. \$ 2,566,262 2,237,305 (1,924,209) (213)	Stage (2) U.S. \$ 15,604,353 (99,373) 3,037,783 (817,221)	Stage (3) U.S. \$  43,121,099 (2,137,932) (1,113,574) 817,434  12,631,002	U.S. \$ 61,291,714 21,528,624
year Transfer to stage (1) Transfer to stage (2) Transfer to stage (3) Net re-measurement of expected credit losses Write off for defaulted direct credit facilities and Islamic financing provisions for more than 6 years	U.S. \$ 2,566,262 2,237,305 (1,924,209) (213)	Stage (2) U.S. \$ 15,604,353 (99,373) 3,037,783 (817,221)	Stage (3) U.S. \$ 43,121,099 (2,137,932) (1,113,574) 817,434	U.S. \$ 61,291,714
year Transfer to stage (1) Transfer to stage (2) Transfer to stage (3) Net re-measurement of expected credit losses Write off for defaulted direct credit facilities and Islamic financing provisions for more than 6 years Recovery of written off	U.S. \$ 2,566,262 2,237,305 (1,924,209) (213)	Stage (2) U.S. \$ 15,604,353 (99,373) 3,037,783 (817,221)	Stage (3) U.S. \$  43,121,099 (2,137,932) (1,113,574) 817,434  12,631,002	U.S. \$ 61,291,714 21,528,624 (328,701)
year Transfer to stage (1) Transfer to stage (2) Transfer to stage (3) Net re-measurement of expected credit losses Write off for defaulted direct credit facilities and Islamic financing provisions for more than 6 years Recovery of written off facilities	U.S. \$ 2,566,262 2,237,305 (1,924,209) (213)	Stage (2) U.S. \$ 15,604,353 (99,373) 3,037,783 (817,221)	Stage (3) U.S. \$  43,121,099 (2,137,932) (1,113,574) 817,434  12,631,002	U.S. \$ 61,291,714 21,528,624
year Transfer to stage (1) Transfer to stage (2) Transfer to stage (3) Net re-measurement of expected credit losses Write off for defaulted direct credit facilities and Islamic financing provisions for more than 6 years Recovery of written off facilities Foreign currency exchange	U.S. \$ 2,566,262 2,237,305 (1,924,209) (213)	Stage (2) U.S. \$ 15,604,353 (99,373) 3,037,783 (817,221)	Stage (3) U.S. \$  43,121,099 (2,137,932) (1,113,574) 817,434  12,631,002  (328,701)  73,459	U.S. \$ 61,291,714 21,528,624  (328,701) 73,459
year Transfer to stage (1) Transfer to stage (2) Transfer to stage (3) Net re-measurement of expected credit losses Write off for defaulted direct credit facilities and Islamic financing provisions for more than 6 years Recovery of written off facilities	U.S. \$ 2,566,262 2,237,305 (1,924,209) (213)	Stage (2) U.S. \$ 15,604,353 (99,373) 3,037,783 (817,221)	Stage (3) U.S. \$  43,121,099 (2,137,932) (1,113,574) 817,434  12,631,002	U.S. \$ 61,291,714 21,528,624 (328,701)

A summary of the movement on gross carrying amount of direct credit facilities and Islamic financing for Palestine National Authority is as follows:

	2023					
	Stage (1)	Stage (2)	Stage (3)	Total		
	U.S. \$	U.S. \$	U.S. \$	U.S. \$		
Balance, beginning of the						
year	726,734,415	-	-	726,734,415		
Net change during the year	58,757,411	_		58,757,411		
Balance, end of the year	785,491,826		<u> </u>	785,491,826		
	_	202	22			
	Stage (1)	Stage (2)	Stage (3)	Total		
	Stage (1) U.S. \$	Stage (2) U.S. \$	Stage (3) U.S. \$	Total U.S. \$		
Balance, beginning of the						
Balance, beginning of the year						
0 0	U.S. \$			U.S. \$		
year	U.S. \$ 840,205,893			U.S. \$ 840,205,893		

A summary of the movement on provision for expected credit losses on direct credit facilities and Islamic financing for Palestine National Authority is as follows:

	2023					
	Stage (1)	Stage (2)	Stage (3)	Total		
	U.S. \$	U.S. \$	U.S. \$	U.S. \$		
Balance, beginning of the year Expected credit losses during	14,527,905	-	-	14,527,905		
the year	3,147,874			3,147,874		
Balance, end of the year	17,675,779			17,675,779		
<u>-</u>		202	2			
_	Stage (1)	Stage (2)	Stage (3)	Total		
_	U.S. \$	U.S. \$	U.S. \$	U.S. \$		
Balance, beginning of the year Expected credit losses during	13,773,547	-	-	13,773,547		
the year	754,358	<u>-</u>		754,358		
Balance, end of the year	14,527,905	_		14,527,905		

A summary of the movement on the expected credit losses provision for direct credit facilities and Islamic financing that have been defaulted for more than 6 years is as follows:

	2023	2022
	U.S. \$	U.S. \$
Balance, beginning of the year	23,098,840	18,547,616
Additions	22,162,790	6,119,341
Net recovery of provision during the year	(1,270,973)	(1,565,736)
Provision written off	(42,202)	(2,381)
Balance, end of the year	43,948,455	23,098,840

- \* Loans are presented net of their related interest and commission received in advance which amounted to U.S. \$ 4,707,555 and U.S. \$ 3,472,296 as at December 31, 2023 and 2022, respectively. In addition, direct Islamic financing presented net of unearned profits amounted to U.S. \$ 132,368,933 and U.S. \$ 91,694,422 as at December 31, 2023 and 2022, respectively.
- Gross direct credit facilities and Islamic financing net of suspended interest, commissions and profits according to PMA regulations as at December 31, 2023 and 2022 amounted to U.S. \$ 492,041,528 and U.S. \$ 454,778,516 representing (11.99%) and (12.09%) of direct credit facilities and Islamic financing net of suspended interests, commissions and profits, respectively.
- Defaulted direct credit facilities and Islamic financing net of suspended interests, commissions and profits as at December 31, 2023 and 2022 amounted to U.S. \$ 213,734,865 and U.S. \$ 173,910,807 representing (5.21%) and (4.62%) of direct credit facilities and Islamic financing net of suspended interests, commissions and profits, respectively.
- According to PMA instructions No. (1/2008), defaulted credit facilities and Islamic financing for more than 6 years were excluded from the Bank's consolidated financial statements. The balance of provision and suspended interest and profits for the excluded credit facilities and Islamic financings amounted to U.S. \$ 62,190,228 and U.S. \$ 38,038,441 as at December 31, 2023 and 2022, respectively.
- Direct credit facilities and Islamic financing granted to Palestine National Authority as at December 31, 2023 and 2022 amounted to U.S. \$ 785,491,826 and U.S. \$ 726,734,415 representing (19.06%) and (19.23%) of gross direct credit facilities and Islamic financing, respectively.

- Direct credit facilities and Islamic financing guaranteed by Palestine National Authority as at December 31, 2023 and 2022 amounted to U.S. \$ 12,810,564 and U.S. \$ 16,293,051 representing (0.31%) and (0.43%) of gross direct credit facilities and Islamic financing, respectively.
- The fair value of collaterals obtained in lieu of direct credit facilities and Islamic financing amounted to U.S. \$ 1,382,275,663 and U.S. \$ 1,324,271,442 as at December 31, 2023 and 2022, respectively.
- Credit facilities and Islamic financing granted to non-residents amounted to U.S. \$
  15,538,866 and U.S. \$ 13,783,394 as at December 31, 2023 and 2022, respectively.
- Credit facilities and Islamic financing granted to the public sector employees as at December 31, 2023 and 2022 amounted to U.S. \$ 602,677,190 and U.S. \$ 594,457,998 representing (14.62%) and (15.73%) of gross direct credit facilities and Islamic financing, respectively. Which also represents (96.7%) and (99.80%) of regulatory capital as of December 31, 2023 and 2022, respectively.
- Credit facilities and Islamic financing granted to the green line Palestinian workers as at December 31, 2023 and 2022 amounted to U.S. \$ 90,071,790 and U.S. \$ 33,317,654 representing (2.19%) and (0.88%) of gross direct facilities and Islamic financing, respectively.

Following is the distribution of credit facilities and Islamic financing net of suspended interests, commissions and profits by economic sector:

	2023	2022
	U.S. \$	U.S. \$
Real estate and construction	1,030,414,955	944,288,866
Palestine National Authority	785,491,826	726,734,415
Consumer commodities	795,671,483	705,890,768
Retail and wholesale	700,942,463	634,162,314
Services sector	360,383,882	387,353,934
Manufacturing	296,112,643	213,950,768
Financial sector	51,386,953	42,846,717
Tourism	38,442,192	40,350,558
Transportation	23,531,847	17,577,461
Agricultural	21,344,251	47,159,932
	4,103,722,495	3,760,315,733

The Bank grants credit facilities partially guaranteed by loan guarantee institutions. The distribution of these credit facilities is as follows:

	December 31, 2023			
	Granted	Outstanding	Guarantor	Defaulted
	amount	balance	share	debts
Type of credit facilities	U.S. \$	U.S. \$	%	U.S. \$
Production loans	23,228,179	16,332,862	70	2,909,964
Operating loans	34,433,724	24,006,018	50-75	624,792
Development loans	21,721,890	16,969,850	50	8,764,044
Small and medium				
sized projects' loans	34,698,149	23,776,446	50-75	2,077,470
	114,081,942	81,085,176		14,376,270
		December 31	, 2022	
	Granted	December 31 Outstanding	, 2022 Guarantor	Defaulted
	Granted amount		·	Defaulted debts
Type of credit facilities		Outstanding	Guarantor	
Type of credit facilities Production loans	amount	Outstanding balance	Guarantor share	debts
Production loans Operating loans	amount U.S. \$	Outstanding balance U.S. \$	Guarantor share %	debts U.S. \$
Production loans Operating loans Development loans	amount U.S. \$ 25,598,160	Outstanding balance U.S. \$ 18,786,214	Guarantor share % 70	debts U.S. \$ 3,014,350
Production loans Operating loans Development loans Small and medium	amount U.S. \$ 25,598,160 24,875,484 21,298,972	Outstanding balance U.S. \$ 18,786,214 19,110,145 17,893,892	Guarantor share % 70 50-75 50	debts U.S. \$ 3,014,350 669,943 7,461,726
Production loans Operating loans Development loans	amount U.S. \$ 25,598,160 24,875,484	Outstanding balance U.S. \$ 18,786,214 19,110,145 17,893,892 39,273,808	Guarantor share % 70 50-75	debts U.S. \$ 3,014,350 669,943
Production loans Operating loans Development loans Small and medium	amount U.S. \$ 25,598,160 24,875,484 21,298,972	Outstanding balance U.S. \$ 18,786,214 19,110,145 17,893,892	Guarantor share % 70 50-75 50	debts U.S. \$ 3,014,350 669,943 7,461,726

9. Financial assets at fair value through other comprehensive income Financial assets at fair value through other comprehensive income comprise of the following:

Investments

			investments	
	Quoted	Unquoted	in financial	
	shares	financial assets	portfolios	Total
	U.S. \$	U.S. \$	U.S. \$	U.S. \$
December 31, 2023				
Local	22,546,179	8,979,789	-	31,525,968
Foreign	26,661,151	1,523,275	1,188,072	29,372,498
	49,207,330	10,503,064	1,188,072	60,898,466
December 31, 2022				
Local	24,968,480	9,912,962	-	34,881,442
Foreign	21,994,037	1,469,322	1,181,432	24,644,791
	46,962,517	11,382,284	1,181,432	59,526,233

The Bank recognized cash dividends from financial assets at fair value through other comprehensive income items listed in the local markets totaling U.S. \$ 2,829,429 as at December 31, 2023, compared to U.S. \$ 2,474,650 as at December 31, 2022 (note 36).

Summary of the movement on fair value reserve during the year is as follows:

,	2023	2022
	U.S. \$	U.S. \$
Balance, beginning of the year	3,344,655	(1,692,549)
Change in fair value through other		
comprehensive income items	(3,450,824)	4,685,412
Reserve of financial assets at fair value		
through comprehensive income recognized		
directly in retained earnings *		351,792
Balance, end of the year	(106,169)	3,344,655

<sup>\*</sup> The sales were made during the year 2022 with the aim of financing some other investment activities and with the aim of exiting some investments that did not achieve the required return required by the Bank and its subsidiaries.

#### 10. Financial assets at amortized cost

Financial assets at amortized cost compromise of the following:

	Treasury	Quoted	Unquoted	Islamic	Provision	
	bills	bonds	bonds	Sukuk	for ECL	Total
	U.S. \$	U.S. \$	U.S. \$	U.S. \$	U.S. \$	U.S. \$
2023						
Local	-	-	12,500,000	-	(260,608)	12,239,392
Foreign	84,101,342	23,715,634		43,485,703	(4,187,838)	147,114,841
	84,101,342	23,715,634	12,500,000	43,485,703	(4,448,446)	159,354,233
2022						
Local	40,593,630	-	12,500,000	-	(1,140,470)	51,953,160
Foreign	112,745,462	39,103,971	-	41,673,325	(4,169,446)	189,353,312
	153,339,092	39,103,971	12,500,000	41,673,325	(5,309,916)	241,306,472

The summary of the movement on the gross carrying amount of financial assets at amortized cost is as follows:

	2023				
	Stage (1)	Stage (2)	Stage (3)	Total	
	U.S. \$	U.S. \$	U.S. \$	U.S. \$	
Balance, beginning of the					
year	229,674,446	13,518,617	3,423,325	246,616,388	
Net change during the					
year	(76,305,123)	(5,609,408)	-	(81,914,531)	
Disposals during the year	-	-	(899,178)	(899,178)	
Transfer to stage (2)	(18,297,228)	18,297,228		-	
Balance, end of the year	135,072,095	26,206,437	2,524,147	163,802,679	
		202	22		
	Stage (1)	Stage (2)	Stage (3)	Total	
	U.S. \$	U.S. \$	U.S. \$	U.S. \$	
Balance, beginning of the					
year	213,813,466	14,531,171	3,663,425	232,008,062	
Net change during the year	16,366,311	(1,517,885)	(240,100)	14,608,326	
Transfer to stage (1)	494,669	(494,669)	-	-	
Transfer to stage (2)	(1,000,000)	1,000,000			
Balance, end of the year	229,674,446	13,518,617	3,423,325	246,616,388	

The movement on provision for expected credit losses on financial assets at amortized cost is as follows:

oost is as remotter						
	2023					
	Stage (1)	Stage (2)	Stage (3)	Total		
	U.S. \$	U.S. \$	U.S. \$	U.S. \$		
Balance, beginning of the year Net re-measurement of expected credit loss	1,786,677	99,914	3,423,325	5,309,916		
provision during the year	(1,008,352)	1,046,060	-	37,708		
Disposals during the year	-	-	(899,178)	(899,178)		
Transfer to stage (2)	(261,262)	261,262	-	-		
Balance, end of the year	517,063	1,407,236	2,524,147	4,448,446		
	2022					
	Stage (1)	Stage (2)	Stage (3)	Total		
	U.S. \$	U.S. \$	U.S. \$	U.S. \$		
Balance, beginning of the year Net re-measurement of expected credit loss	951,545	145,805	2,065,295	3,162,645		
provision during the year Transfer to stage (1)	832,267 3,733	(43,026) (3,733)	1,358,030 -	2,147,271 -		
Transfer to stage (2)	(868)	868				
Balance, end of the year	1,786,677	99,914	3,423,325	5,309,916		

Interest on U.S. Dollar financial assets at amortized cost ranges between 3.25% and 12%. Interest on Jordanian Dinar financial assets at amortized cost ranges between 3.17% and 6.49%.

Interest on Kuwaiti Dinar financial assets at amortized cost ranges between 5% and 7%.

Interest on Euro financial assets at amortized cost ranges between 5.18% and 5.74%.

Financial assets at amortized cost mature within a period from one month to 8 years.

Foreign governments' treasury bonds represent the Bank's investment in listed Jordanian treasury bonds, where the interest rate on these assets ranges from 3.17% to 6.49% and matures within a period of two months to three years.

Profits on Islamic Sukuk ranges between 3.23~% and 8.78~% and matures within a period from one month to eight years.

## 11. Investment in associates and a joint venture

Following are the details of investments in associates, as at December 31, 2023 and 2022:

		Owne	rship	Subscribed S	hare Capital
	Country of	2023	2022	2023	2022
	Incorporation	%	%	U.S. \$	U.S. \$
Abraj Co, for Development &					
Investment (Abraj) *	Palestine	21	21	7,043,518	7,233,420
The Palestinian Company for					
Money Transportation and					
Valuables and Banking					
Services (Aman) **	Palestine	30	30	1,127,532	865,421
Qudra for energy solutions***	Palestine	50	50	3,687,071	3,898,011
				11,858,121	11,996,852

- \* Abraj Company for Development and Investment (Abraj) was incorporated in 2008 in Palestine with goals of conducting all kinds of construction, real estate and commercial activities. Abraj's paid-in share capital consists of 25 million shares at a U.S. \$ 1 par value per share. During the year 2023, the General Assembly of Abraj decided to distribute cash dividends amounting to U.S. \$ 1,500,000, with the Bank's share amounting to U.S. \$ 315,744.
- \*\* The Palestinian Company for Money and Valuables Transfer (Aman) was incorporated in 2008 in Palestine. Aman provides money transfer services alongside transferring valuable collectibles and commercial papers inside and outside Palestine. Aman's authorized and paid-in share capital consists of 1 million shares at a U.S. \$ 1 par value per share as at December 31, 2023 and 2022.
- \*\*\* Qudra Energy Solutions Company (Qudra) was incorporated as a private limited stock company during 2020 with a capital of 8 million shares with U.S. \$ 1 par value per share. The bank owns 50% of the Qudra's shares. Qudra is jointly managed in cooperation with the he National Aluminum & profile company (NAPCO), so the company has been classified as a joint venture. Qudra works to provide modern renewable energy solutions to individuals and organizations. The authorized and paid-in share capital of Qudra as at December 31, 2023 amounted to U.S. \$ 8 million. Qudra commenced its operational activities during 2021.

Following is the movement on investment in associates and a joint venture:

	2023	2022
	U.S. \$	U.S. \$
Balance, beginning of the year	11,996,852	9,671,052
Bank's share of results of associates	387,953	2,671,724
Bank's share of results of joint venture	(210,940)	(45,924)
Cash dividends	(315,744)	(300,000)
Balance, end of the year	11,858,121	11,996,852

Following is summarized information related to the Bank's investments in associates:

	Abraj		Aman	
	2023	2022	2023	2022
	U.S. \$	U.S. \$	U.S. \$	U.S. \$
The financial position of associates:				
Total assets	55,012,771	51,671,050	5,027,182	4,825,643
Total liabilities	(11,944,957)	(12,649,181)	(1,617,455)	(2,276,764)
Total equity	43,067,814	39,021,869	3,409,727	2,548,879
Bank's share	9,044,241	8,194,593	1,022,918	764,664
Book value before adjustments	9,044,241	8,194,593	1,022,918	764,664
Adjustments	(2,000,723)	(961,173)	104,614	100,757
Book value after adjustments	7,043,518	7,233,420	1,127,532	865,421
Revenues and results of operations:				
Net revenues	1,737,833	1,690,001	4,792,817	4,828,323
Operational, administrative and				
general expenses	(826,185)	(678,520)	(3,724,449)	(3,727,204)
Finance costs	(308,516)	(240,893)	(49,008)	(48,045)
Gains (Losses) from revaluation of financial assets at fair value				
through profit and loss	-	16,208,664	(77,013)	-
Other revenues (expenses), net	36,117	(75,954)	118,683	(158,541)
Profit before tax	639,249	16,903,298	1,061,030	894,533
Tax expense	(40,000)	(5,084,629)	(187,327)	(261,857)
Net profit after tax of the year	599,249	11,818,669	873,703	632,676
Comprehensive income items				
Total comprehensive income	599,249	11,818,669	873,703	632,676
Bank's share	125,842	2,481,921	262,111	189,803

Following is the movement of the financial information related to the Banks' investment in Qudra (Joint Venture):

	2023	2022
	U.S. \$	U.S. \$
Statement of financial position for joint venture		
Total assets	23,434,794	24,047,902
Total liabilities	(16,060,651)	(16,251,880)
Net equity	7,374,143	7,796,022
Banks' share	3,687,071	3,898,011
Carrying amount of the investment	3,687,071	3,898,011
Revenues and results of operations		
Revenues	3,027,620	3,559,282
Results of operations	(421,879)	(91,848)
Banks' share of results of operations of a joint		
venture	(210,940)	(45,924)

## 12. Investment properties

Investment properties are presented at fair value and changes in fair value are recognized in the consolidated income statement. Following is the movement on investment properties:

	2023	2022
	U.S. \$	U.S. \$
Balance, beginning of the year	22,930,742	25,962,178
Additions during the year	1,810,165	454,745
Sale of investment properties *	-	(3,792,861)
Transferred to Islamic financing	(146,000)	-
Transfers from projects in progress (note 14)	-	73,533
Change in fair value during the year	181,533	233,147
Balance, end of the year	24,776,440	22,930,742

<sup>\*</sup> During the year 2022, the Arab Islamic Bank (a subsidiary) sold part of its investments properties which resulted in a loss amounted to U.S \$ 249,870 recorded in the consolidated income statement.

The fair value of investment properties is determined based on an annual appraisal conducted by accredited independent appraisers.

## 13. Property, Plant and Equipment and right of use assets

	Duildings and	Furniture		Loopahald		Dight of use	
	Buildings and real estate *	and Equipment	Computers	Leasehold improvements	Vehicles	Right of use assets	Total
<u>2023</u>	U.S. \$	U.S. \$	U.S. \$	U.S. \$	U.S. \$	U.S. \$	U.S. \$
<u>Cost:</u>							
Balance, beginning of the year	48,347,490	116,545,560	18,513,423	15,695,479	5,151,280	45,893,671	250,146,903
Additions	250,000	4,976,245	870,406	565,220	701,272	1,929,722	9,292,865
Transfers from projects in progress	-	674,631	324,687	18,546	-	-	1,017,864
Disposals		(347,539)	(843,472)	(11,073)	(99,138)	(443,770)	(1,744,992)
Balance, end of the year <u>Accumulated Depreciation and</u> <u>Impairment:</u>	48,597,490	121,848,897	18,865,044	16,268,172	5,753,414	47,379,623	258,712,640
Balance, beginning of the year	9,600,359	84,999,508	16,514,641	11,166,785	1,675,087	16,915,098	140,871,478
Depreciation for the year	633,008	6,822,075	1,003,242	1,949,811	376,989	4,817,612	15,602,737
Impairment losses	96,274	817,485	11,690	-	5,151	-	930,600
Disposals		(275,648)	(843,412)	(11,073)	(24,731)	(194,537)	(1,349,401)
Balance, end of the year	10,329,641	92,363,420	16,686,161	13,105,523	2,032,496	21,538,173	156,055,414
Net book value	38,267,849	29,485,477	2,178,883	3,162,649	3,720,918	25,841,450	102,657,226

	Buildings and	Furniture and		Leasehold		Right of use	
	real estate *	Equipment	Computers	improvements	Vehicles	assets	Total
<u>2022</u>	U.S. \$	U.S. \$	U.S. \$	U.S. \$	U.S. \$	U.S. \$	U.S. \$
<u>Cost:</u>							
Balance, beginning of the year Additions and transfers from	47,779,280	113,025,292	17,949,438	15,007,205	4,834,169	43,818,302	242,413,686
projects in progress	568,210	4,313,435	563,985	688,274	811,217	2,488,562	9,433,683
Disposals		(793,167)			(494,106)	(413,193)	(1,700,466)
Balance, end of the year <u>Accumulated Depreciation:</u>	48,347,490	116,545,560	18,513,423	15,695,479	5,151,280	45,893,671	250,146,903
Balance, beginning of the year	8,978,248	77,872,843	15,395,036	10,168,599	1,691,669	12,409,477	126,515,872
Depreciation for the year Disposals	622,111	7,797,253 (670,588)	1,119,605 -	998,186	380,170 (396,752)	4,625,853 (120,232)	15,543,178 (1,187,572)
Balance, end of the year	9,600,359	84,999,508	16,514,641	11,166,785	1,675,087	16,915,098	140,871,478
Net book value	38,747,131	31,546,052	1,998,782	4,528,694	3,476,193	28,978,573	109,275,425

<sup>\*</sup> Buildings and real estate include parcels of land owned by the Bank to carry out its Banking activities amounted to U.S. \$ 15,700,255 as at December 31, 2023 and 2022.

Property, plant and equipment include U.S. \$84,413,693 and U.S. \$83,399,376 of fully depreciated assets that are still used in the Bank's operations as at December 31, 2023 and 2022, respectively.

## 14. Projects in progress

The item includes the cost of the construction, expansion, renovation and improvements of the Banks' branches, as well as the construction, expansion, renovation and leasehold improvements for the building and branches and software of the Arab Islamic Bank (subsidiary). Following is the movement on the projects in progress:

S. \$
56,792
77,541
73,533)
21,257)
19,543

As at December 31, 2023 the estimated cost to complete projects in progress amounted to U.S. \$ 2,450,004. These projects are expected to be completed during the year 2024.

## 15. Intangible assets

		Computer	
	Goodwill*	software	Total
	U.S. \$	U.S. \$	U.S. \$
Cost			
Balance as at January 1, 2023	3,774,558	28,541,006	32,315,564
Additions	-	2,095,721	2,095,721
Transfers from projects in progress			
(note 14)		43,420	43,420
Balance as at December 31, 2023	3,774,558	30,680,147	34,454,705
Amortization			
Balance as at January 1, 2023	_	17,330,678	17,330,678
Additions	_	2,388,427	2,388,427
Balance as at December 31, 2023		19,719,105	19,719,105
Net Book Value		17,717,100	17,717,103
As at December 31, 2023	3,774,558	10,961,042	14,735,600
		Computer	
	Goodwill*	software	Total
	U.S. \$	U.S. \$	U.S. \$
Cost			
Balance as at January 1, 2022	3,774,558	25,841,995	29,616,553
Additions		2,699,011	2,699,011
Balance as at December 31, 2022	3,774,558	28,541,006	32,315,564
Amortization			
Balance as at January 1, 2022	_	15,002,660	15,002,660
Additions	_	2,328,018	2,328,018
Balance as at December 31, 2022		17,330,678	17,330,678
Net Book Value			
As at December 31, 2022	3,774,558	11,210,328	14,984,886
·		<del></del>	

<sup>\*</sup> The impairment of the expected recoverable value of the goodwill resulting from the acquisition of the Arab Islamic Bank was studied based on the fair value after deducting the selling costs, according to the trading prices of the Arab Islamic Bank share (level one) as on December 31, 2023 and 2022. The book value of the investment was also compared to its market value, so that the market value of the investment was greater than the book value, and hence, it did not result in any impairment losses on the recorded goodwill.

#### 16. Other assets

This item comprises the following:

	2023	2022
	U.S. \$	U.S. \$
Clearing checks	19,878,966	2,997,174
Accrued interests and commissions	15,163,200	13,063,243
Palestine national keys accounts	14,280,249	-
Accounts receivable and temporary advance		
payments, net*	10,980,869	10,626,717
Advance payments	10,966,300	8,997,925
Stationery and printings material and equipment in stores	4,683,762	2,385,007
Assets obtained by the Bank by calling on collateral**	1,867,828	2,389,249
Unreceived cash dividends	239,822	-
Positive financial derivatives	-	7,531,513
Other current assets	2,745,650	2,263,795
	80,806,646	50,254,623

<sup>\*</sup> Accounts receivable and temporary advance payments are shown in net. During 2023, provision was recorded in an amount of U.S. \$ 298,461. During 2022, the Bank recovered a provision of an amount of U.S. \$ 300,000.

\*\* This item comprises the movement on assets obtained by Bank calling on collateral:

	2023	2022
	U.S. \$	U.S. \$
Balance, beginning of the year	3,066,780	1,457,400
Additions during the year	453,590	1,609,380
	3,520,370	3,066,780
Less: impairment losses	(1,652,542)	(677,531)
Balance, end of the year	1,867,828	2,389,249

## 17. Palestine Monetary Authority's deposits

This item comprises the following:

	2023	2022
	U.S. \$	U.S. \$
Current accounts	20,377,357	3,317,152
Term deposits maturing within 3 months or less	80,432,601	70,881,775
Swap deposits maturing within 3 months or less	27,733,097	15,593,985
Deposits maturing in more than 3 months	74,879,361	89,311,038
Motivational deposits maturing in more than 3 months*		20,000,000
	203,422,416	199,103,950

<sup>\*</sup> This item represents the value of motivational deposits from PMA to the Arab Islamic Bank (a subsidiary) with the aim of mitigating the economic effects of the Corona Virus (Covid 19) crisis on the activities of the subsidiary and the losses it sustained as a result of postponing customer installments during the year 2020. These deposits matured on September 27, 2023, whereas PMA's return is 0.5% on these deposits.

## 18. Banks and financial institutions' deposits

This item comprises the following:

	Current and on-demand accounts	Term deposits maturing within 3 months or less	Swap deposits maturing within 3 months or less	deposits maturing in more than 3 months	Total
	U.S. \$	U.S. \$	U.S. \$	U.S. \$	U.S. \$
2023					
Local	43,769,638	50,771,773	72,000,000	-	166,541,411
Foreign	31,997,358	-	6,000,000	-	37,997,358
	75,766,996	50,771,773	78,000,000		204,538,769
2022					
Local	270,152	39,746,711	11,483,650	2,932,086	54,432,599
Foreign	23,914,412	-	15,321,000	-	39,235,412
	24,184,564	39,746,711	26,804,650	2,932,086	93,668,011

#### 19. Customers' deposits

	2023	2022
	U.S. \$	U.S. \$
<u>Customers' deposits</u>		
Current and on-demand deposits	2,411,697,567	1,985,682,703
Saving deposits	1,494,004,590	1,394,367,423
Time deposits	664,893,209	664,789,756
Debit balances - temporarily credit	32,256,255	18,658,495
	4,602,851,621	4,063,498,377
Unrestricted investment accounts		
Saving deposits	593,567,146	601,739,408
Time deposits	282,141,298	301,375,570
	875,708,444	903,114,978
	5,478,560,065	4,966,613,355

- Public sector deposits amounted to U.S. \$ 219,245,012 and U.S. \$ 228,679,521 representing 4.00% and 4.60% of total deposits as at December 31, 2023 and 2022, respectively.
- Non-bearing interest and profit deposits amounted to U.S. \$ 3,947,229,822 and U.S. \$ 3,398,708,621 representing 72.05% and 62.04% of total deposits as at December 31, 2023 and 2022, respectively.
- Dormant deposits amounted to U.S. \$ 121,207,546 and U.S. \$ 121,126,284 representing 2.21% and 2.44% of total deposits as at December 31, 2023 and 2022, respectively.
- Restricted deposits amounted to U.S. \$ 156,588,174 and U.S. \$ 82,085,901 representing 2.86% and 1.65% of total deposits as at December 31, 2023 and 2022, respectively.

#### 20. Cash margins

This item represents cash margins against:

	2023	2022
	U.S. \$	U.S. \$
Direct credit facilities and Islamic financing	248,626,732	223,989,287
Indirect credit facilities and Islamic financing	38,888,411	34,968,125
Others	41,652,086	41,153,075
	329,167,229	300,110,487

The interest rate on these margins ranges between 0.1% and 5.25%, and they are due within a period of one month to five years.

#### 21. Subordinated Loan

During the year, the Bank signed a subordinated loan agreement with the Arab Fund for Economic and Social Development for an amount of U.S. \$ 30 million. This loan is subject to an annual interest rate of 6%, payable quarterly. The loan is to be repaid in a single installment after 6 years from the date of loan withdrawal. Subsequent to the consolidated financial statements date, the loan amount has not been transferred as of the consolidated financial statements date.

During 2016, the Bank obtained the subordinated loan in accordance with a subordinated loan agreement signed on June 20, 2016, with International Finance Corporation (IFC) in the amount of U.S. \$ 50 million payable on 10 semiannual installments for 10 years with 5 years of grace period. The first installment is due on December 15, 2021 and the last installment will become due on June 15, 2027.

On May 30, 2017, the Bank signed additional subordinated loan agreement with International Finance Corporation (IFC) according to which the subordinated loan was increased by U.S. \$ 25 million to become U.S. \$ 75 million under the same terms and conditions of the subordinated loan agreement stated above.

These loans are subject to an effective annual interest rate ranging from 6.960% to 8.088%, the interest will be paid on semiannual basis and started from December 15, 2016.

During the year, the Bank paid an amount of U.S. \$ 15 million of the value of this subordinated loan, bringing the outstanding balance to U.S. \$ 45 million and U.S. \$ 60 million as at December 31, 2023 and 2022, respectively.

## 22. Loans and borrowings

Details of this item are as follows:

2023	2022
U.S. \$	U.S. \$
30,347,188	31,307,124
26,000,000	30,000,000
10,555,556	7,777,778
7,142,857	8,571,429
74,045,601	77,656,331
	U.S. \$ 30,347,188 26,000,000  10,555,556 7,142,857

\* During 2018, the Bank signed a green project financing agreement with the French Agency for development (the Agency) and accordingly, the Bank initiated the "Sunref Palestine" project. The project aims to introduce the Agency's green project initiative which is supported by the European Union. The agreement grants the Bank facilities at a maximum amount of Euro 12,500,000. The loan is to be settled through 20 semiannual installments with a grace period of 36 months. The first installment was due on November 30, 2021 and the last installment will become due on May 31, 2031. The loan is subject to an annual interest rate ranging from 1.52% to 2.62%.

During 2021, the Bank signed new financing agreement with the Agency of a maximum amount of U.S. \$ 30 million. The loan is to be settled through 13 semiannual installments with a grace period of 24 months. The loan is subject to average annual interest rate of 6.22%.

The outstanding balance as at December 31, 2023 and 2022 amounted to U.S. \$ 30,347,188 and U.S. \$ 31,307,124, respectively.

\*\* During 2020, the Bank signed an agreement with the Arab Fund for Economic and Social Development by the amount of U.S. \$ 30 million to finance credit facilities of small and medium entities. The loan to be settled through 15 semiannual installments with a grace period of 36 months. The first installment will be due on June 30, 2023 and the last installment will become due on June 30, 2030. The loan is subject to average annual interest rate of 3%. During the year, the Bank paid an amount of U.S. \$ 4 million. The outstanding balance as at December 31, 2023 and 2022 amounted to U.S. \$ 26 million and U.S. \$ 30 million, respectively.

- \*\*\* During 2021, the Bank signed an agreement with the European Bank for Reconstruction and Development by the amount of U.S. \$ 15,000,000 to finance credit facilities of small and medium enterprises. During 2021, an amount of U.S. \$ 10,000,000 was transferred. The loan is to be settled through 9 semiannual installments with a grace period of 18 months. The first installment will be due on June 15, 2022 and the last installment will become due on June 15, 2026. The loan is subject to average annual interest rate of Libor plus 3%. The parties agreed on an interest rate of 6.02% for the year 2023. Furthermore, during the year 2023, the remaining amount of the loan, totaling U.S. \$ 5 million, was transferred at an interest rate of 8.21% for the year 2023. The outstanding balance as at December 31, 2023 and 2022 amounted to U.S. \$ 10,555,556 and U.S. \$ 7,777,778, respectively.
- \*\*\*\* During 2021, the Bank signed an agreement with the European Investment Bank for an amount of U.S. \$ 50 million with the aim of financing credit facilities to support small and medium enterprises. An amount of U.S. \$ 10 million was transferred during 2021, and the rest of the amount will be transferred in the coming years. This loan is repayable in 14 semi-annual installments. The first installment will be due on May 15, 2022, and the last settlement will become due on November 15, 2028. The loan is subject to an annual interest rate of 3.431% and 0.5% on the unutilized balance.

The outstanding balance as at December 31, 2023 and 2022 amounted to U.S. \$ 7,142,857 and U.S. \$ 8,571,429 respectively.

#### 23. Istidama loans from Palestine Monetary Authority

This item represents PMA's deposits as per PMA instructions number (22/2020) and (8/2021) to mitigate the economic impacts of Coronavirus (COVID-19) outbreak on the economic activities and projects especially the small and medium projects. PMA charges an interest of 0.5% on the credit facilities and Islamic financing granted and the Bank earns a declining interest at a maximum rate of 3% from borrowers, this excludes borrowers within the microenterprise financing program.

Istidama loans amounted to U.S. \$ 23,405,534 and U.S. \$ 32,110,614 as at December 31, 2023 and December 31, 2022, respectively.

#### 24. Lease liabilities

Movement on lease liabilities are as follows:

2023	2022
U.S. \$	U.S. \$
30,105,511	31,900,160
1,929,722	2,488,562
734,199	781,680
(440,176)	(370,744)
(5,234,582)	(4,694,147)
27,094,674	30,105,511
	30,105,511 1,929,722 734,199 (440,176) (5,234,582)

The liabilities related to rent contracts are deducted using a discount rate of 3.01% and return of 3.4%. The expected life of the lease liabilities has been calculated over a period of 10 years.

The amount of the lease expense for short-term contracts and lease contracts of low-value assets that were recognized in the consolidated income statement for the year ended December 31, 2023 and December 31, 2022 amounted to U.S. \$ 803,538 and U.S. \$ 766,549, respectively (note 39).

## 25. Sundry provisions

	Balance, beginning of the year U.S. \$	Provided during the year U.S. \$	Paid during the year U.S. \$	Balance, end of the year U.S. \$
December 31, 2023				
End of service provision	50,136,062	10,481,022	(9,998,835)	50,618,249
Lawsuits provision	2,219,435	254,176		2,473,611
	52,355,497	10,735,198	(9,998,835)	53,091,860
<u>December 31, 2022</u>				
End of service provision	48,763,888	10,641,157	(9,268,983)	50,136,062
Lawsuits provision	2,219,435			2,219,435
	50,983,323	10,641,157	(9,268,983)	52,355,497

End of service provision is calculated in accordance with the applicable labor law in Palestine and the Bank's personnel affairs system. The Bank also conducts an actuarial study to verify that there are no fundamental differences in calculating provisions in accordance with the IAS (19).

## 26. Taxes provisions

Movement on taxes provisions during the year ended December 31, 2023 and 2022 are as follows:

	2023	2022
	U.S. \$	U.S. \$
Balance, beginning of the year	35,440,008	21,492,314
Additions	27,843,936	40,691,196
Payments during the year	(39,820,380)	(27,278,003)
Currency variance and transfers	(1,503,340)	534,501
Balance, end of the year	21,960,224	35,440,008

Tax expenses as disclosed in the consolidated Income Statement are as follows:

	2023	2022
	U.S. \$	U.S. \$
Provision for the year	33,307,822	43,797,331
Deferred tax assets additions *	(29,084,742)	-
Deferred tax liabilities additions *	2,686,546	-
Excess provision from prior years	(4,600,000)	(2,314,115)
Motivational tax discounts and other settlements	(863,886)	(792,020)
Tax expenses presented in the consolidated income		
statement for the year	1,445,740	40,691,196

<sup>\*</sup> This item represents the balance of deferred tax assets amounting to U.S. \$ 29,084,742 which is calculated on the provision for expected credit losses related to direct credit facilities for stages one and two, and the end of service provision. The balance of deferred tax liabilities amounting to U.S. \$ 2,686,546 is calculated on the unrealized gains on the revaluation of investment properties. These deferred taxes are calculated due to temporary timing differences as of the date of the consolidated financial statements. During the year, the Bank's management revised its accounting estimates regarding the realization of deferred tax assets calculated on these items based on its experiences derived from recent settlements with tax authorities, in accordance with the laws, regulations, and instructions applicable in Palestine.

Reconciliation between accounting income and taxable income for the Bank is as follows:

	2023	2022
	U.S. \$	U.S. \$
Accounting profit	17,936,254	107,337,833
Profit not subject to value added tax	(6,528,597)	(11,681,112)
Non-deductible tax expenses	114,567,190	64,599,186
Gross profit subject to value added tax	125,974,847	160,255,907
Deduct: Value added tax	(17,734,469)	(22,104,263)
Value added tax on salaries	(8,470,437)	(8,135,580)
Adjustment for income tax calculation		
purpose	(11,337,478)	1,332,296
Taxable income	88,432,463	131,348,360
Income tax	13,264,869	19,702,254
Taxes payable for the year	30,999,338	41,806,517
Taxes provisions for the year	33,307,822	43,797,331
Effective tax rate	186%	41%

During the year, the Bank reached a final settlement with the tax departments on the results of its operations until 2022.

The Arab Islamic Bank (a subsidiary) reached a final settlement with the tax departments on the results of its operations until 2021. The Bank submitted its tax return for the year 2022 on time, and the tax advisor continues to finalize the settlements. PalPay (a subsidiary) did not reach a final settlement with the tax departments on the results of its operations for the years 2021 and 2022. Al-Wasata Securities Company (a subsidiary) did not reach a final settlement with the tax departments on the results of its operations since incorporation in 2005 up to 2022.

As at December 31, 2023, the legal income tax rate is 15% and value added tax rate is 16%. According to Law No. (4) for the year 2014, concerning the amendment of Law No. (8) for the year 2011 related to income taxes; income tax rate on profits resulted from financing small and medium enterprises equals to %10 of profit. The effective tax rate used in calculating deferred taxes was 26.72%.

#### 27. Other liabilities

Details of this item are as follows:

	2023	2022
	U.S. \$	U.S. \$
Accounts payable of subsidiaries' customers	19,139,990	15,801,003
Certified Bank checks	13,551,110	18,746,323
Accrued and unpaid interests	8,102,832	6,520,993
Outward Transfers	7,265,352	16,455,349
Temporary deposits	6,922,960	6,997,658
Accrued expenses	6,851,692	5,308,715
Cash dividends payable	6,351,216	5,404,114
Negative financial derivatives	5,153,119	-
Interests and commissions paid in advance	4,707,555	3,472,296
Provision for employee rewards	4,372,872	3,550,000
Accrued taxes	3,622,691	2,549,200
Cash margins for donors	3,518,623	2,754,891
Provision for expected credit losses on indirect		
credit facilities (note 51)	3,377,610	552,520
Return on unrestricted investment accounts	2,651,704	2,162,771
Board of Directors bonuses	626,980	1,262,000
Others	6,511,142	3,336,639
	102,727,448	94,874,472

The other liabilities include amounts of U.S. \$ 30,215,646 and U.S. \$ 22,557,018 as at December 31, 2023, and 2022, respectively, subject to the calculation of mandatory cash reserves with the Palestine Monetary Authority.

#### 28. Additional paid-in capital

Additional paid in capital resulted from the following:

- The acquisition of the Bank's portfolio of the Commercial Bank of Palestine (CBP), which resulted in issuing 10,008,685 shares of Bank's shares to the shareholders of CBP. The share price of Bank of Palestine of U.S. \$ 1 par value was U.S. \$ 2.58. This resulted in additional paid-in capital of U.S. \$ 15,813,723. The acquisition was based on the Bank's extra –ordinary meeting held on March 25, 2016.
- The admission of the International Finance Corporation (IFC) as a strategic partner with 5% of the share capital which amounted to 4,070,239 shares of U.S. \$ 1 par value, each and an additional paid-in capital of U.S. \$ 2.06 for each share with total additional paid-in capital amounting to U.S. \$ 8,384,692. The admission was based on the Bank's Board of Director's decision in the meeting held on June 15, 2008.
- Offering 13 million shares exclusively for Banks' shareholders at U.S. \$ 1 par value for each share plus U.S. \$ 0.5 of additional paid-in capital, with a total additional paid-in capital amounted to U.S. \$ 650,000. The offer was based on extraordinary shareholders meeting on April 6, 2007.
- On July 15, 2021, the Bank signed an agreement with the French Proparco Corporation (the Corporation) in which the French Development Agency (FISEA) a subsidiary of the Proparco Corporation invests, according to which the Corporation was entered as a strategic partner to the Bank, with a contribution of 3.34% of the Bank's capital, equivalent to 7,272,727 share at U.S. \$ 1 par value per share plus U.S. \$ 0.65 of additional paid-in capital, with a total additional paid-in capital amounted to U.S. \$ 4,727,273.

#### 29. Perpetual bond

During 2022, the Bank signed an agreement with the Japan International Cooperation Agency (JICA) to invest U.S. \$ 30 million in a perpetual bond within the additional first tier of the Bank's regulatory capital, after obtaining the approval of the Palestinian Monetary Authority and the Bank's General Assembly, in order to enhance the financial solvency of the Bank's capital and increase its ability to finance small and medium enterprises. The necessary procedures and agreement were completed and the value of the perpetual bond was transferred to the Bank during the year. The bond is entitled to an annual interest rate of 7.5% plus LIBOR for 6 months. Interest on the bond during the year amounted to U.S. \$ 3,711,667 and the accrued interest amounted to U.S. \$ 181,890 as at December 31, 2023. During the year, the Bank decided to settle the accrued interest as per the agreement terms.

A perpetual bond is an unsecured sub-bond with vouchers that are paid at the end of every six months. The Bank has the right to decide whether to pay or not to pay interest, and the choice not to pay interest is not a default event. In the event that the Bank chooses not to pay, the Bank shall not be entitled to declare or pay any dividends.

#### 30. Reserves

#### Statutory reserve

As required by the Companies' and Banking Law, the Bank shall deduct and transfer 10% of net profit to the statutory reserve until the reserve equals the paid-in share capital. The reserve is not to be utilized nor available for distribution to shareholders without PMA's prior approval.

#### Voluntarily reserve

Voluntarily reserve represents cumulative deductions of the Bank's subsidiaries.

#### General Banking risks reserve

The item represents the amount of general Banking risk reserve deducted in accordance with PMA's regulations number (6/2015) based on 1.5% of direct credit facilities and financing after deducting impairment allowance for credit facilities and financing and suspended gain and interest and 0.5% of indirect credit facilities and financing. In accordance with PMA's circulation number (53/2013), no general Banking risk reserve is created against the direct credit facilities and financing granted to small and medium enterprises if the conditions mentioned in the circular are met. During 2018, the Bank applied IFRS (9) and utilized this reserve for the ECL of stage (1) and (2) in accordance with PMA instructions No. (2/2018). The reserve will not to be utilized or reduced without PMA's prior approval. During 2022, the Bank utilized a portion of its reserve balance amounting to U.S. \$ 1,937,203 by distributing shares to the Bank's shareholders, each according to their respective ownership percentage. During the year, the Palestinian Monetary Authority issued Circular No. (317/2022) regarding the amendment of Instructions No. (2/2018) concerning the calculation mechanism of the general banking risk reserve. This circular did not come into effect until the date of the consolidated financial statements.

#### Pro-cyclicality reserve

This reserve represents 15% of net profit after tax in accordance with PMA's instruction number (6/2015), as the Bank stopped deducting this percentage and adding it to the reserve item according to the instructions No. (01/2018) that specified a rate of 0.57% of the risk-weighted assets as a capital buffer against cyclical fluctuations, and the instructions allowed Banks to use the amounts formed in the item of the cyclical fluctuation reserve for the purposes of this buffer. In accordance with Instructions No. (13/2019), 0.66% of the risk-weighted assets were calculated as the anti-cyclical capital buffer for the year 2019. During the year 2022, the Palestinian Monetary Authority issued Instructions No. (2022/8) regarding the anti-cyclical capital buffe, so that the ratio is between (0.5%) of the risk-weighted assets. The instructions require the bank to commit to forming a capital buffer for cyclical fluctuations within a maximum period of March 31, 2023, and to disclose in the interim and final financial statements as of June 2023. The Bank is prohibited from disposing of the amounts allocated in the cyclical fluctuations reserve item, except for capitalization, after obtaining the prior written approval of Palestinian Monetary Authority.

#### 31. Cash and Stock Dividends

The Bank's general assembly, during its ordinary meeting held on April 5, 2023, approved dividends distribution at 13% of the nominal value of the share in a total of U.S \$ 29,114,615 from its results of operations for the year 2022, out of which 3% of the nominal value of the share as stock dividend distribution, with a total amount of U.S. \$ 6,718,757, and cash dividends of 10% of the nominal value of the share, with a total amount of U.S. \$ 22,395,858.

The Bank's general assembly, during its ordinary meeting held on April 19, 2022, approved dividends distribution of U.S. \$ 26,094,067 from its results of operations for the year 2021, out of which U.S. \$ 6,525,050 as stock dividends and U.S. \$ 19,569,017 as cash dividends based on pro-rata ownership of the Bank's shareholders in the Bank's share capital. During 2022, the Bank obtained PMA's approval to capitalize part of the general banking risks reserve amounted U.S. \$ 1,937,201 and utilize this amount as part of stock distributions (note 30).

#### Cash and stock dividends from a subsidiary

The general assembly of Arab Islamic Bank (a subsidiary), during its ordinary meeting held on March 28, 2023, approved a stock dividend distribution to shareholders at 5.09% of the nominal value of the share, with a total amount of U.S. \$ 4,900,000, and cash dividends of 4.15% of the nominal value of the share, with a total amount of U.S. \$ 4,000,000 from the Bank's operating results for the year 2022. The share of non-controlling parties in the distributed profits amounted to a total of U.S. \$ 1,917,512.

The general assembly of Arab Islamic Bank (a subsidiary), during its ordinary meeting held on April 17, 2022, approved a stock dividend distribution to shareholders at 4.9% of the nominal value of the share, with a total amount of U.S. \$4,500,000, and cash dividends of 4.36% of the nominal value of the share, with a total amount of U.S. \$4,000,000 from the Bank's operating results for the year 2021. The share of non-controlling parties in the distributed profits amounted to a total of U.S. \$1,917,512.

The general assembly of PalPay, during its ordinary meeting held on October 5, 2023, approved a cash dividend distribution with a total amount of U.S. \$ 650,000 from Palpay's operating results for the year 2022. The share of non-controlling parties in the distributed profits amounted to a total of U.S. \$ 97,500.

#### 32. Interest income

This item comprises interest revenues earned on the following accounts:

	2023	2022
	U.S. \$	U.S. \$
Loans	145,686,231	129,518,204
Overdraft accounts	30,834,575	27,727,039
Balances, deposits and investments at Banks and		
financial institutions	28,151,406	8,580,211
Overdrawn accounts	12,395,302	11,935,247
Financial assets at amortized cost	8,420,134	9,423,230
Credit cards	2,906,562	3,127,241
	228,394,210	190,311,172

### 33. Interest expense

This item comprises interest incurred on the following accounts:

	2023	2022
	U.S. \$	U.S. \$
Interest on customers' deposits		
Time deposits	18,319,158	16,573,139
Saving accounts	2,824,685	2,488,939
Current and on demand accounts	125,472	153,137
	21,269,315	19,215,215
Interest on Palestine Monetary Authority's deposits	4,395,202	2,088,458
Interest on subordinated loan	4,291,926	5,438,531
Interest on Banks' and financial institutions' deposits	3,834,716	812,254
Interest on loans and borrowings	3,041,165	1,962,434
Interest on lease liabilities	734,199	781,680
	37,566,523	30,298,572

## 34. Net financing and investment income

This item comprises net investment and financing income from Arab Islamic Bank (a subsidiary), below are details of this item:

	2023	2022
	U.S. \$	U.S. \$
Revenues from financing returns	64,450,982	60,940,570
Investment returns	5,259,533	3,069,722
	69,710,515	64,010,292
Less: return of unrestricted investment accounts	(8,633,190)	(7,854,958)
	61,077,325	56,155,334

## 35. Net commissions income

This item comprises commissions against the following:

This item comprises commissions against the following	:	
	2023	2022
	U.S. \$	U.S. \$
Commissions income:		
Checks	9,416,075	6,942,458
Accounts management commission	9,127,932	8,437,416
Bank transfers	6,298,512	7,931,296
Direct credit facilities	3,790,183	4,867,991
Indirect credit facilities	3,752,927	4,098,053
Salaries commission	3,103,850	3,699,167
Credit cards commission revenue, net	2,689,698	2,616,027
Other Banking services	6,001,490	6,332,141
J	44,180,667	44,924,549
Less: commissions expense	(6,081,164)	(4,809,651)
·	38,099,503	40,114,898
		10/11/1/070
36. Net gains from financial assets portfolio		
This item comprises the following:		
	2023	2022
	U.S. \$	U.S. \$
Cash dividends from financial assets through other		
comprehensive income	2,829,429	2,474,650
Cash dividends from financial assets through profit		
or loss	284,282	488,773
Realized (losses) gains from sale of financial assets		
at fair value through profit or loss	(2,650)	14,088
Unrealized losses from revaluation of financial		
assets at fair value through profit or loss	(18,020)	(1,048,479)
Investment management fees	(465,081)	(544,438)
	2,627,960	1,384,594
	<del></del>	<del></del>
37. Other revenues, net		
	2023	2022
	U.S. \$	U.S. \$
Recovery of less than six years suspended interest		
and profit	3,165,609	3,754,246
Recovery of more than six years suspended interest	0,.00,00,	0,701,210
and profit	890,500	785,073
Safe boxes rental	279,827	263,804
Gains from selling and disposing of property, plant	2,,,02,	200,001
and equipment, and right of use assets	158,897	260,397
Sundry	3,608,178	4,167,086
··-·· <i>y</i>		
	8,103,011	9,230,606

#### 38. Personnel expenses

	2023	2022
	U.S. \$	U.S. \$
Salaries and related benefits	54,743,647	52,461,624
Provision for employees' end of service	10,481,022	10,641,157
Value added tax on salaries	8,470,437	8,135,580
Bonuses and rewards	5,305,647	4,908,149
Medical and insurance expenses	4,102,575	3,865,868
Bank's contribution to saving fund *	2,316,187	2,194,958
Training expenses	1,032,166	1,408,513
Transportation	1,026,986	1,033,498
Clothing allowances	958,243	1,004,826
	88,436,910	85,654,173

<sup>\*</sup> The Bank deducted %5 of each employee's monthly basic salary and matched it with an additional %5 as the Bank's contribution for employees in service for less than 5 years, 8% for employees in service for the period from 5 years to less than 10 years, and 10% for employees in service for the period of more than 10 years.

## 39. Other operating expenses

	2023	2022
	U.S. \$	U.S. \$
Palestine Deposit Insurance Corporation fees*	9,951,271	9,642,700
Telephone, postage and fax	6,434,672	6,174,821
Maintenance and repairs	6,860,305	5,728,175
Cash shipping expense	5,898,712	5,120,434
Professional fees	5,871,673	5,031,063
Subscriptions fees	4,767,821	2,397,985
Advertising and promotions	4,761,453	4,235,906
Social responsibility **	4,346,288	2,091,615
Utilities	2,197,593	2,329,208
Board of Directors bonuses and allowances	2,111,609	2,335,604
Stationery and printing	1,935,416	2,052,872
Insurance fees	1,813,311	1,718,109
Guarding and cleaning fees	1,783,175	1,580,588
License fees	1,359,472	879,413
Travel and seminars fees	1,228,779	847,104
Fuel	1,019,976	1,182,480
Rent (note 24)	803,538	766,549
Hospitality and activities fees	483,849	485,956
Vehicles' expense	285,167	274,795
Sundry	3,753,236	3,325,749
	67,667,316	58,201,126

<sup>\*</sup> Banks must accrue an annual subscription fee for Palestine Deposit Insurance Corporation (the Corporation) as specified under the law No. (7) for the year 2013. On November 9, 2021, the Corporation issued Circular No. (2/2021) regarding raising the fixed subscription fee rate to (0.2%) of the average total subject deposits as at January 1, 2022. The circular also stipulates the implementation of the risk-based fees system in early 2024.

<sup>\*\*</sup> The Bank is committed to support social responsibility projects and activities in Palestine through contributions towards the development of various sectors including education, youth, innovation, sport, health and environment, culture and arts, development and economic, diaspora affairs, humanitarian effort and women empowerment, in addition, the Bank encourages its employees to participate in voluntary work by engaging them in developmental projects in cooperation with partner organizations and humanitarian initiatives. Social responsibility represents 26.36% and 3.14% of profit for the years 2023 and 2022, respectively.

## 40. Provision for expected credit losses on investments, indirect credit facilities and Islamic financing, and other assets impairments, net

	2023	2022
	U.S. \$	U.S. \$
Realized cash losses (note 5)	31,302,734	-
Balances with Palestine Monetary Authority (note 5)	136,523	1,060,855
Balances, deposits and investments at Banks and		
financial institutions (note 6)	(505,299)	371,323
Financial assets at amortized cost (note 10)	37,708	2,147,271
Impairment losses of property, plant, and equipment		
(note 13)	930,600	-
Impairment losses on assets obtained by the Bank by		
calling on collateral (note 16)	975,011	-
Indirect credit facilities (note 51)	2,825,090	237,434
Total	35,702,367	3,816,883

## 41. Palestine Monetary Authority's fines

This item represents fines imposed by PMA on the Bank and Arab Islamic Bank (a subsidiary) amounted to U.S. \$ 60,000 and U.S. \$ 25,000 for the year ended December 31, 2023 and 2022, respectively, related to non-compliance with some PMA instructions and the related laws and regulations.

## 42. Cash and cash equivalents

Cash and cash equivalents depicted in the consolidated statement of cash flows comprise items presented in the consolidated statement of financial position as follows:

	2023	2022
	U.S. \$	U.S. \$
Cash and balances with Palestine Monetary Authority Add:	1,789,619,024	1,805,386,214
Balances, deposits and investments at Banks and		
financial institutions	1,008,328,015	595,923,080
	2,797,947,039	2,401,309,294
<u>Less:</u>		
Deposits at Banks maturing after 3 months	(55,503,527)	(32,040,903)
Investments at Islamic Banks maturing after 3		
months	(6,000,000)	(6,000,000)
Restricted balances of withdrawal	(74,907,482)	(75,823,828)
Palestine Monetary Authority's deposits and		
balances maturing within 3 months or less	(128,543,055)	(89,792,912)
Banks and financial institutions' deposits maturing		
within 3 months	(204,538,769)	(90,735,925)
Statutory cash reserve	(519,244,716)	(490,496,023)
	1,809,209,490	1,616,419,703

## 43. Basic and diluted earnings per share

	2023	2022
	U.S. \$	U.S. \$
Profit for the year attributable to equity holders of	_	
the Bank	13,105,203	60,912,868
Deduct: Interest on perpetual bond	(3,711,667)	
Net profit after deducting interest on perpetual bond	9,393,536	60,912,868
-		
	Shares	Shares
Weighted average of subscribed shares during the	_	
year	230,677,334	230,677,334
-		
_	U.S. \$	U.S. \$
Basic and diluted earnings per share attributable		
to equity holders of the Bank	0.04	0.26

## 44. Related party transactions

Related parties represent major shareholders, the Board of Directors, key management personnel of the Bank, and entities controlled, jointly controlled or significantly influenced by such parties. Transactions with related parties during the year represented by deposits and credit facilities and financing are as follows:

Board of

		Joint	Directors and executive	<b>.</b>	
<u>2023</u>	Associates	<u>Venture</u>	management	Others*	Total
Consolidated statement	U.S. \$	U.S. \$	U.S. \$	U.S. \$	U.S. \$
of financial position items:					
Direct credit facilities and Islamic financing	4,499,156	4,907,022	66,740,284	38,969,172	115,115,634
Including:					
Non-performing credit facilities	-	-	-	297,845	297,845
Deposits	372,154	321,143	42,678,206	25,081,341	68,452,844
Financial assets at amortized cost			8,000,000		8,000,000
Financial assets at fair value through other comprehensive income			4,457,139		4,457,139
Prepaid expenses	-	2,142,248	-		2,142,248
Board of Directors renumerations and expenses	<del></del>	-	627,000		627,000
Commitments and contingencies					
Letters of guarantees			6,154,365	210,534	6,364,899
Letters of credit	-		-	2,759,250	2,759,250
Unutilized limits	213,426	1,151	388,435	8,568,123	9,171,135
<u>Consolidated Income</u> <u>statement items:</u> Interest and commissions					
revenue	252,126	339,048	3,405,437	2,258,902	6,255,513
Interest and commissions paid			836,614	250,434	1,087,048

2022	Associates U.S. \$	Joint <u>Venture</u> U.S. \$	Board of Directors and executive management U.S. \$	Others* U.S. \$	Total U.S. \$
Consolidated statement	υ.σ. φ	υ.σ. φ	υ.σ. φ	υ.σ. φ	υ.σ. φ
of financial position items:					
Direct credit facilities and Islamic financing	5,089,800	6,697,410	57,537,585	33,957,902	103,282,697
Including:			<u> </u>		
Non-performing credit facilities	_	_	-	1,201,838	1,201,838
Deposits	679,819	435,221	31,973,951	23,920,413	57,009,404
Financial assets at amortized cost	-	-	8,000,000	-	8,000,000
Financial assets at fair value through other comprehensive income			5,066,665		5,066,665
Prepaid expenses	<u>-</u>	666,525	3,000,003		666,525
Board of Directors renumerations and		000/020			
expenses			1,262,000		1,262,000
Commitments and contingencies					
Letters of guarantees	211,566		17,094,854	893,565	18,199,985
Letters of credit		<u>-</u>		532,100	532,100
Unutilized limits	1,765,096	-	273,566	5,148,058	7,186,720
Consolidated Income statement items: Interest and commissions					
revenue	259,621	338,823	2,824,285	1,492,429	4,915,158
Interest and commissions paid	-	-	317,790	69,203	386,993

- \* Others include branches' managers, non-executive employees and their relatives, and shareholders with less than 5% of ownership in the Bank's capital as disclosed to PMA.
- Net direct credit facilities and Islamic financing granted to related parties as at December 31, 2023 and 2022 represent 3.00% and 2.89% respectively, from the net direct credit facilities and Islamic financing.
- Net direct credit facilities and Islamic financing granted to related parties as at December 31, 2023 and 2022 represent 18.46% and 17.34% respectively, from the Bank's regulatory capital.
- Interest on U.S. \$ direct credit facilities ranges between 2.50% to 24%.
- Interest on New Israeli Shekels direct credit facilities ranges between 3.75% to 21%.
- Interest on the Jordanian Dinar direct credit facilities ranges between 7.5% to 11%.
- Interest on U.S. \$ deposits ranges between 0.10% to 5.25%.
- The profit rate on loans granted in U.S. \$ to related parties during 2023 ranges between 1.72% to 6%

Following is summary of the compensation (salaries, bonuses and other compensation) of key management personnel:

	2023	2022
	U.S. \$	U.S. \$
Executive management's salaries and related benefits		
(short term benefits)	5,376,210	4,400,658
Executive management's end of service provision (long		
term benefits)	1,121,846	365,080
Board of Directors' bonuses *	835,122	1,262,000
Board of Directors' remunerations and expenses	1,276,487	1,073,604
· · · · · · · · · · · · · · · · · · ·		

<sup>\*</sup> This item includes the board of directors' bonuses of Bank of Palestine in the amount of U.S. \$ 406,980 and U.S. \$ 990,000 for the years 2023 and 2022, respectively.

Following are the details of Board of Director remuneration for the years 2023 and 2022:

	2023	2022
	U.S. \$	U.S. \$
Hashim Hani Shawa	39,385	100,112
Abdullah Al-Ghanim	39,385	100,112
Tafeeda Jarbawi	39,385	100,112
Emad Erik Shehadeh	39,385	100,112
Lana Abu Hijleh	39,385	100,112
Maha Awad	39,385	100,112
Tawfeeq Habash	39,385	77,865
Adel Dajani	39,385	77,865
Tariq Aqqad	21,882	66,742
Lama Kan'an	39,385	66,742
Linda Tarzi	30,633	55,620
Maher Jawad Farah	-	22,247
Hani Hasan Nigim		22,247
	406,980	990,000

Article no. (56) of the Bank's bylaw, states that 5% of the Banks' annual net income shall be distributed to the members of the Board of Directors. Actual bonuses distributed were 2.47% and 1.89% of profit for the years 2023 and 2022, respectively.

## 45. Fair value of financial instruments

The table below represents a comparison between the carrying amounts and fair values of financial instruments as at December 31, 2023:

Tilialiciai ilisti ullielits a		Fair value			
	Carrying value	Level 1	Level 2	Level 3	Total
	U.S. \$	U.S. \$	U.S. \$	U.S. \$	U.S. \$
Financial assets	σ.σ. ψ	σ.σ. ψ	σ.σ. ψ	σ.σ. φ	σ.σ. φ
Cash and balances with					
Palestine Monetary Authority	1,787,611,742	1,787,611,742	-	-	1,787,611,742
Balances, deposits and					
investments at Banks and					
financial institutions	1,005,207,710	1,005,207,710	-	-	1,005,207,710
Financial assets at fair value					
through profit or loss: Quoted stocks	1,569,073	1,569,073			1,569,073
Unquoted stocks		1,509,073	2 227 100	2 007 110	
Direct credit facilities and	6,224,228	-	2,227,109	3,997,119	6,224,228
Islamic financing					
Retails	1,201,391,132	_	_	1,201,391,132	1,201,391,132
Corporate, local regulators,	.,20.,07.,102			.,20.,07.,.02	1,201,071,102
institutions and small projects	1,869,801,048	-	-	1,869,801,048	1,869,801,048
Palestine National Authority	767,816,047	-	-	767,816,047	767,816,047
Financial assets at fair value					
through other comprehensive					
income:					
Quoted stocks	49,207,330	49,207,330	-	-	49,207,330
Unquoted stocks	11,691,136	-	-	11,691,136	11,691,136
Financial assets at amortized cost:					
Treasury bills	82,613,206	50,627,703	-	29,863,952	80,491,655
Quoted bonds	23,710,518	23,559,420	-	-	23,559,420
Unquoted bonds	12,239,392	-	-	12,239,392	12,239,392
Islamic sukuk	40,791,117	39,796,369	-	-	39,796,369
Other financial assets	63,288,756	-		63,288,756	63,288,756
Total assets	6,923,162,435	2,957,579,347	2,227,109	3,960,088,582	6,919,895,038
Financial liabilities					
Palestine Monetary Authority	202 422 414	202 422 414			202 422 414
deposits Banks and financial	203,422,416	203,422,416	-	-	203,422,416
institutions' deposits	204,538,769	204,538,769	_	_	204,538,769
Customers' deposits	5,478,560,065	5,478,560,065	_	_	5,478,560,065
Cash margins	329,167,229	329,167,229	_	_	329,167,229
Subordinated loan	45,000,000	527,107,227	_	45,000,000	45,000,000
Loans and borrowings	74,045,601	-	-	74,045,601	74,045,601
Istidama loans from Palestine	, ,,,,,,,,,,,,,,,,,,,,,,,,,,,,,,,,,,,,,			, 1,0 10,00 .	, ,,,,,,,,,,,,,,,,,,,,,,,,,,,,,,,,,,,,,
Monetary Authority	23,405,534	-	-	23,405,534	23,405,534
Leased Liabilities	27,094,674	-	-	27,094,674	27,094,674
Other financial liabilities	94,642,283		5,153,119	89,489,164	94,642,283
Total liabilities	6,479,876,571	6,215,688,479	5,153,119	259,034,973	6,479,876,571

The table below represents a comparison between the carrying amounts and fair values of financial instruments as at December 31, 2022:

			Fai	r value	
_	Carrying value	Level 1	Level 2	Level 3	Total
_	U.S. \$	U.S. \$	U.S. \$	U.S. \$	U.S. \$
Financial assets					
Cash and balances with Palestine Monetary					
Authority	1,803,515,455	1,803,515,455	<u>-</u>	-	1,803,515,455
Balances, deposits and	.,,	.,,,			.,,
investments at Banks					
and financial institutions	592,297,476	592,297,476	-	-	592,297,476
Financial assets at fair value through profit or					
loss:					
Quoted stocks	1,502,782	1,502,782	-	-	1,502,782
Unquoted stocks	7,665,503	-	2,842,242	4,823,261	7,665,503
Direct credit facilities					
and Islamic financing					
Retails	1,111,337,483	-	-	1,111,337,483	1,111,337,483
Corporate, local regulators, institutions					
and small projects	1,748,510,872	-	_	1,748,510,872	1,748,510,872
Palestine National					
Authority	712,206,510	-	-	712,206,510	712,206,510
Financial assets at fair value through other					
comprehensive income:					
Quoted stocks	46,962,517	46,962,517	-	-	46,962,517
Unquoted stocks	12,563,716	-	-	12,563,716	12,563,716
Financial assets at					
amortized cost:					
Treasury bills	151,744,780	50,905,607	-	100,839,173	151,744,780
Quoted bonds	39,092,591	38,831,331	-	-	38,831,331
Unquoted bonds	12,317,876	- 20 124 07E	-	12,317,876	12,317,876
Islamic sukuk Other financial assets	38,151,225	38,136,875	7 521 512	-	38,136,875
Total assets	36,482,442 6,314,351,228	2,572,152,043	7,531,513 10,373,755	28,950,929 3,731,549,820	36,482,442 6,314,075,618
10(a) assets	0,314,331,220	2,572,152,043	10,373,733	3,731,349,620	0,314,075,018
Financial liabilities					
Palestine Monetary					
Authority deposits	199,103,950	199,103,950	-	-	199,103,950
Banks and financial	00 //0 011	00 //0 011			00 //0 011
institutions' deposits	93,668,011	93,668,011	-	-	93,668,011
Customers' deposits Cash margins	4,966,613,355 300,110,487	4,966,613,355 300,110,487	-	-	4,966,613,355 300,110,487
Subordinated loan	60,000,000	300,110,407	-	60,000,000	60,000,000
Loans and borrowings	77,656,331	- -	- -	77,656,331	77,656,331
Istidama loans from	77,000,001			77,000,001	77,000,001
Palestine Monetary					
Authority	32,110,614	-	-	32,110,614	32,110,614
Leased Liabilities	30,105,511	-	-	30,105,511	30,105,511
Other financial liabilities	94,321,952	<del></del>		94,321,952	94,321,952
Total liabilities	5,853,690,211	5,559,495,803		294,194,408	5,853,690,211

The fair value of the financial assets and liabilities are included at the amount at which the instruments could be exchanged in a current transaction between willing parties, other than in a forced or liquidation sale.

Fair values of cash and balances with Palestine Monetary Authority, balances at Banks and financial institutions, other financial assets, Palestine Monetary Authority deposits, Banks and financial institutions balances, customers' deposits, cash margins, and other financial liabilities approximate their carrying amounts largely due to the short-term maturities of these instruments or its interest rates are re-priced during the year.

Fair value for unquoted financial assets at amortized costs, loans and borrowings, subordinated loans, Istidama loans, lease liabilities was estimated by using expected cash flow by using the interest rates in financial markets.

Fair value of financial assets at fair value through profit or loss, quoted financial assets at fair value through other comprehensive income, quoted financial assets at amortized cost and financial derivatives that are actively traded in active financial markets is determined by reference to trading prices at the date of the consolidated financial statements.

Fair value of financial assets at fair value through profit or loss and financial assets at fair value through other comprehensive income that are not actively traded in active financial markets is determined based on appropriate evaluation methods.

The fair value of the items in the investment portfolio was determined by the Bank's share in the net asset value of the portfolio, which includes tradable financial instruments.

Fair value of credit facilities and Islamic financing was determined through the study of different variables such as interest rates, risk factors and the debtor's solvency. The fair value of credit facilities does not differ from their carrying amounts as at December 31, 2023.

#### 46. Fair value measurement

The Bank uses the following hierarchy for determining and disclosing the fair value of its financial instruments:

- Level 1: Using the trading prices (unadjusted) for completely similar financial instruments in active financial markets for the financial instruments.
- Level 2: using data other than trading prices, but it can be observed directly or indirectly.
- Level 3: using data that is not based on observable market data.

The following table provides the fair value measurement hierarchy of the Bank's assets as at December 31, 2023:

			Measurement of fair value by		
			Quoted prices in active markets	Significant observable input	Significant non- observable inputs
	Date of	Total	(Level 1)	(Level 2)	(Level 3)
	evaluation	U.S. \$	U.S. \$	U.S. \$	U.S. \$
Assets measured at fair value Financial assets at fair value through profit or loss- (note 7):					
Quoted	December 31, 2023	1,569,073	1,569,073	-	-
Unquoted Financial assets at fair value through other comprehensive income (note 9):	December 31, 2023	6,224,228	-	2,227,109	3,997,119
Quoted	December 31, 2023	49,207,330	49,207,330	-	-
Unquoted	December 31, 2023	11,691,136	-	-	11,691,136
Investment properties (note 12)	December 31, 2023	24,776,440	-	-	24,776,440
Financial assets accounted for in its fair value: Financial assets at amortized cost (note 10):					
Treasury bills	December 31, 2023	80,491,655	50,627,703	-	29,863,952
Quoted bonds	December 31, 2023	23,559,420	23,559,420	-	-
Unquoted bonds	December 31, 2023	12,239,392	-	-	12,239,392
Islamic Sukuk	December 31, 2023	39,796,369	39,796,369	-	-
Liabilities measured at fair value on a recurring basis Financial derivatives at fair value through profit or loss (note 16)	Docombor 21, 2022	5,153,119		5,153,119	
through profit of loss (flote 16)	December 31, 2023	5,155,119	-	5,155,119	-

The following table provides the fair value measurement hierarchy of the Bank's assets as at December 31, 2022:

			Measurement of fair value by		
			Quoted prices in active markets	Significant observable input	Significant non- observable inputs
	Date of	Total	(Level 1)	(Level 2)	(Level 3)
	evaluation	U.S. \$	U.S. \$	U.S. \$	U.S. \$
Assets measured at fair value Financial assets at fair value through profit or loss-(note 7):					
Quoted	December 31, 2022	1,502,782	1,502,782	-	-
Unquoted Financial assets at fair value through other comprehensive income (note 9):	December 31, 2022	7,665,503	-	2,842,242	4,823,261
Quoted	December 31, 2022	46,962,517	46,962,517	-	-
Unquoted Investment properties (note	December 31, 2022	12,563,716	-	-	12,563,716
12)	December 31, 2022	22,930,742	-	-	22,930,742
Financial assets accounted for in its fair value: Financial assets at amortized cost (note 10):					
Treasury bills	December 31, 2022	151,744,780	50,905,607	-	100,839,173
Quoted bonds	December 31, 2022	38,831,331	38,831,331	-	-
Unquoted bonds	December 31, 2022	12,317,876	<u> </u>	-	12,317,876
Islamic Sukuk	December 31, 2022	38,136,875	38,136,875	-	-
Assets measured at fair value on a recurring basis Financial derivatives at fair value through profit or loss					
(note 27)	December 31, 2022	7,531,513	-	7,531,513	-

The Bank has not made any transfers between the above levels during 2023 and 2022.

The following table represents the fair value sensitivity of investment properties:

	Increase/ decrease in <u>fair value</u> %	Effect on fair value U.S. \$
2023 Fair value per square meter Fair value per square meter	5+ 5-	1,238,822 (1,238,822)
2022 Fair value per square meter Fair value per square meter	5+ 5-	1,146,537 (1,146,537)

The movement on investments whose fair value was measured using Level 3 was as follows:

	Balance, beginning of the year	Additions	Maturity/sale /transfer	Fair value reserve	Unrealized losses from revaluation of financial assets recognized in consolidated income statement	Balance, end of the year
<u>December 31 2023</u>	U.S. \$	U.S. \$	U.S. \$	U.S. \$	U.S. \$	U.S. \$
Financial assets at fair value through profit or loss (note 7): Unquoted Financial assets at fair value through other comprehensive income	4,823,261	411,000	(1,246,295)		9,153	3,997,119
<u>items (note 9):</u> Unquoted	10 = 10 = 11	05.07	(400,000)	(0.07.0.47)		
Assets measured at Fair	12,563,716	35,267	(100,000)	(807,847)	-	11,691,136
Value: Investment properties (note 12)	22,930,742 40,317,719	1,810,165 2,256,432	(146,000) (1,492,295)	(807,847)	181,533 190,686	24,776,440 40,464,695
	Balance, beginning of the year	Additions	Maturity/sale	Fair value reserve	Unrealized losses from revaluation of financial assets recognized in consolidated income statement	Balance, end of the year
December 31 2022	U.S. \$	U.S. \$	U.S. \$	U.S. \$	U.S. \$	U.S. \$
Financial assets at fair value through profit or loss (note 7): Unquoted Financial assets at fair	5,643,691	375,000			(1,195,430)	4,823,261
value through other comprehensive income items (note 9):						
Unquoted	5,213,425	6,149,278	(50,000)	1,251,013		12,563,716
Assets measured at Fair Value: Investment properties						
(note 12)	25,962,178	528,278	(3,792,861)		233,147	22,930,742
	36,819,294	7,052,556	(3,842,861)	1,251,013	(962,283)	40,317,719

# - Sensitivity of unobservable data (level three):

Certified external valuators are assigned to value the material assets such as investment properties. After discussion with these external evaluators, the Bank selects the methods and inputs that will be used for the evaluation in each case, which are mostly sales prices of similar land during the year which are calculated at the fair value of the square meter of the land multiplied by the number of square meters.

#### 47. Concentration of Assets and Liabilities

Following is a breakdown of the Bank's assets, liabilities and items out of consolidated statement of financial position by geographical and sectoral areas:

		2023			2022	
	Assets	Liabilities and equity	Items out of consolidated financial position	Assets	Liabilities and equity	Items out of consolidated financial position
	U.S. \$	U.S. \$	U.S. \$	U.S. \$	U.S. \$	U.S. \$
By geographical area						
Palestine	6,031,372,985	6,858,220,336	598.351.708	5,637,538,295	6,185,301,530	534,070,471
Israel	33,350,817	305,889	1,283,778	54,636,368	1,875,430	22,673
Jordan	294,662,392	2,054,243	3,357	320,987,799	10,402,405	59,272
Europe	575,088,881	74,094,132	11,005,637	245,868,312	77,737,176	14,724,649
USA	23,453,331	45,919,975	3,636,546	45,984,611	60,000,000	4,003,718
Others	168,132,342	145,466,173	21,774,422	182,945,472	152,644,316	21,779,009
Total	7,126,060,748	7,126,060,748	636,055,448	6,487,960,857	6,487,960,857	574,659,792
By sector						
Retail	1,201,391,132	3,851,492,987	230,101,578	1,207,029,427	2,919,024,393	47,548,527
Corporate,						
institutions and						
public sector	2,637,617,095	1,956,234,307	405,953,870	2,302,134,391	2,375,279,448	507,169,673
Treasury	3,032,723,573	550,306,151	-	2,787,468,190	537,184,622	19,941,592
Others	254,328,948	768,027,303		191,328,849	656,472,394	
Total	7,126,060,748	7,126,060,748	636,055,448	6,487,960,857	6,487,960,857	574,659,792

## 48. Risk Management

The Bank discloses information to help the users of the consolidated financial statements to assess the nature and level of risk the Bank is exposed to as a result of its financial instruments as at the date of the consolidated financial statements as follows:

## Risk management framework

Risks related to the Bank's activities is managed, measured and monitored continuously to remain within the permissible limits, and given the importance of the risk management process on the Bank's profits, tasks and monitoring responsibilities associated to these risks are distributed among employees.

#### Risk management process

The Board of Directors and the risk management committee are responsible for identifying and controlling risks; in addition, there are several parties which are responsible for managing and monitoring risks in the area in which the Bank operates.

#### Risk management committee

Risk management committee are responsible for developing risks strategies and applying the principles, general framework and allowed limits.

#### Risk measurement and reporting system

Monitoring and controlling risks are primarily performed based on limits established by the Bank. These limits reflect the business strategy and market environment of the Bank as well as the level of risk the Bank is willing to accept, Information is collected from different departments and analyzed for early identification of potential risks. This information is presented to the Bank's Board of Directors, the risk management committee and the executive departments responsible for risk management committee.

#### Risks

The Bank follows different policies in managing various risks as part of determined strategies. The Bank's risk departments monitor and control risks and optimize strategic diversification of financial assets and financial liabilities. These risks include credit risk and market risk (interest rate risk, currency risk and equity price risk) and liquidity risk. The Bank has established the Credit Quality Unit, which aims to identify early deterioration in the quality of customers' credit or the drop in the fair value of their collateral. The Bank is also currently preparing a credit rating system for its clients.

#### I. Credit Risk

Credit risks are those risks resulting from the default or inability of counterparties to the financial instrument to repay their commitment to the Bank which leads to incurring losses. The Bank, through credit risk management, sets ceilings for direct credit facilities (retail or corporate) and total loans granted to each sector and each geographical area. The Bank also monitors credit risks and continuously evaluates the credit standing of customers. The Bank also obtains appropriate collaterals from customers.

Gross exposures to credit risk (net of ECL provisions and interest suspense and prior to collaterals and other risk mitigations):

	2023	2022
	U.S. \$	U.S. \$
Consolidated statement of financial position <u>items</u>		
Balances with Palestine Monetary Authority Balances, deposits and investments at Banks and	594,047,522	519,310,636
financial institutions	1,005,207,710	592,297,476
Direct credit facilities and Islamic financing:		
Retail	1,201,391,132	1,111,337,483
Corporate, institutions and local regulators	1,869,801,048	1,748,510,872
Palestine National Authority	767,816,047	712,206,510
Financial assets at amortized cost	159,354,233	241,306,472
Other financial assets	63,288,756	36,482,442
	5,660,906,448	4,961,451,891
Items not included in the consolidated statement of financial position		
Letters of guarantees .	226,608,337	212,390,048
Letters of credit	42,431,138	38,797,292
Acceptances	7,810,133	7,784,207
Unutilized credit facilities limits	359,050,289	315,491,295
Other	155,551	196,950
	636,055,448	574,659,792

#### Guarantees and other credit enhancements

The amount and type of collateral required depends on the credit risk assessment of the counterparty. There are guidelines for how to accept and evaluate each type of guarantee. Management monitors the market value of the collateral and additional collateral is requested in accordance with the basic agreement. In the normal course of business, the Bank uses outside agents to recover funds from repossessed property or other assets in its retail portfolio, e.g. auctions. Any excess funds are returned to customers. As a result, residential properties are neither recorded in the consolidated statement of financial position nor treated as non-current assets held for sale.

Although master nettings may significantly reduce credit risk, it should be noted that credit risk is excluded only to the extent of amounts owed to the same counterparty. The tables below show the maximum exposure to credit risk by class of financial assets. The total fair value of the collateral is shown, which is the excess of collateral (the difference between the fair value of the collateral held greater than the value of the exposure to which it relates), and the net exposure to credit risk.

# Expected credit losses coverage rate:

		Gross Exposure		Ex	oected credit los	sses	ECL	Coverage Ratio	os
	Stage (1)	Stage (2)	Stage (3)	Stage (1)	Stage (2)	Stage (3)	Stage (1)	Stage (2)	Stage (3)
<u>2023</u>	U.S. \$	U.S. \$	U.S. \$	U.S. \$	U.S. \$	U.S. \$	U.S. \$	U.S. \$	U.S. \$
Balances with Palestine Monetary Authority Balances, deposits and investments at Banks	596,054,804	-	-	2,007,282	-	-	0.34%	-	-
and financial institutions Direct credit facilities and Islamic financing:	968,927,354	36,710,935	2,689,726	411,368	19,210	2,689,727	0.04%	0.05%	100.00%
Retails	356,721,372	867,124,287	62,004,086	959,111	45,358,657	31,962,974	0.27%	5.23%	51.55%
SMEs Corporate and local	413,538,164	223,917,839	73,649,667	1,259,899	22,730,074	36,415,495	0.30%	10.15%	49.44%
regulators Palestine National	817,590,528	425,603,614	95,972,908	1,857,280	44,602,176	61,892,823	0.23%	10.48%	64.49%
Authority Financial assets at	785,491,826	-	-	17,675,779	-	-	2.25%	-	-
amortized cost	135,072,095	26,206,437	2,524,147	517,063	1,407,236	2,524,147	0.38%	5.37%	100.00%
Other financial assets	63,288,756	<u> </u>							
Total	4,136,684,899	1,579,563,112	236,840,534	24,687,782	114,117,353	135,485,166	0.60%	7.22%	57.21%
Credit exposure related to off-balance sheet items	469,746,872	166,308,576	-	172,483	3,205,127	-	0.04%	1.93%	-

		Gross Exposure		Exp	pected credit los	sses	ECL	Coverage Ratio	OS
	Stage (1)	Stage (2)	Stage (3)	Stage (1)	Stage (2)	Stage (3)	Stage (1)	Stage (2)	Stage (3)
2022	U.S. \$	U.S. \$	U.S. \$	U.S. \$	U.S. \$	U.S. \$	U.S. \$	U.S. \$	U.S. \$
Balances with Palestine Monetary Authority Balances, deposits and investments at Banks and financial	521,181,395	-	-	1,870,759	-	-	0.36%	-	-
institutions Direct credit facilities and Islamic financing:	592,814,454	-	3,108,626	516,978	-	3,108,626	0.09%	-	100.00%
Retail	443,487,668	688,391,296	41,432,912	586,473	34,197,607	20,472,102	0.13%	4.97%	49.41%
SMEs Corporate and local	459,982,177	123,808,447	58,166,117	1,814,358	4,789,212	29,344,633	0.39%	3.87%	50.45%
regulators Palestine National	643,476,457	500,524,466	92,227,647	3,181,055	26,321,254	53,026,269	0.49%	5.26%	57.49%
Authority Financial assets at	726,734,415	-	-	14,527,905	-	-	2.00%	-	-
amortized cost	229,674,446	13,518,617	3,423,325	1,786,677	99,914	3,423,325	0.78%	0.74%	100.00%
Other financial assets	36,482,442	<u> </u>			<u> </u>				<u>-</u>
Total _	3,653,833,454	1,326,242,826	198,358,627	24,284,205	65,407,987	109,374,955	0.66%	4.93%	55.14%
Credit exposure related to off-balance sheet items	501,911,321	72,748,471	_	177,133	375,387	_	0.04%	0.52%	_
=	33.,,,321	,		,.00	0.0,007		3.3170	0.0270	

Analysis of stage (2) loans reflecting the criteria for inclusion in stage 2:

Below is an analysis of the exposures for stage 2 at the reporting date that reflects the reasons for inclusion in stage (2) by class of loans to customers (total book value and corresponding expected credit losses). For the purposes of this analysis, when exposures meet more than one criterion for determining a significant increase in credit risk, the total carrying amount and the corresponding ECL are provisioned in order with these categories.

The indicators of significant increases in credit risk (SICR) are explained in note (3)

	Reta	il	SME	Ēs	Corporate and I	ocal regulators	Palestine Autho		Total sta	nge (2)
	Carrying amount	ECL	Carrying amount	ECL	Carrying amount	ECL	Carrying amount	ECL	Carrying amount	ECL
2023	U.S. \$	U.S. \$	U.S. \$	U.S. \$	U.S. \$	U.S. \$	U.S. \$	U.S. \$	U.S. \$	U.S. \$
Less than 30 DPD										
Qualitative factors	147,535,760	4,450,799	142,012,538	18,744,180	179,361,744	34,997,843	-	-	468,910,042	58,192,822
More than 30 DPD	719,588,527	40,907,858	81,905,301	3,985,894	246,241,870	9,604,333			1,047,735,698	54,498,085
Total	867,124,287	45,358,657	223,917,839	22,730,074	425,603,614	44,602,176	-		1,516,645,740	112,690,907
	Reta	il	SME	Es	Corporate and I	ocal regulators	Palestine Autho		Total sta	age (2)
	Carrying amount	ECL	Carrying amount	ECL	Carrying amount	ECL	Carrying amount	ECL	Carrying amount	ECL
<u>2022</u>	U.S. \$	U.S. \$	U.S. \$	U.S. \$	U.S. \$	U.S. \$	U.S. \$	U.S. \$	U.S. \$	U.S. \$
Less than 30 DPD										
Qualitative factors	55,752,545	5,435,259	65,930,082	2,640,480	409,705,561	23,742,112	-	-	531,388,188	31,817,851
More than 30 DPD	632,638,751	28,762,348	57,878,365	2,148,732	90,818,905	2,579,142	-		781,336,021	33,490,222
Total	688,391,296	34,197,607	123,808,447	4,789,212	500,524,466	26,321,254			1,312,724,209	65,308,073

Fair value of collaterals obtained against total credit exposures is as follows:

			Faiı	r value of collate	erals				
<u>2023</u>	Total value of exposure	Cash margins	Precious metals and others	Quoted stocks and letter of guarantees	Vehicles, equipment and others	Real estate	Total value of collaterals	Exposure net of collaterals	Expected credit loss
Credit exposures related to	U.S. \$	U.S. \$	U.S. \$	U.S. \$	U.S. \$	U.S. \$	U.S. \$	U.S. \$	U.S. \$
items in the consolidated statement of financial position:									
Balances with Palestine Monetary Authority	596,054,804	_	_	_	_	_	_	596,054,804	2,007,282
Balances, deposits and	370,034,004							370,034,004	2,007,202
investments at Banks									
and financial institutions	1,008,328,015	-	-	-	-	-	-	1,008,328,015	3,120,305
Direct credit facilities and Islamic financing:									
Retails	1,285,849,745	32,225,417	250,009	8,095,180	54,727,186	254,603,823	349,901,615	935,948,130	78,280,742
SMEs	711,105,670	65,824,264	428,970	72,834,921	27,868,831	202,963,537	369,920,523	341,185,147	60,405,468
Corporate and local	4 000 4 / 7 050	400 7/4 507		00 07/ 047	74 400 040	070 500 400	/ / 0 450 750	(7, 74, 000	100 050 070
regulators	1,339,167,050	130,761,587	-	80,976,817	/1,132,240	379,580,108	662,450,752	676,716,298	108,352,279
Palestine National Authority	785,491,826	2,773	_	_	_	_	2,773	785,489,053	17,675,779
Financial assets at	705,471,020	2,113					2,110	700,407,000	17,075,777
amortized cost	163,802,679	-	-	-	-	-	-	163,802,679	4,448,446
Other financial assets	63,288,756			-				63,288,756	
Total	5,953,088,545	228,814,041	678,979	161,906,918	153,728,257	837,147,468	1,382,275,663	4,570,812,882	274,290,301
Credit exposure related to									
off-balance sheet items	636,055,448	60,182,847	4,705	2,401,604	323,144	12,235,671	75,147,971	560,907,477	3,377,610

Fair value of collaterals obtained against Stage (3) credit exposures is as follows:

			Fair	value of collater	als				
2023	Total exposure U.S. \$	Cash margins U.S. \$	Precious metals U.S. \$	Real estate U.S. \$	Quoted stocks U.S. \$	Vehicles, equipment and others U.S. \$	Total value of collaterals U.S. \$	Exposure net of collaterals U.S. \$	Expected credit loss U.S. \$
Credit exposures related to items in the consolidated statement of financial position: Direct credit facilities and Islamic financing:									
Retail	62,004,086	1,380,096	77,957	7,760,652	510,017	1,621,484	11,350,206	50,653,880	31,962,974
Corporate and institutions	169,622,575	3,820,298	42,113	39,090,458	11,097,493	5,007,505	59,057,867	110,564,708	98,308,318
Total _	231,626,661	5,200,394	120,070	46,851,110	11,607,510	6,628,989	70,408,073	161,218,588	130,271,292

Fair value of collaterals obtained against total credit exposures is as follows:

			Fair	value of collate	rals				
<u>2022</u>	Total value of exposure	Cash margins	Precious metals	Quoted stocks and letter of guarantees	Vehicles, equipment and others	Real estate	Total value of collaterals	Exposure net of collaterals	Expected credit loss
Credit exposures related	U.S. \$	<u>U.S.</u> \$	U.S. \$	U.S. \$	U.S. \$	<u>U.S.</u> \$	<u>U.S.</u> \$	U.S. \$	U.S. \$
to items in the consolidated statement of financial position: Balances with Palestine									
Monetary Authority	521,181,395	-	-	-	-	-	-	521,181,395	1,870,759
Balances, deposits and investments at Banks and financial									
institutions	595,923,080	-	-	-	-	-	-	595,923,080	3,625,604
Direct credit facilities and Islamic financing:									
Retails	1,173,311,876	29,198,127	317,383			219,654,138	360,079,013	813,232,863	55,256,182
SMEs	641,956,741	72,414,410	323,908	15,793,958	52,756,290	192,418,150	333,706,716	308,250,025	35,948,203
Corporate and local regulators Palestine National	1,236,228,570	122,077,399	-	67,430,551	46,278,292	394,699,471	630,485,713	605,742,857	82,528,578
Authority Financial assets at	726,734,415	-	-	-	-	-	-	726,734,415	14,527,905
amortized cost	246,616,388	-	-	-	-	-	-	246,616,388	5,309,916
Other financial assets	36,482,442	<u> </u>	<u>-</u>					36,482,442	<u> </u>
Total	5,178,434,907	223,689,936	641,291	87,021,899	206,146,557	806,771,759	1,324,271,442	3,854,163,465	199,067,147
Credit exposure related to off-balance sheet items	574,659,792	43,309,717	<u>-</u>	1,090,627	282,259	14,060,045	58,742,648	515,917,144	552,520

# Fair value of collaterals obtained against Stage (3) credit exposures is as follows:

			Fair	value of collatera	als				
2022	Total exposure U.S. \$	Cash margins U.S. \$	Precious metals U.S. \$	Real estate U.S. \$	Quoted stocks U.S. \$	Vehicles, equipment and others U.S. \$	Total value of collaterals U.S. \$	Exposure net of collaterals U.S. \$	Expected credit loss
Credit exposures related to items in the consolidated statement of financial position: Direct credit facilities and Islamic financing: Retail	41,432,912	1,824,713	48,087	8,814,460	υ.σ. ψ	1,469,833	12,157,093	29,275,819	20,472,102
Corporate and institutions	150,393,764	11,802,183	61,371	37,830,572	1,591,544	2,891,827	54,177,497	96,216,267	82,370,902
Total	191,826,676		109,458	46,645,032	1,591,544	4,361,660	66,334,590	125,492,086	102,843,004

# Concentration of credit risk exposures according to the geographical area, net is as follows:

	Palestine	Arab Countries	<u> </u>   srael	Europe	USA	Others	Total
December 31, 2023	U.S. \$	U.S. \$	U.S. \$	U.S. \$	U.S. \$	U.S. \$	U.S. \$
Balances with Palestine Monetary Authority Balances, deposits and investments at Banks and	594,047,522	-	-	-	-	-	594,047,522
financial institutions	127,109,625	219,462,007	27,004,249	560,352,891	5,484,615	65,794,323	1,005,207,710
Direct credit facilities and Islamic							
financing	3,802,831,763	31,593,440	29,302	2,328,363	1,102,678	1,122,681	3,839,008,227
Financial assets at amortized cost	12,239,392	67,891,723	-	9,950,301	12,940,164	56,332,653	159,354,233
Other financial assets	63,288,756		<u>-</u>		<u> </u>		63,288,756
Total as at December 31, 2023	4,599,517,058	318,947,170	27,033,551	572,631,555	19,527,457	123,249,657	5,660,906,448
Total as at December 31, 2022	4,142,937,374	380,003,215	54,636,368	243,520,482	40,845,219	99,509,233	4,961,451,891

Concentration of credit risk exposures according to IFRS (9) Stages as at December 31, 2023 and 2022 is as follows:

	Stage (1)	Stage (2)	Stage (3)	2023
	U.S. \$	U.S. \$	U.S. \$	U.S. \$
Palestine	3,089,996,991	1,428,520,848	80,999,219	4,599,517,058
Arab countries	293,018,961	25,928,209	-	318,947,170
Israel	27,033,551	-	-	27,033,551
Europe	572,631,555	-	-	572,631,555
USA	19,527,457	-	-	19,527,457
Others	109,788,602	10,996,702	2,464,353	123,249,657
Total	4,111,997,117	1,465,445,759	83,463,572	5,660,906,448
	_	_		_
	Stage (1)	Stage (2)	Stage (3)	2022
	Stage (1) U.S. \$	Stage (2) U.S. \$	Stage (3) U.S. \$	2022 U.S. \$
Palestine				
Palestine Arab countries	U.S. \$	U.S. \$	U.S. \$	U.S. \$
	U.S. \$ 2,868,544,951	U.S. \$ 1,203,324,620	U.S. \$	U.S. \$ 4,142,937,374
Arab countries	U.S. \$ 2,868,544,951 331,760,485	U.S. \$ 1,203,324,620 48,242,730	U.S. \$	U.S. \$ 4,142,937,374 380,003,215
Arab countries Israel	U.S. \$ 2,868,544,951 331,760,485 54,604,996	U.S. \$ 1,203,324,620 48,242,730 31,372	U.S. \$	U.S. \$ 4,142,937,374 380,003,215 54,636,368
Arab countries Israel Europe	U.S. \$ 2,868,544,951 331,760,485 54,604,996 241,786,616	U.S. \$ 1,203,324,620 48,242,730 31,372	U.S. \$	U.S. \$ 4,142,937,374 380,003,215 54,636,368 243,520,482
Arab countries Israel Europe USA	U.S. \$ 2,868,544,951 331,760,485 54,604,996 241,786,616 40,845,219	U.S. \$ 1,203,324,620 48,242,730 31,372 1,733,866	U.S. \$	U.S. \$ 4,142,937,374 380,003,215 54,636,368 243,520,482 40,845,219

Concentration of credit risk exposures according to economic sectors is as follows:

2023	Financial U.S. \$	Industrial U.S. \$	Commercial U.S. \$	Real estate U.S. \$	Palestine National Authority and other Governmental bonds U.S. \$	Others U.S. \$	Total U.S. \$
Balances with Palestine Monetary Authority Balances, deposits and investments at Banks	594,047,522	-	-	-	-	-	594,047,522
and financial institutions Direct credit facilities and	1,005,207,710	-	-	-	-	-	1,005,207,710
Islamic financing Financial assets at	50,674,768	274,954,370	628,824,563	778,918,890	767,816,047	1,337,819,589	3,839,008,227
amortized cost Other	54,213,483 4,904,637	1,500,819 -	- -	2,277,345	82,613,206 -	18,749,380 58,384,119	159,354,233 63,288,756
December 31, 2023	1,709,048,120	276,455,189	628,824,563	781,196,235	850,429,253	1,414,953,088	5,660,906,448
December 31, 2022	1,216,470,434	207,873,179	600,464,581	877,891,415	861,940,301	1,196,811,981	4,961,451,891

Concentration of credit risk exposures according to IFRS (9) Stages as at December 31, 2023 and 2022 is as follows:

	Stage (1)	Stage (2)	Stage (3)	2023
	U.S. \$	U.S. \$	U.S. \$	U.S. \$
Financial sector	1,707,719,352	1,324,613	4,155	1,709,048,120
Industrial	173,035,911	99,059,664	4,359,614	276,455,189
Commercial	436,045,010	168,297,809	24,481,744	628,824,563
Real estate	316,042,702	451,148,701	14,004,832	781,196,235
Palestine National Authority and other				
Governmental bonds	832,594,294	17,834,959	-	850,429,253
Others	646,559,848	727,780,013	40,613,227	1,414,953,088
Total	4,111,997,117	1,465,445,759	83,463,572	5,660,906,448
	Stage (1)	Stage (2)	Stage (3)	2022
	U.S. \$	U.S. \$	U.S. \$	U.S. \$
Financial sector	1,206,432,350	10,038,084	-	1,216,470,434
Industrial	165,393,145	39,551,795	2,928,239	207,873,179
Commercial	447,927,202	119,488,983	33,048,396	600,464,581
Real estate	624,958,705	235,349,245	17,583,465	877,891,415
Palestine National Authority and other				
Governmental bonds	861,940,301	-	-	861,940,301
Others	322,897,546	856,406,732	17,507,703	1,196,811,981
Total	3,629,549,249	1,260,834,839	71,067,803	4,961,451,891

# Macroeconomic Factors, Forward Looking Information and Multiple Scenarios

When estimating the ECLs, the Bank considers three scenarios (base case, best and worst). Each of these is associated with different PDs, EADs and LGDs.

Following are the macroeconomic factors impact on the forward-looking information based on multiple scenarios as at December 31, 2023:

Macro- economic variables	Scenario used	Assigned weight for each scenario	Percentage change in macro- economic variables (%)	Percentage change in macro-economic variables (%)	Percentage change in macro- economic variables (%)	Percentage change in macro- economic variables (%)	Percentage change in macro- economic variables (%)	Percentage change in macro- economic variables (%)
		(%)	2023	2024	2025	2026	2027	2028
<u>GDP</u>	Base case	10	(1.06)	(1.62)	(0.31)	0.40	0.37	0.17
	Best case	-	0.22	(0.35)	0.97	1.67	1.64	1.45
	Worst case	90	(2.90)	(2.90)	(1.58)	(0.88)	(0.91)	(1.11)
<u>Unemployment</u> <u>rates</u>								
	Base case	10	(0.07)	(0.07)	1.62	1.72	1.82	1.82
	Best case	-	0.34	0.34	2.04	2.14	2.24	2.24
	Worst case	90	(0.48)	(0.48)	1.21	1.31	1.41	1.41

During the year, the Bank calculated a 100% weighting for the worst scenario for customers affected by the war on Gaza Strip.

Following are the macroeconomic factors impact on the forward-looking information based on multiple scenarios as at December 31, 2022:

Macro- economic variables	Scenario used	Assigned weight for each scenario	Percentage change in macro-economic variables (%)	Percentage change in macro- economic variables (%)				
		(%)	2022	2023	2024	2025	2026	2027
<u>GDP</u>	Base case	80	1.61	1.16	0.12	(0.18)	(0.13)	(80.0)
	Best case	10	9.96	7.78	6.74	6.44	6.49	6.54
	Worst case	10	(4.27)	(5.46)	(6.5)	(6.8)	(6.75)	(6.7)
<u>Unemployment</u> <u>rates</u>								
	Base case	80	5.69	3.8	2.49	2.17	2.29	1.95
	Best case	10	7.58	4.44	3.13	2.81	2.93	2.59
	Worst case	10	4.27	3.15	1.84	1.52	1.64	1.3

Classification of debt securities based on risk rating:

The table below analyzes the credit exposure of the debt securities using the credit rating as per the global credit rating agencies:

	2023	2022
	Financial assets	Financial assets
	at amortized	at amortized
	cost	cost
Credit rating	U.S. \$	U.S. \$
Private sector:		
From A- to AAA	26,514,056	42,159,362
From B- to BBB+	38,981,594	38,117,934
Unrated	14,205,687	13,000,000
Governments and public sector	84,101,342	153,339,092
Total	163,802,679	246,616,388

### II. Market risk

Market risk arises from changes in interest rates, exchange rates of foreign currencies and stock prices. The Bank's Board of Directors sets the limits for acceptable risks. This is periodically monitored by the Bank's management through risk management.

#### Interest rate risk

Interest rate risk arises from the effects of changes in interest rates on the value of financial instruments. The Bank is exposed to interest rate risk as a result of mismatch or the existence of a gap between assets and liabilities according to their maturities, or re-pricing interest rates in certain periods. The Bank manages those risks by reviewing the interest rate on assets and liabilities through its strategy on risk management.

Interest rates on assets and liabilities are reviewed periodically and the Bank regularly follows up the actual cost of funds and takes appropriate decisions regarding pricing based on the prevailing prices.

The effect of expected decrease in interest rate is expected to be equal and opposite to the effect of the increase shown below:

	20	23	2	022
		Interest		
		income		Interest income
		sensitivity		sensitivity
			(consolidated	
	Increase in income			income
	interest rate	statement)	interest rate	statement)
Currency	(basis points)	U.S. \$	(basis points)	U.S. \$
US Dollar	10	1,269,172	10	835,856
Jordanian Dinar	10	251,452	10	195,681
New Israeli Shekels	10	961,645	10	806,862
Other currencies	10	84,199	10	17,790

# Interest rate re-pricing sensitivity gap

	December 21, 2022	•		Intoros	t rato ro pricipa con	citivity gan		
Reserve	<u>December 31, 2023</u>		More than 1			Sitivity gap		
Search   S		Less than a				More than	Non-interest-	
Assette								
Cash and Islamics with Policy   Polic	A 4 -	U.S. \$	U.S. \$	U.S. \$	U.S. \$	U.S. \$	U.S. \$	U.S. \$
Balances deposits and investments at Banks and investments at Banks and Bank	Cash and balances with							
Financial institutions Financial institutions Financial institutions in Financial institutions in Financial institutions in Financial institutions as I fair value through priefit or loss in Financial institutions as I fair value through priefit or loss in Financial institutions as I fair value through priefit or loss in Financial institutions as I fair value through priefit or loss in Financial institutions as I fair value through priefit or loss in Financial institutions as I fair value through priefit or loss in Financial institutions as I fair value through priefit or loss in Financial investment in associates and a joint vertice of the Financial investment in associates and a joint vertice in Financial investment in associates and a joint vertice in Financial investment in Financial	Authority Balances, deposits and	27,600,000	-	-	-	-	1,760,011,742	1,787,611,742
Through profit or loss   1,793,301   7,993,301   7,9	financial institutions	640,490,869	152,442,479	41,230,595	15,916,582	5,190,123	149,937,062	1,005,207,710
Financial assets at fair value through other comprehensive income the financial assets at amortized with the financial assets at amortized a joint venture whether the financial assets at amortized with the financial assets at amortized with the financial assets at amortized with the financial assets at a section of the financial assets assets at a section of the financial assets at a se	through profit or loss	-	-	-	=	-	7,793,301	7,793,301
Financial assots at amortized cost   14,855,765   90,618,003   159,354,233   118,581,121   118,581	Financial assets at fair value	367,982,337	165,866,133	223,896,714	520,382,944	2,560,880,099	-	3,839,008,227
Investment in associates and a joint venture		-	-	-	-	-	60,898,466	60,898,466
Invisit ment properties Property, plant and equipment and right of use assets Deferred tax assets Deferred	Investment in associates and	8,831,543	24,764,336	20,284,586	14,855,765	90,618,003	-	
assets	Investment properties Property, plant and	-	-	-	-	-		
Projects in progress	assets	-	-	-	-	-		
Total assets		-	-	-	-	-	2,268,294	2,268,294
Total assets   9		<u>-</u>		<u> </u>	- -			
Liabilities   Palestine Monetary Authority   deposits   Rol,431,470   12,150,568   30,506,406   44,372,955   15,583,660   20,377,357   203,422,416   Banks and financial institutions' deposits   110,784,104   6.342,562   2,987,336   6.092,526   2,565,245   75,766,996   204,538,769   Customers' deposits   402,728,248   300,760,996   295,746,740   429,088,823   103,006,436   3,947,229,822   5,478,560,065   23,478,540,065   24,478,661   24,478,61   24,	Tatal assats		242.072.040	205 411 005	FF1 1FF 201	2 / 5 / / 00 225	2 244 027 / 40	7.10/.0/0.740
Banks and financial	<u>Liabilities</u>	9	343,072,940	205,411,095	551,155,291	2,050,066,225	2,244,827,840	7,126,060,748
Customers' deposits	deposits	80,431,470	12,150,568	30,506,406	44,372,955	15,583,660	20,377,357	203,422,416
Cash margins   69,038,827   19,936,313   47,924,299   66,247,656   126,020,134   329,167,229   329,167,229   345,000,000     Loans and borrowings   1,538,462   3,701,168   7,053,672   61,752,299   74,045,601     Istidama loans   29,205   28,748   275,610   1,474,050   21,597,921   2,686,546   2,686,546     Sundry provisions   2,686,546								204,538,769
Loans and borrowings   1,538,462   3,701,168   7,053,672   61,752,299   74,045,601	Cash margins ·			47,924,299	66,247,656	126,020,134	5,747,227,022	329,167,229
Stidama loans		-	1 538 462				-	
Deferred tax liability		29,205					-	
Taxes provisions Lease liabilities Other liabili		· -	· -	· -	-	-		
Lease liabilities	Sundry provisions	-	-	-	-	-		
Other liabilities         -         -         -         -         102,727,448         102,727,448           TOTAL LIABILITIES         663,011,854         340,757,649         388,640,559         561,829,682         360,525,695         4,250,934,927         6,565,700,366           Equity         Paid-in share capital         -         -         -         -         230,677,334         230,677,334         230,677,334         Paid-in share capital         -         -         -         30,000,000         30,000,000         30,000,000         30,000,000         Additional paid-in capital         -         -         -         29,575,688         29,		-	-	-	-	-		
TOTAL LIABILITIES 663,011,854 340,757,649 388,640,559 561,829,682 360,525,695 4,250,934,927 6,565,700,366    Equity		-	_	_	-	_		
Paid-Ín share capital         -         -         -         230,677,334         230,677,334         230,677,334         290,677,334         230,000,000         30,000,000         30,000,000         30,000,000         30,000,000         30,000,000         30,000,000         30,000,000         30,000,000         30,000,000         30,000,000         30,000,000         30,000,000         30,000,000         30,000,000         30,000,000         40,285,414         69,285,418         68,374,676         8,374,676         8,374,676         8,374,676         8,374,676         8,374,676         8,374,676         8,374,676         8,374,676         8,374,676         8,374,676         8,374,676         8,374,676         8,374,676         8,374,676         8,374,676         8,374,676         8,374,676         8,374,6	TOTAL LIABILITIES	663,011,854	340,757,649	388,640,559	561,829,682	360,525,695	4,250,934,927	
Paid-Ín share capital         -         -         -         230,677,334         230,677,334         230,677,334         290,677,334         230,000,000         30,000,000         30,000,000         30,000,000         30,000,000         30,000,000         30,000,000         30,000,000         30,000,000         30,000,000         30,000,000         30,000,000         30,000,000         30,000,000         30,000,000         30,000,000         40,285,414         69,285,418         68,374,676         8,374,676         8,374,676         8,374,676         8,374,676         8,374,676         8,374,676         8,374,676         8,374,676         8,374,676         8,374,676         8,374,676         8,374,676         8,374,676         8,374,676         8,374,676         8,374,676         8,374,676         8,374,6	Equity							
Additional paid-in capital Statutory reserve Voluntarily reserve Voluntarily reserve General Banking risks reserve Pro-cyclicality reserve Statutory reserve	Paid-in share capital	-	-	-	-	-	230,677,334	230,677,334
Statutory reserve         -         -         -         -         69,285,414         69,285,414         VOluntarily reserve         -         -         -         69,285,414         69,285,414         VOluntarily reserve         246,361		-	-	-	-	-		30,000,000 29 575 688
Voluntarilly reserve General Banking risks reserve			-	-		-		
reserve		-	-	-	-	-	246,361	246,361
Fair value reserve Retained earnings	reserve	-	-	-	-	-		
Total equity holders of the Bank		-	-	-	-	-		
Bank         -         -         -         -         -         494,505,998         494,505,998           Non-controlling interests         -         -         -         -         -         -         -         65,854,384         65,854,384           Total equity         -         -         -         -         -         -         -         560,360,382         560,360,382         560,360,382           Total liabilities and equity Interest rate re-pricing sensitivity gap         381,892,895         2,315,299         (103,228,664)         (10,674,391)         2,296,162,530         (2,566,467,669)         -	Retained earnings		<del>-</del>					
Total equity	Bank							
Total liabilities and equity					-			
Interest rate re-pricing sensitivity gap 381,892,895 2,315,299 (103,228,664) (10,674,391) 2,296,162,530 (2,566,467,669) -		- - -	240.757.640	200 440 EEO	F41 020 402	240 525 405		
sensitivity gap 381,892,895 2,315,299 (103,228,664) (10,674,391) 2,296,162,530 (2,566,467,669) -		003,011,854	340,757,649	388,040,339	501,829,082	300,525,695	4,811,295,309	1,120,000,748
	sensitivity gap						(2,566,467,669)	-

December 31, 2022	Interest rate re-pricing sensitivity gap								
	less than a month	More than 1 month to 3 months	More than 3 months to 6 months	More than 6 months to 1 year	More than a year	Non-interest- bearing items	Total		
	U.S. \$	U.S. \$	U.S. \$	U.S. \$	U.S. \$	U.S. \$	U.S. \$		
Total assets	833,991,599	353,554,802	285,844,269	419,917,041	2,283,104,666	2,311,548,480	6,487,960,857		
Total liabilities and equity	1,183,153,563	232,231,011	205,187,908	221,013,439	461,900,090	4,184,474,846	6,487,960,857		
Interest rate re-pricing sensitivity gap	(349,161,964)	121,323,791	80,656,361	198,903,602	1,821,204,576	(1,872,926,366)	-		
Cumulative gap	(349,161,964)	(227,838,173)	(147,181,812)	51,721,790	1,872,926,366	-	-		

### Foreign currency risk

These are the risks of the change in value of financial instruments resulting from the change in foreign exchange rates. The US Dollar is the functional currency of the Bank. The Bank's Board of Directors annually sets the limits of the financial position for each currency, and such position is monitored on daily basis and hedging strategies are used to ensure maintaining the foreign currency position within the set limits.

The Jordanian Dinar (JOD) exchange rate is pegged to US Dollar exchange rate, so foreign currency risk of JOD is not material on the Bank's consolidated financial statements.

The effect of the expected decrease in exchange rates is equal and opposite to the effect of the increase stated below:

	20	23	2022		
	Increase in currency rate	Effect on consolidated income statement	Increase in currency rate	Effect on consolidated income statement	
Currency	(%)	U.S. \$	(%)	U.S. \$	
New Israeli Shekels	10	(881,043)	10	23,957	
Other currencies	10	467,744	10	627,883	

# Following is the foreign currencies position of the Bank:

	JOD	ILS	Others	Total
December 31, 2023	U.S. \$	U.S. \$	U.S. \$	U.S. \$
<u>Assets</u>				
Cash and balances with Palestine				
Monetary Authority	131,710,506	1,342,676,631	11,691,788	1,486,078,925
Balances, deposits and investments at				
Banks and financial institutions	235,823,526	107,552,047	62,305,246	405,680,819
Direct credit facilities and Islamic				
financing	309,072,704	1,825,712,075	87,086,811	2,221,871,590
Financial assets at fair value through				
other comprehensive Income	37,514,029	-	2,619,663	40,133,692
Financial assets at amortized cost	42,121,229	<del>.</del>	8,695,928	50,817,157
Other assets	6,639,481	36,968,690	555,528	44,163,699
Forward deals	5,269,341	56,715,632		61,984,973
Total assets	768,150,816	3,369,625,075	172,954,964	4,310,730,855
Liabilities				
Palestine Monetary Authority deposits		198,329,395	5,911,764	204.241.159
Banks and financial institutions' deposits	2,100,092	71,554,757	3,083,168	76,738,017
Customers' deposits	725,979,645	2,668,048,651	132,179,484	3,526,207,780
Cash margins	19,015,990	206,519,548	5.963.593	231,499,131
Loans and borrowings	17,013,770	200,517,540	10,533,146	10,533,146
Other liabilities	10.245.794	23,377,194	4,009,871	37,632,859
Forward deals	6,011,283	210,605,964	6,596,496	223,213,743
Total liabilities	763,352,804	3,378,435,509	168,277,522	4,310,065,835
Consolidated statement of financial	700,002,004	3,370,433,307	100,211,022	4,010,000,000
position concentration, net	4,798,012	(8,810,434)	4,677,442	665,020
Off-balance sheet potential	4,170,012	(0,010,404)	4,077,442	003,020
commitments	100,214,129	224,394,709	36,120,425	360,729,263
Communicity	100,214,127	224,374,107	30,120,423	300,727,203
<u>December 31, 2022</u>	100		0.11	<b>T</b>
	JOD	ILS	Others	Total
Total assets	857,185,307	2,959,535,347	182,745,967	3,999,466,621
Total liabilities	850,240,689	2,959,295,774	176,467,137	3,986,003,600
Consolidated statement of financial				
position concentration, net	6,944,618	239,573	6,278,830	13,463,021
Off-balance sheet potential				
commitments	17,312,447	209,165,461	35,481,845	261,959,753

# Equity price risk

Equity price risk results from changes in fair value of equity instruments. The effect of the expected decrease in equity instrument prices is equal and opposite to the effect of the increase stated below:

		2023	3	2022		
	Increase in index	Effect on consolidated income statement	Effect On equity	Effect on consolidated income statement	Effect on equity	
Market index	(%)	U.S. \$	U.S. \$	U.S. \$	U.S. \$	
Local markets - Quoted	10	57,756	2,254,618	64,405	2,496,848	
Local markets - Unquoted	10	328,987	897,979	348,485	991,296	
Foreign markets - Quoted Foreign markets -	10	99,152	2,666,115	85,874	2,199,404	
Unquoted	10	293,436	271,135	418,065	265,075	

# III. <u>Liquidity risk</u>

Liquidity risk is the risk that the Bank will be unable to meet its payment obligations when they fall due. To limit this risk, management has arranged diversified funding sources, manages assets with liquidity in mind, and monitors future cash flows and liquidity and maintains sufficient amount of cash and cash equivalents.

The table below summarizes the assets and liabilities on the basis of the remaining contractual maturities as at December 31, 2023 and 2022, respectively:

	Less than a month	More than 1 month to 3 months	More than 3 months to 6 months	More than 6 months up to 1 year	More than 1 year to 3 years	More than 3 years	Without maturity	Total
December 31, 2023	U.S. \$	U.S. \$	U.S. \$	U.S. \$	U.S. \$	U.S. \$	U.S. \$	U.S. \$
Assets Cash and balances with Palestine Monetary Authority	282,378,741	13,770,679					1,491,462,322	1,787,611,742
Balances, deposits and investments at Banks and	282,378,741	13,770,679	•	•	•		1,491,402,322	1,787,011,742
financial institutions	727,465,710	152,442,479	41,230,595	15,916,582	5,190,123	-	62,962,221	1,005,207,710
Financial assets at fair value through profit or loss Direct credit facilities and	-	-	-	-	-	-	7,793,301	7,793,301
Islamic financing Financial assets at fair value	367,982,337	165,866,133	223,896,714	520,382,944	400,354,867	2,160,525,232	-	3,839,008,227
through other comprehensive income	-	-	-	-	-	-	60,898,466	60,898,466
Financial assets at amortized cost Investment in associates	8,831,543	24,764,336	20,284,586	14,855,765	56,931,898	33,686,105	-	159,354,233
and a joint venture	-	-	-	-	-	-	11,858,121	11,858,121
Investment properties Property, plant and equipment and right of	-	-	-	-	-	-	24,776,440	24,776,440
use assets Deferred tax assets			-			-	102,657,226 29,084,742	102,657,226 29,084,742
Projects in progress	_	-	-	-	-	_	2,268,294	2,268,294
Intangible assets	-	-	-	-	-	-	14,735,600	14,735,600
Other assets	48,091,961	7,054,889	7,356,622	3,434,877			14,868,297	80,806,646
Total assets	1,434,750,292	363,898,516	292,768,517	554,590,168	462,476,888	2,194,211,337	1,823,365,030	7,126,060,748
<u>Liabilities</u> Palestine Monetary Authority deposits	100,808,827	12,150,568	30,506,406	44,372,955	15,583,660	-	-	203,422,416
Banks and financial institutions' deposits	186,551,100	6,342,562	2,987,336	6,092,526	2,565,245			204,538,769
Customers' deposits	4,349,958,070	300,760,996	2,967,330	429,088,823	82,712,479	20,293,957	-	5,478,560,065
Cash margins	69,038,827	19,936,313	47,924,299	66,247,656	39,209,755	86,810,379		329,167,229
Subordinated loan		17,750,515	7,500,000	7,500,000	27,500,000	2,500,000	_	45,000,000
Loans and borrowings	_	1,538,462	3,701,168	7,053,672	26,103,572	35,648,727	_	74,045,601
Deferred tax liabilities	-	-					2,686,546	2,686,546
Istidama loans	29,205	28,748	275,610	1,474,050	19,309,646	2,288,275	-	23,405,534
Sundry provisions	-	-	-	-	-	10,447,743	42,644,117	53,091,860
Taxes provisions	-	-	-	8,287,973	-	13,672,251	-	21,960,224
Lease liabilities	910,130	601,058	433,786	1,724,494	11,008,402	6,421,278	5,995,526	27,094,674
Other liabilities	73,051,169	376,476	8,869,067	10,793,277	3,518,623	2,753,777	3,365,059	102,727,448
Total liabilities	4,780,347,328	341,735,183	397,943,412	582,635,426	227,511,382	180,836,387	54,691,248	6,565,700,366
Equity Paid-in share capital		_		_	-		230,677,334	230,677,334
Perpetual bond	-					-	30,000,000	30,000,000
Additional paid-in capital	-	-	-	-	-	-	29,575,688	29,575,688
Statutory reserve	-	-	-	-	-	-	69,285,414	69,285,414
Voluntarily reserve General Banking risks	-	-	-	-	-	-	246,361	246,361
reserve	-	-	-	-	-	-	8,374,676	8,374,676
Pro-cyclicality reserve	-	-	-	-	-	-	40,000,000	40,000,000
Fair value reserve	-	-	-	-	-	-	(106,169)	(106,169)
Retained earnings Total equity holders of the Bank							86,452,694 494,505,998	86,452,694 494,505,998
Non-controlling interests	_			-	-		65,854,384	65,854,384
Total equity							560,360,382	560,360,382
Total liabilities and equity	4,780,347,328	341,735,183	397,943,412	582,635,426	227,511,382	180,836,387	615,051,630	7,126,060,748
Maturity gap	(3,345,597,036)	22,163,333	(105,174,895)	(28,045,258)	234,965,506	2,013,374,950	1,208,313,400	-
Cumulative gap	(3,345,597,036)	(3,323,433,703)	(3,428,608,598)	(3,456,653,856)	(3,221,688,350)	(1,208,313,400)		

	Less than a month	More than 1 month to 3 months	More than 3 months to 6 months	More than 6 months up to 1 year	More than 1 year to 3 years	More than 3 years	Without maturity	Total
December 31, 2022	U.S. \$	U.S. \$	U.S. \$	U.S. \$	U.S. \$	U.S. \$	U.S. \$	U.S. \$
Assets Cash and balances with Palestine Monetary								
Authority Balances, deposits and investments at Banks and	1,659,855,110	16,737,732	-	-	-	-	126,922,613	1,803,515,455
financial institutions Financial assets at fair value	406,955,909	117,921,797	20,975,674	44,932,277	1,511,819	-	-	592,297,476
through profit or loss	-	-	-	-	-	-	9,168,285	9,168,285
Direct credit facilities and Islamic financing Financial assets at fair value	581,662,827	230,718,633	238,548,148	428,879,093	804,073,722	1,288,172,442	-	3,572,054,865
through other comprehensive income Financial assets at amortized	-	-	-	-	-	-	59,526,233	59,526,233
cost Investment in associates and	3,586,067	15,884,678	8,824,823	43,152,852	74,066,631	95,791,421	-	241,306,472
a joint venture	-	•	-	-	-		11,996,852	11,996,852
Investment properties Property, plant and equipment and right of use	-	-	-	-	-		22,930,742	22,930,742
assets	-	-	-	-	-	-	109,275,425	109,275,425
Projects in progress	-	-	-	-	-	-	649,543	649,543
Intangible assets	7 004 450	-	-	-	-	-	14,984,886	14,984,886
Other assets	7,324,453	14,529,771	2,900,461	1,354,253			24,145,685	50,254,623
Total assets	2,659,384,366	395,792,611	271,249,106	518,318,475	879,652,172	1,383,963,863	379,600,264	6,487,960,857
<u>Liabilities</u> Palestine Monetary Authority	2 217 152	0/ 475 7/0	00 211 020		20 000 000			100 103 050
deposits Banks and financial	3,317,152	86,475,760	89,311,038	-	20,000,000	-	-	199,103,950
institutions' deposits	77,565,055	4,738,766	9,519,696	-	1,844,494	-	-	93,668,011
Customers' deposits	3,755,793,717	323,934,204	299,530,666	482,828,355	63,173,547	41,352,866	-	4,966,613,355
Cash margins	-	10,036,307	33,014,959	56,331,218	158,901,714	41,826,289	-	300,110,487
Subordinated loan	-	-	7,500,000	7,500,000	30,000,000	15,000,000	-	60,000,000
Loans and borrowings	-	-	625,000	2,418,235	23,955,433	50,657,663	-	77,656,331
Istidama loans	1,670,448	-	-	-	10,211,281	20,228,885	-	32,110,614
Sundry provisions	-	-	-	9,681,011	-	-	42,674,486	52,355,497
Taxes provisions			-	35,440,008	-	-	-	35,440,008
Lease liabilities	7,866,540	595,729	453,508	2,041,961	12,514,873	6,632,900		30,105,511
Other liabilities	77,496,209	278,468	9,531,457	7,102,152	<del></del>	<del></del>	466,186	94,874,472
Total liabilities	3,923,709,121	426,059,234	449,486,324	603,342,940	320,601,342	175,698,603	43,140,672	5,942,038,236
<u>Equity</u>								
Paid-in share capital	-	-	-	-	-	-	223,958,577	223,958,577
Additional paid-in capital	-	-	-	•	-	-	29,575,688	29,575,688
Statutory reserve	-	-	-	•	-	-	67,974,894	67,974,894
Voluntarily reserve	-	-	-	-	-	-	246,361	246,361
General Banking risks reserve	-	-	-	-	-	-	8,374,676	8,374,676
Pro-cyclicality reserve Fair value reserve	-	-	-		-	-	40,000,000 3,344,655	40,000,000 3,344,655
Retained earnings	•	-	-	•	-	-	107,929,885	107,929,885
Total equity holders of the Bank							481,404,736	481,404,736
Non-controlling interests	-	-	-	-	-	-	64,517,885	64,517,885
Total equity	-				-		545,922,621	545,922,621
Total liabilities and equity	3,923,709,121	426,059,234	449,486,324	603,342,940	320,601,342	175,698,603	589,063,293	6,487,960,857
Maturity gap	(1,264,324,755)	(30,266,623)	(178,237,218)	(85,024,465)	559,050,830	1,208,265,260	(209,463,029)	
Cumulative gap	(1,264,324,755)	(1,294,591,378)	(1,472,828,596)	(1,557,853,061)	(998,802,231)	209,463,029		
gap	(.,20.,027,700)	(.,27.,071,070)	(.,.,2,320,370)	(.,00,,000,001)	(,,0,002,201)	207,700,027		

The following table shows the balances of the Bank's undiscounted consolidated financial liabilities as on December 31, 2023 and 2022 according to the contractual maturity period:

	Less than a month	More than 1 month to 3 months	More than 3 months to 6 months	More than 6 months up to 1 year	More than 1 year to 3 years	More than 3 years	Without maturity	Total
December 31, 2023	U.S. \$	U.S. \$	U.S. \$	U.S. \$	U.S. \$	U.S. \$	U.S. \$	U.S. \$
Liabilities								
Palestine Monetary								
Authority deposits	101,108,268	12,272,074	31,812,758	46,540,152	15,739,497	-	-	207,472,749
Banks and financial	186,788,846	( 250 ( 45	2 001 142	( 100 200	2,568,514			204 700 420
institutions' deposits Customers' deposits	4,364,016,207	6,350,645 301,732,991	2,991,143 296,701,527	6,100,290 430,475,547	82,979,788	20,359,543	-	204,799,438 5,496,265,603
Cash margins	69,729,215	20,135,676	48,403,542	66,910,133	39,601,853	87,678,483	_	332,458,902
Subordinated loan	-	-	8,075,962	8,075,963	29,629,850	2,702,200	-	48,483,975
Loans and borrowings	-	2,167,373	3,795,239	8,361,517	30,448,820	38,518,458	-	83,291,407
Istidama loans	29,351	28,892	276,988	1,481,420	19,406,194	2,299,716	-	23,522,561
Lease liabilities	955,637	631,111	455,475	1,810,719	11,558,822	6,742,342	5,995,526	28,149,632
Sundry provisions	-	-	-	-	-	10,447,743	42,644,117	53,091,860
Taxes provisions				8,287,973		13,672,251		21,960,224
Other liabilities	73,051,169	376,476	8,869,067	10,793,277	3,518,623	2,753,777	3,365,059	102,727,448
Total liabilities	4,795,678,693	343,695,238	401,381,701	588,836,991	235,451,961	185,174,513	52,004,702	6,602,223,799
	Less than a	More than 1 month to 3	More than 3	More than 6	More than 1	More than	Without	
	month	months	months to 6 months	months up to 1 year	year to 3 years	3 years	maturity	Total
December 31, 2022	U.S. \$	U.S. \$	U.S. \$	U.S. \$	U.S. \$	U.S. \$	U.S. \$	U.S. \$
Liabilities	υ.σ. φ	υ.э. φ	U.S. \$	υ.σ. φ	υ.э. φ	U.S. \$	υ.σ. φ	<u> </u>
Palestine Monetary								
Authority deposits	3,317,152	89,173,343	92,097,067	-	20,000,000	-	-	204,587,562
Banks and financial	77,565,055	5,127,345	10,300,311		1 044 404			94,837,205
institutions' deposits	77,565,055	5,127,345	10,300,311	-	1,844,494	=	-	94,837,205
Customers' deposits	3,755,793,717	327,173,546	302,525,972	487,656,639	66,332,225	47,555,796	-	4,987,037,895
Cash margins	-	10,036,307	33,345,110	56,894,529	160,490,731	42,244,552	-	303,011,229
Subordinated loan	-	-	8,075,963	8,075,963	32,303,850	16,180,125	-	64,635,901
Loans and borrowings	-	-	670,313	2,594,244	24,932,052	54,330,344	-	82,526,953
Istidama loans	1,753,970	-	-	-	10,721,845	21,240,329	-	33,716,144
Sundry provisions	-	-	-	9,681,011	-	-	42,674,486	52,355,497
Taxes provisions	-	-	-	35,440,008	-	-	-	35,440,008
Lease liabilities	7,866,540	595,729	453,508	2,041,961	12,514,873	8,452,528	-	31,925,139
Other liabilities	77,496,209	278,468	9,531,457	7,102,152	-	-	466,186	94,874,472
Total liabilities	3,923,792,643	432,384,738	456,999,701	609,486,507	329,140,070	190,003,674	43,140,672	5,984,948,005

# Liquidity Coverage Ratio (LCR)

During 2018, PMA issued instructions No. (4/2018) regarding Liquidity Coverage Ratio (LCR) which is considered one of the quantitative corrective tools issued by Basel Committee. LCR should not be lower than 100% in any case. LCR objective is to promote the short-term resilience of the liquidity risk profile of the Bank by ensuring that they have sufficient High-quality liquid assets to survive a significant stress scenario lasting 30 calendar days, and to keep the Bank services from the day of the stress until the Bank initiates corrective procedures in an efficient way.

The table below shows the calculation of the liquidity coverage ratio for the year ending December 31, 2023:

	Amount before discount rates / average flows	Amount after discount rates / average flows
	U.S. \$	U.S. \$
Total high quality liquid assets *	2,177,104,513	2,097,413,895
Retail deposits including small institutions' deposits:		
A- Stable deposits	1,502,405,271	75,120,264
B- Less stable deposits Deposits and other unguaranteed facilities for companies without retail and small institutions' customers:	3,077,116,491	269,335,042
A- Operational deposits	215,668,955	53,917,239
B- Non-operational deposits	1,558,807,604	583,050,784
Guaranteed financing and deposits	6,353,998,321	981,423,329
Non-cancelled and cancelled credit lines and required liquidity within 30 days	439,472,763	98,840,588
Any other cash outflows	213,353,088	13,659,566
Total cash outflows	7,006,824,172	1,093,923,483
Guaranteed lending	58,181,235	29,090,617
Cash inflow from performing loans	877,939,741	795,704,668
Total cash inflow	936,120,976	824,795,285
Net cash outflow after adjustments		273,480,871
Total high-quality liquid assets after adjustments		2,097,413,895
Net cash outflow after adjustment		273,480,871
Liquidity Coverage Ratio (%)		767%

<sup>\*</sup> Based on the Palestinian Monetary Authority Instructions No. (4/2018), high-quality liquid assets, include cash and balances with the Palestinian Monetary Authority (note 5), investments in stocks and listed bonds after deducting any investments in financial institutions.

The table below shows the calculation of the liquidity coverage ratio for the year ending December 31, 2022:

	Amount before discount rates / average flows	Amount after discount rates / average flows
	U.S. \$	U.S. \$
Total high quality liquid assets	1,999,150,519	1,936,312,730
Retail deposits including small institutions' deposits:		
A- Stable deposits	1,342,642,907	67,132,145
B- Less stable deposits	2,820,564,286	243,819,865
Deposits and other unguaranteed facilities for companies without retail and small institutions' customers:		
A- Operational deposits	191,660,073	47,915,018
B- Non-operational deposits	1,332,413,806	381,572,607
Guaranteed financing and deposits	5,687,281,072	740,439,635
Non-cancelled and cancelled credit lines and		
required liquidity within 30 days	513,205,859	160,993,767
Any other cash outflows	165,198,251	11,082,738
Total cash outflows	6,365,685,182	912,516,140
Guaranteed lending	62,240,405	31,120,203
Cash inflow from performing loans	495,565,564	313,220,627
Total cash inflow	557,805,969	344,340,830
Net cash outflow after adjustments		568,175,310
Total high-quality liquid assets after adjustments		1,936,312,730
Net cash outflow after adjustment		568,175,310
Liquidity Coverage Ratio (%)		341%

# Net Stable Funding Ratio (NSFR)

The PMA's instructions No. (5/2018) have been issued regarding the application of the stable net financing ratio, as the net stable financing ratio aims to enhance the Bank's liquidity risk management by maintaining more stable sources of financing to align the maturities of assets inside and outside the budget and reduce the Bank's dependence on short-term and unstable sources of financing in financing its assets.

The table below shows the calculation of the net stable financing ratio for the year ending on December 31, 2023:

	2023
	U.S. \$
Regulatory capital	623,603,896
Stable retail deposits and small institutions	1,441,948,097
Less stable retail deposits and small institutions	2,588,123,923
Guaranteed and unguaranteed financing (deposits)	627,317,227
Other deposits and financing	23,270,076
Other commitments (not included in the previous categories)	220,687,755
Gross stable financing available	5,524,950,974
Level 1 unrestricted high quality liquid assets	646,577
Level 2 -type (A) unrestricted high quality liquid assets	37,827,917
Level 2 -type (B) unrestricted high quality liquid assets	49,061,216
Loans	2,595,350,546
Debt instruments issued or guaranteed by banks and financial	
institutions	29,714,740
Other unquoted investments (not included in the previous categories)	39,745,002
Other quoted investments (not included in the previous categories)	104,918,463
Non-performing loans	39,923,856
Other assets	531,648,213
Contingent non-cancelled and cancelled credit facilities and liquidity	17,952,514
Other future and potential financing commitments:	10,847,878
Other non-contractual commitments	2,994,602
Off balance sheet exposures not included in the previous categories	7,778
Total stable financing required	3,460,639,302
Net stable financing ratio	160%

The table below shows the calculation of the net stable financing ratio for the year ending on December 31, 2022:

	2022
	U.S. \$
Regulatory capital	595,599,849
Stable retail deposits and small institutions	1,289,461,163
Less stable retail deposits and small institutions	2,374,551,971
Guaranteed and unguaranteed financing (deposits)	584,683,244
Other deposits and financing	-
Other commitments (not included in the previous categories)	206,506,846
Gross stable financing available	5,050,803,073
Level 1 unrestricted high quality liquid assets	1,131,749
Level 2 -type (A) unrestricted high quality liquid assets	40,972,376
Level 2 -type (B) unrestricted high quality liquid assets	46,623,661
Loans	2,216,095,321
Debt instruments issued or guaranteed by Banks and	10.4/0.050
financial institutions	18,460,058
Other unquoted investments (not included in the previous categories)	49,391,559
Other quoted investments (not included in the previous categories)	129,854,066
Non-performing loans	23,917,514
Other assets	477,182,268
Contingent non-cancelled and cancelled credit facilities and liquidity	15,774,565
Other future and potential financing commitments:	10,299,203
Other non-contractual commitments	2,649,375
Off balance sheet exposures not included in the previous categories	9,848
Total stable financing required	3,032,361,563
Net stable financing ratio	%167

## Financial Leverage Ratio

The Palestine Monetary Authority issued Instructions No. (24/2021) regarding the application of the financial leverage ratio, as these instructions aim to reduce the accumulation of financial leverage in Banks in order to reduce any pressures on the financial system and the economy in general, and to enhance capital requirements, and it should be noted that the leverage ratio in all cases should not be less than 4%.

The table below shows the calculation of the financial leverage ratio as at December 31, 2023:

	2023
	U.S. \$
Total Exposure Scale	7,785,302,042
Regulatory amendments related to investments in banks, financial institutions, insurance companies, and commercial entities combined for accounting purposes, but outside the scope of the regulatory assembly	-
Amendments related to derivatives exposures	5,395,104
Amendments related to securities financing operations  Amendments related to items outside the statement of financial	-
position	392,043,660
Other amendments/exposures	18,851,860
Total Leverage Exposure Scale	7,369,011,418
First tranche of capital	522,207,352
Leverage Ratio	7.09%

The table below shows the calculation of the financial leverage ratio as at December 31, 2022:

	2022
	U.S. \$
Total Exposure Scale	7,090,249,172
Regulatory amendments related to investments in banks, financial institutions, insurance companies, and commercial entities	
combined for accounting purposes, but outside the scope of the	
regulatory assembly	-
Amendments related to derivatives exposures	9,810,506
Amendments related to securities financing operations  Amendments related to items outside the statement of financial	-
position	386,273,000
Other amendments/exposures	19,207,644
Total Leverage Exposure Scale	6,674,958,022
First tranche of capital	482,612,045
Leverage Ratio	7.23%

#### 49. Segment information

## Information on the Bank's business segments

For management purposes, the Bank is organized into three major business segments:

Retails: Includes handling individual customers' deposits, and providing consumer type loans, overdrafts, credit cards facilities and other services.

Corporates, institutions and public sector: includes following up on customer deposits, credit facilities and other Banking services for corporate, institutional and public sector clients.

Treasury: includes providing trading and treasury services and managing Bank's funds and investments.

## Following are the Bank's business segments according to operations:

		Corporate, institutions and			
December 31, 2023	Retail	public sector	Treasury	Other	Total
	U.S. \$	U.S. \$	U.S. \$	U.S. \$	U.S. \$
Gross revenues	144,617,747	179,967,382	72,763,643	4,292,144	401,640,916
Provision of expected					
credit losses and other					
impairment losses	(27,530,987)	(75,303,904)	331,068	(33,208,345)	(135,712,168)
Segment results					265,928,748
Unallocated expenses					(247,992,494)
Profit before taxes					17,936,254
Taxes expense					(1,445,740)
Profit for the year					16,490,514
Other information					
Depreciation and amortization					(17,991,164)
Capital expenditures					(12,138,900)
Capital expenditures					(12,130,900)
Gross segment assets	1,201,391,132	2,637,617,095	3,032,723,573	254,328,948	7,126,060,748
Gross segment liabilities	3,851,492,987	1,956,234,307	550,412,320	207,560,752	6,565,700,366
		Corporate, institutions and			
December 31, 2022	Retail	public sector	Treasury	Other	Total
·	U.S. \$	U.S. \$	U.S. \$	U.S. \$	U.S. \$
Gross revenues	120,881,928	178,440,069	54,946,263	4,691,287	358,959,547
Provision of expected					
credit losses	(9,274,498)	(15,900,477)	(3,579,449)	300,000	(28,454,424)
Segment results					330,505,123
Unallocated expenses					(223,167,290)
Profit before taxes					107,337,833
Taxes expense					(40,691,196)
Profit for the year					66,646,637
Other information  Depreciation and  amortization					(17.074.40/\
					(17,871,196)
Capital expenditures					(8,872,172)
Gross segment assets	1,111,337,483	2,460,717,382	2,717,810,773	198,095,219	6,487,960,857
Gross segment liabilities	3,391,122,773	1,875,601,069	462,538,906	212,775,488	5,942,038,236
					_

# Geographical distribution information

The following is the geographical distribution of the Bank's businesses. The Bank mainly carries out its business in Palestine, in addition to foreign operations.

The following is the distribution of the Bank's revenues and asset according to geographical sector:

	Domestic		Forei	gn	Total		
	2023	2022	2023	2022	2023	2022	
	U.S. \$	U.S. \$	U.S. \$	U.S. \$	U.S. \$	U.S. \$	
Gross revenues	357,446,959	344,199,573	44,193,957	14,759,974	401,640,916	358,959,547	
Gross segment assets	6,031,372,985	5,681,427,246	1,094,687,763	806,533,611	7,126,060,748	6,487,960,857	
Capital expenditures	12,138,900	8,872,172			12,138,900	8,872,172	

#### 50. Capital management

The main objective of managing the Bank's capital is to maintain appropriate capital ratios in a way that supports the Bank's activity and maximizes shareholders' equity. The Bank manages the capital structure and makes the necessary adjustments to it in light of changes in economic conditions and the nature of the business. The Bank did not make any amendments to the objectives, policies and procedures related to capital structuring during the current year and the previous year, except that the Bank raised its paid-in share capital by U.S. \$ 6,718,757 and U.S. \$ 6,525,050, respectively, through stock dividends. In addition to issuing a perpetual bond for an amount of U.S. \$ 30 million as part of the additional first tier from the Bank's capital base during the period (note 29).

Bank of Palestine has been classified as a Bank of systemic importance at the local level in accordance with the general framework of Banks of systemic importance approved by the Board of Directors of the PMA.

The capital adequacy ratio for the year 2023 is computed in accordance with the PMA's instructions No. (8/2018).

The following are the capital adequacy rates:

	2023			2022		
			Percentage to risk -			Percentage to risk -
		Percentage	weighted		Percentage	weighted
	Amount	to assets	assets	Amount	to assets	assets
	U.S. \$	%	%	U.S. \$	%	%
Regulatory capital	623,603,896	8.75	15.38	595,599,847	9.18	15.81
Basic capital	522,207,352	7.33	12.88	482,612,045	7.44	12.81

The Bank manages its capital in a way that ensures the continuity of its operations and achieves the highest possible return on shareholders' equity. The capital for the year ended 2023 is computed in accordance with PMA instructions No. (8/2018), as shown in the following table:

	2023	2022
	U.S. \$	U.S. \$
Net common stocks (CET 1)	484,782,312	475,970,041
The first bracket of capital	522,207,352	482,612,045
The second bracket of capital	101,396,544	112,987,802
Capital base	623,603,896	595,599,847
Credit risk	3,485,759,135	3,243,537,444
Market risk	15,586,602	32,329,301
Operational risk	554,516,025	490,393,334
Total risk weighted assets	4,055,861,762	3,766,260,079
Percentage of common stocks (CET 1) to risk		
weighted assets	11.95%	12.64%
Percentage of the first bracket of capital to risk weighted assets	12.88%	12.81%
Percentage of the second bracket of capital to		
risk weighted assets	2.50%	3.00%
Percentage of the first bracket to assets	7.33%	7.44%
Percentage of regulatory capital to assets	8.75%	9.18%
Capital adequacy ratio	15.38%	15.81%

## 51. Commitments and contingent liabilities

The total outstanding commitments and contingent liabilities are as follows:

2023	2022
U.S. \$	U.S. \$
226,608,337	212,390,048
42,431,138	38,797,292
7,810,133	7,784,207
359,050,289	315,491,295
155,551	196,950
636,055,448	574,659,792
(3,377,610)	(552,520)
632,677,838	574,107,272
	U.S. \$ 226,608,337 42,431,138 7,810,133 359,050,289 155,551 636,055,448 (3,377,610)

Outstanding forward deals contracts for the sale and purchase of currencies for existing customers as at December 31, 2023 and 2022 amounted to U.S \$ 5,449,600 and U.S. \$ 9,909,602, respectively. Those contracts are not disclosed as part of commitments and contingent liabilities as the Bank hedges risks of these contracts with other Banks. In addition, the Bank obtains cash margin up to 10% of contract value to cover unforeseen price changes and customers' non-compliance with the signed contracts.

The summary of the movement on the gross carrying amount of indirect credit facilities and Islamic financing is as follows:

_	2023				
	Stage (1)	Stage (2)	Stage (3)	Total	
	U.S. \$	U.S. \$	U.S. \$	U.S. \$	
Balance, beginning of the year	501,911,321	72,748,471	-	574,659,792	
Net change during the year	(32,164,449)	93,560,105		61,395,656	
Balance ending of the year	469,746,872	166,308,576	-	636,055,448	
•	2022				
	Stage (1)	Stage (2)	Stage (3)	Total	
	U.S. \$	U.S. \$	U.S. \$	U.S. \$	
Balance, beginning of the year	446,739,985	102,115,442	-	548,855,427	
Net change during the year	55,171,336	(29,366,971)		25,804,365	
Balance ending of the year	501,911,321	72,748,471		574,659,792	

The movement on expected credit losses provision on indirect credit facilities and Islamic financing is as follows:

	2023			
	Stage (1)	Stage (2)	Stage (3)	Total
	U.S. \$	U.S. \$	U.S. \$	U.S. \$
Balance, beginning of the year	177,133	375,387	-	552,520
Net expected credit losses for				
the year	(4,650)	2,829,740		2,825,090
Balance ending of the year	172,483	3,205,127		3,377,610
	2022			
	Stage (1)	Stage (2)	Stage (3)	Total
	U.S. \$	U.S. \$	U.S. \$	U.S. \$
Balance, beginning of the year	142,407	172,679	-	315,086
Net expected credit losses for				
the year	34,726	202,708		237,434
Balance ending of the year	177,133	375,387		552,520

The related provision is recorded in other liabilities (note 27).

### 52. Lawsuits against the Bank

The number of lawsuits filed against the Bank and its subsidiaries as at December 31, 2023 and 2022 was (200) and (244), respectively and that's within the normal course of business with a total amount of U.S. \$ 65,374,211 and U.S. \$ 67,518,916, respectively. The Bank's management and lawyer believe that no additional provision is required other than what was provided.

During the year 2019, a lawsuit was filed against the Bank on January 1, 2019 by certain individuals in the United States District Court for the Eastern District of New York. By this lawsuit, the plaintiffs brought a single claim against the Bank for secondary liability pursuant to the United States Anti-Terrorism Act. On August 17, 2019 the Bank filed a motion to dismiss the lawsuit based on legal basis. In response to the motion, the plaintiffs filed an amended complaint. The Bank accordingly filed a motion to dismiss the amended complaint on December 24, 2019. Subsequently, on February 4, 2020, the plaintiffs responded on the Bank's motion to dismiss the amended complaint. The Bank filed its reply papers in support of its motion to dismiss on March 10, 2020.

On May 3, 2021, the Court entered an order denying the portion of the Bank's motion to dismiss the lawsuit on jurisdictional grounds, but "without prejudice" to the Bank renewing that motion following a 120-period of jurisdictional discovery. The Court limited the scope of jurisdictional discovery to determine whether the Bank sent or received any transfers through its U.S. correspondent accounts for a small number of alleged Bank customers during the relevant (2001-2003) time-period. The Court's order also specifically reserved decision on the Bank's separate argument that the plaintiffs have failed to state a legally sufficient claim against the Bank. Jurisdictional discovery is now underway. Thereafter, the Bank intends to renew its motion to dismiss on jurisdictional grounds, and to press its pending motion to dismiss on legal-sufficiency grounds, most likely during the year 2024.

Consistent with the commitment of Bank management, the Bank complies fully with Palestinian laws and international best practices. In addition, the Bank fully complies with the Palestinian Anti-Terrorism and Money Laundering Law No. (20) of the year 2015 and the Palestinian requirements to maintain secrecy of customers and Banking transactions. According to the Bank's legal advisor, the lawsuit is at its early stages and any financial effect is not predictable at the date of the consolidated financial statements, as the defenses raised by the motion are strong ones.

#### 53. Development policy

The Bank's development policy includes the following:

- Continue cooperating with the International Financial Institutions to design SME's finance programs.
- Develop finance programs and services for women to meet their Banking needs.
- Focus on risk management to maintain performance and sustainable growth.
- Develop the Bank's computer systems and information technology including the requirements of the international standards reporting.
- Provide training opportunities for the Bank's employees at different levels.
- Continue to develop the Bank's electronic apps.

#### 54. War on Gaza Strip

At the beginning of October 2023, Gaza Strip was exposed to a war, which significantly affected all economic activities in the Strip, in addition to the complete or partial destruction of many entities and properties. The economic activity in the West Bank was also affected due to closures and restrictions on the movement of individuals and goods between the cities of the West Bank and between the West Bank and both Israel and Jordan, preventing tens of thousands of Palestinian workers from reaching their workplaces in Israel.

These events are expected to negatively affect the economic activities in Palestine, potentially leading to a decrease in private sector revenues, workers' earnings, government revenue from taxes and local fees, clearance revenues, and consequently, the ability of customers to meet their obligations on time. The Bank's exposure to the facilities granted to the government, its employees, and green line workers are disclosed in Note (8).

### Managements actions

In response to the war on Gaza Strip, and from the first day, the Bank activated its business continuity and crisis management plans to address the effects of this war on the Bank, which included several measures as follows:

- Identifying possible closure scenarios in the West Bank and Gaza Strip to ensure the continuity of the Bank's functions and defining responsibilities for emergency teams for different scenarios.
- Activating the business continuity committee at the subsidiary company level
- Conduct risk assessments and stress scenarios for the following:
  - 1- Cash and liquidity
  - 2- The credit facilities portfolio and the provision for expected credit losses
  - 3- Non-financial assets
  - 4- Long term risks

In general, the Bank's management anticipates that this event will impact some of the Bank's operational activities, revenues, and investments, especially those derived from Gaza strip.

#### The Bank's exposures in Gaza Strip

As of December 31, 2023, the net book value of the Bank's assets in Gaza amounted to U.S. \$ 712 million net of impairment provisions amounted to U.S. \$ 178 million. These provisions were calculated by management according to its best estimate and based on available information in light of the state of uncertainty that is beyond management's control due to the continuation of the war on Gaza Strip.

The following are the details of the bank's exposure and related impairment provisions in Gaza:

	Nearest U.S. \$ million		
	Exposure	Impairment provision / losses	Net book value
Sector			
Cash in vaults (A)	229	31	198
Direct facilities (B)	649	144	505
Non-financial assets (C)	12_	3	9
	890	178	712

#### A- Cash in vaults:

The total cash in the vaults at branches of Bank of Palestine and Arab Islamic Bank (a subsidiary) in Gaza Strip amounted to approximately U.S. \$ 229 million as of December 31, 2023. The actual cash losses incurred due to the war amounted to approximately U.S. \$ 31 million. The Bank's management was unable to conduct a physical count of this cash at some branches in Gaza Strip due to the continuation of the war. The bank's management is closely and continuously following up on developments on the ground to try to identify any damage to cash in Gaza Strip as soon as it is able to do so. Subsequent to the date of the consolidated financial statements, some branches of the Bank in Gaza were subject to damages and attacks. The Bank's management was unable to quantify the value of these damages due to the ongoing war.

#### B- Credit facilities:

The Bank conducted a study of the sectors affected by the war, the net credit facilities in Gaza Strip amounted to U.S. \$ 505 million net of provisions in an amount of U.S \$ 144 million. The net credit exposure granted to individuals employed by the Palestinian Authority in Gaza Strip constitutes 64% of the net credit exposure in Gaza Strip, while most of the remaining credit exposure is related to the Bank's employees and to individuals employed by international institutions or large private sector companies that have strong financial solvency, and it is expected that these parties will fulfill their obligations.

The Bank evaluated its borrowers for other indications of inability to pay, considering the underlying cause of any financial difficulty, and whether it is likely to be temporary as a consequence of the war or as a long-term financial difficulty. The Bank also updated the macroeconomic factors in addition to changing the weighted probabilities of the macroeconomic scenarios by assigning higher weight for the worst-case scenario. These changes negatively affected the calculation of the allowance for expected credit losses. The bank also classified the portfolio of credit facilities in Gaza Strip, Palestinian labor in Israel, and sectors most affected by the war, such as the tourism sector, within stage 2 and 3 for the purpose of calculating expected credit losses, ECL taking into account the requirements of the Palestine Monetary Authority in particular, in addition to taking additional measures, more conservative scenarios, and individual assessments for many accounts.

### C- Non-financial assets:

The net book value of non-financial assets in Gaza amounted to approximately U.S. \$ 12 million as at December 31, 2023, representing some properties, equipment, and assets seized by the Bank and investment properties. As a result of this war, the Bank and its subsidiaries recorded provisions for possible impairment in the value of these assets amounting to U.S. \$ 3 million, noting that these assets are covered by valid insurance policies. The recoverable value of non-financial assets cannot be measured at present time due to ongoing war.

## Cash Liquidity

Management has reviewed current and expected liquidity ratios, continuity plans and stress tests in accordance with changing circumstances. The Bank regularly monitors the liquidity status to ensure that there are sufficient levels of liquidity to meet its expected needs and continue its operations .

The liquidity coverage ratio (LCR) is (742%) and the net stable financing ratio (NSFR) is (159%), which is higher than the percentages specified by the Palestine Monetary Authority of 100%, as shown in Note (48).

#### Operational risks

Since the beginning of the events on October 7, 2023, the Bank branches in the northern areas of Gaza Strip have remained closed. However, branches in the central and southern areas have opened their doors to the public during temporary ceasefires. The management is making efforts to continue feeding and operating ATMs in areas where field conditions allow, enabling customers to conduct their cash banking transactions, whether they are Bank customers or customers of other Banks, through the Palestinian National Switch under the supervision of the Palestine Monetary Authority.

As for the West Bank, business operations are managed through the main headquarters of the General Administration in Ramallah, with customer service provided in all areas. The Bank believes it has sufficient financial resources to continue its operations efficiently by taking necessary measures to adapt to emerging changes and ensure the Bank's ability to maintain continuity through the implementation of continuity plans.

As a result, the ongoing effects of this continuous war remain unclear on some sectors of the Bank's operations and cannot be accurately predicted at the current time. The management continues to monitor this event and study its potential impacts. The management believes that there are no substantial doubts about the ability of the Bank or its subsidiaries to continue their operations, and that the measures taken will ensure the preservation of the Bank's financial strength and solvency.

### 55. Concentration of risk in geographical area

The Bank and its subsidiaries carry out most of their activities in Palestine. The political and economic destabilization in the area increases the risk of carrying out business and could adversely affect performance.

## 56. Comparative figures

Some of the balances of the consolidated financial statements as at December 31, 2022 have been reclassified to match the presentation of the balances of the consolidated financial statements as at December 31, 2023. These reclassifications do not affect the profits of previous years or equity.